

Library

Line Items		Last Year	Dept. Request	Manager Request
Public Library	Total	919,407	933,953	929,407

Estimated Detail of All Accounts

Actual expenses may vary according to changing circumstances

Public Library	FY10	FY11	FY12	Change Dept. (FY12-FY11) Request		Dept. Request		lanager lequest	
Revenues									
City of Auburn	\$ 919,407	\$ 919,407	\$ 933,953	\$	14,546	\$	933,953	\$	933,953
Donations	\$ 59,295	\$ 49,200	\$ 63,900	\$	14,700				1
Endowment Income	\$ 55,212	\$ 43,059	\$ 43,059	\$	-				
Investment Earnings	\$ 14,614	\$ 17,870	\$ 18,100	\$	230				
Other	\$ 81,974	\$ 79,790	\$ 82,289	\$	2,499				
	\$ 1,130,502	\$ 1,109,326	\$ 1,141,301	\$	31,975				
Expenses									
Automation Expense	\$ 5,800	\$ 7,000	\$ 7,000	\$	-				
Commodities	\$ 31,310	\$ 26,950	\$ 28,700	\$	1,750				
Financial	\$ 16,764	\$ 19,400	\$ 22,400	\$	3,000				
Insurance	\$ 12,326	\$ 10,022	\$ 10,324	\$	302				
Library Materials	\$ 77,411	\$ 90,099	\$ 92,622	\$	2,523				
Maintenance	\$ 71,404	\$ 78,468	\$ 84,460	\$	5,992				
Miscellaneous	\$ -	\$ 500	\$ 850	\$	350				
Personnel	\$ 831,685	\$ 799,474	\$ 814,020	\$	14,546				
Personnel Development	\$ 1,200	\$ 2,400	\$ 2,000	\$	(400)				
Programs	\$ 7,807	\$ 10,813	\$ 11,525	\$	712				
Utilities	\$ 74,795	\$ 64,200	\$ 67,400	\$	3,200				
	\$ 1,130,502	\$ 1,109,326	\$ 1,141,301	\$	31,975		\mathbf{V}		\mathbf{V}
						\$	933,953	\$	929,407

Line Item Narrative

Library: See Above.





Assessing

Line Items		Last Year	Dept. Request	Manager Request
Regular Salaries	Total	145,561	162,961	162,961
Longevity Bonus	Total	-	-	-

Estimated Detail of Regular Salaries

Actual expenses may vary according to changing circumstances

Regular Salaries	Dept. Request		lanager lequest
Lead Assessor	\$ 70,000	\$	70,000
Appraiser	\$ 43,000	\$	43,000
Appraiser	\$ 49,961	\$	49,961
	\$ 162,961	\$	162,961

Estimated Detail of Longevity Bonus

Actual expenses may vary according to changing circumstances

Longevity Bonus	Dept. Request		nager quest
Employee Longevity	\$	-	\$ -
	\$	-	\$ -

Line Item Narrative

Regular Wages: The successful operation of the Assessing Deptartment requires skilled employees in the assessing field. Regular salaries reflects the combination of administrative duties and technical duties.

Longevity Bonus: This account includes the costs of bonuses paid to employees for years of service to the City of Auburn. The longevity bonus is paid to non-union members at their 7 (\$300), 15 (\$400), and 25 (\$500) year anniversaries.





Assessing

Line Items		Last Year	Dept. Request	Manager Request
PS - General	Total	46,300	17,000	17,000
PS - Recording Fee	Total	1,700	500	500

Estimated Detail of PS - General

PS - General	Total Parcels	Annual Review	Cost	Dept. Request		anager equest
Contractacted Services						
Parcel Count						
Commercial	837	209				
Industrial	145	36				
Personal Property	1,021	1,021				
Residential	7,086	1,772	\$25	\$	16,000	\$ 16,000
Utilities CMP, FPL	128	-				
	9,217	3,039				
Building Inspections	600					
	9,817					
Mileage	,			\$	1,000	\$ 1,000
				\$	17,000	\$ 17,000

Estimated Detail of PS - Recording Fee

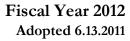
Actual expenses may vary according to changing circumstances

PS - Recording Fee	Dept. Request		ager uest
Cost for Recording Deeds	\$	-	\$ -
Number of Deeds	\$	500	\$ 500
	\$	500	\$ 500

Line Item Narrative

Purchased Services - General: This account will be used for privatizing assessing inspections. Also, the cost of office supplies is charged to this account.

Recording Fee: This account includes the cost of electronic deed transfers from the Androscoggin Registry of Deeds, which provides the City with the legal information necessary for accurate property tax billing, maintenance of property records and tax maps. The information is also used for updating the parcel-mapping layer of the GIS System and serves as vital information for other departments and the professional sector as well.





Assessing

Line Items			Dept. Request	Manager Request
Reports, Printing, & Binding	Total	300	300	300
Office Supplies	Total	700	700	700
MV Sup-Gas & Oil	Total	400	400	400

Estimated Detail of Reports, Printing, & Binding

Actual expenses may vary according to changing circumstances

Reports, Printing, & Binding	Dept. Request		nager quest
Commitment Book	\$	300	\$ 300
	\$	300	\$ 300

Estimated Detail of Office Supplies

Actual expenses may vary according to changing circumstances

Office Supplies	Dept. Request	Manager Request
See Below	\$ 700	\$ 700
	\$ 700	\$ 700

Estimated Detail of MV Sup-Gas & Oil

Actual expenses may vary according to changing circumstances

MV Sup-Gas & Oil	Dep Reque		nager quest
See Below	\$	400	\$ 400
	\$	400	\$ 400
Line Item Narrative			

Reports, Printing & Binding: This account includes the cost of binding the Valuations Book, "True and Perfect List." The Valuation book is the sole official record of the assessments of any given year and contains the following information: Principle property owners, valuation, location, etc. List of taxable and exempt property, both personal and real, Tax Rate calculation sheet, Municipal Valuation Return, Special Land Classification, Collector's Warrant and Certification of Commitment, Assessor's Certification, Municipal Appropriations, State-Municipal Revenue Sharing Aid, Abatements and Supplemental Assessments (Warrants & Certificates), TIF allocations, Top Tax Payers, Special Land Classifications, Base Valuation Mix.

Office Supplies: Account includes the cost of general office supplies, including paper, writing utensils, staples, file folders, and report folders for hearings with the Board of Assessment Review.

Motor Vehicle Gas & Oil: This account includes the cost of gas and oil for one vehicle.



Assessing

Line Items		Last Year	Dept. Request	Manager Request
Comm - Telephone	Total	912	1,380	1,380
Advertising	Total	-	485	485
Repairs - Vehicles	Total	300	300	300

Estimated Detail of Comm - Telephone

Actual expenses may vary according to changing circumstances

Comm - Telephone	Cost / Month	Dept. equest	anager equest
2 Air Cards	\$ 100	\$ 1,200	\$ 1,200
Shared Celluar Phone	\$ 12	\$ 180	\$ 180
		\$ 1,380	\$ 1,380

Estimated Detail of 2 Air Cards

Actual expenses may vary according to changing circumstances

Advertising	Dept. Reques		Manager Request		
Newspaper Advertising	\$ 4	85 \$	\$ 485		
	\$ 4	85 \$	\$ 485		

Estimated Detail of Repairs - Vehicles

Actual expenses may vary according to changing circumstances

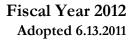
Repairs - Vehicles	ept. Juest	nager quest
2005 Hyundai Elantra	\$ 300	\$ 300
	\$ 300	\$ 300

Line Item Narrative

Telephone: This account includes the cost of a cell phone to be shared by staff while operating in the field. It allows the appraiser to communicate with both the office and property owners. In emergency situations, the phone has been known to be very helpful. The air cards will be used to provide internet access to the field computers so that we can directly load our property inspection information into the Patriot CAMA system.

Advertising: The Department equally shares in the cost of a notification published in the Sun Journal each year, with the Lewiston Assessing Department. This notification informs property owners of the various tax relief programs for both real estate and personal property. It also services as a 706 notification to property owners as well. Public Notices are also posted in the local paper for abatement hearings and the Board of Assessment Review meetings.

Repairs - Vehicles: This account includes the costs of repairs to the Department's vehicle. The Assessing Department uses a 2005 Hyundai Elantra.



Assessing

Line Items		Last Year	Dept. Request	Manager Request
Training & Tuition	Total	2,100	3,300	2,600
Travel-Mileage	Total	600	600	600

Estimated Detail of Training & Tuition

Actual expenses may vary according to changing circumstances

Training & Tuition	Note: This account covers Code Enforcement Training.		Dept. equest		mager equest
Appraisal Institute Code Enforcement		\$ \$	- 500	\$ \$	- 500
	cation per M.R.S.A Title 36 Section 311	\$	2,800	\$	2,100
		\$	3,300	\$	2,600

Estimated Detail of Travel-Mileage

Actual expenses may vary according	to changing circumstances
------------------------------------	---------------------------

Travel-Mileage	Dej Requ		Manager Request		
Mileage	\$	600	\$	600	
	\$	600	\$	600	
Line Item Narrative					

Training: This account funds certification for Maine Assessors, C.M.A. Certification is required by Maine State Statutes, (Title 36 Section 311). The Department has staff members who are certified by the Maine Revenue Service Property Tax Division who each must complete 16 hours of continuing education per year to maintain certified assessor status. The assessor is also a State of Maine Certified General Appraiser and a Senior Residential Appraiser of the Appraisal Institute. These appraisal certification levels require an additional 20 hours of continuing education. One staff member is a code enforcement officer and local plumbing inspector.

Travel & Mileage: This account reimburses staff for mileage when it is necessary to use their personal vehicles for City business.





Fiscal Year 2012 Adopted 6.13.2011

Assessing

Line Items		Last Year	Dept. Request	Manager Request
Dues & Subscriptions	Total	1,240	1,680	1,680

Estimated Detail of Dues & Subscriptions

Actual expenses may vary according to changing circumstances

Dues & Subscriptions)ept. quest	anager equest
IAAO (International Association of Assessing Officers) National	\$ 175	\$ 175
IAAO State Chapter	\$ 90	\$ 90
MAAO (Maine Association of Assessing Officers)	\$ 30	\$ 30
State Appraisal License/Appraisal Institute	\$ 1,385	\$ 1,385
	\$ 1,680	\$ 1,680

Line Item Narrative

Dues & Memberships: This account includes the costs of memberships in professional organizations. Membership in professional organizations provides the opportunity to enroll in educational courses at a discounted rate, associate with other professionals, share information and gain member assistance from those organizations. One person has the IAAO National membership, 3 people have the State Chapter of the IAAO membership, one person has the State License, and two people are members of the Appraisal Institute.



City Clerk

Line Items		Last Year	Dept. Request	Manager Request
Regular Salaries	Total	105,022	110,786	110,786
Temporary Assistance	Total	2,000	4,000	3,000

Estimated Detail of Regular Salaries

Actual expenses may vary according to changing circumstances

Regular Salaries	Pay	Hours/ Week	Dept. Request		lanager equest
City Clerk	Salary	37.5	\$	65,000	\$ 65,000
Deputy City Clerk	Salary	37.5	\$	32,136	\$ 32,136
Part-time Clerk/Voter Reg/Info Assistant	\$ 10.50	25	\$	13,650	\$ 13,650
			\$	110,786	\$ 110,786

Estimated Detail of Temporary Assistance

Actual expenses may vary according to changing circumstances

Temporary Assistance	Dept. Request		anager equest
Temporary Assistance Prior to Election Day	\$	4,000	\$ 3,000
	\$	4,000	\$ 3,000

Line Item Narrative

Regular Salaries: Additional hours for a Switchboard/Information Assistant have been added, especially in preparation for elections.

Temporary Assistance: These funds are for temporary staff prior to the elections in November 2011 and June 2012 (Presidential Primary). The increase in this account allows the Information Assistant and an Assistant Clerk/Voter Registrar to work full time for three and a half weeks prior to both the November 2011 and June 2012 elections. Staff from other departments will also be used for assistance.





City Clerk

Line Items		Last Year	Dept. Request	Manager Request
Office Supplies	Total	4,100	1,000	1,000
Other Sup - Voter	Total	750	1,000	1,000
Repairs - Equipment	Total	150	500	500

Estimated Detail of Office Supplies

Actual expenses may vary according to changing circumstances

Office Supplies	Dept. Request		anager equest
Accuvote Supplies	\$ 700	\$	700
General office supplies	\$ 300	\$	300
	\$ 1,000	\$	1,000

Estimated Detail of Other Sup - Voter

Actual expenses may vary according to changing circumstances

Other Sup - Voter	Dept. Request		inager equest
Voter Registration Cards	\$	300	\$ 300
Voter Certificates	\$	100	\$ 100
Confirmation Cards	\$	150	\$ 150
Dymo Labels	\$	200	\$ 200
General Office Supplies	\$	250	\$ 250
	\$	1,000	\$ 1,000

Estimated Detail of Repairs - Equipment

Actual expenses may vary according to changing circumstances

Repairs - Equipment	Dept. Request		nager quest
Office Equipment Repairs	\$	500	\$ 500
	\$	500	\$ 500

Line Item Narrative

Office Supplies: This accounts include the cost of supplies for Voter Registration, such as Voter Registration Cards, Confirmation Cards, and Dymo Labels. We are required to review and possible re-draw the ward boundaries based on the information collected in the 2010 decennial census. These are required programs and projects through both state and federal election laws.

Other Supplies - Voter: See Above.

Repairs - Equipment: This grouping of accounts also includes funding for unexpected equipment repairs.



City Clerk

Line Items		Last Year	Dept. Request	Manager Request	
Training & Tuition	Total	500	1,500	500	
Advertising	Total	600	1,200	1,200	
Professional Services	Total	-	2,500	2,500	
Travel-Mileage	Total	200	500	500	

Estimated Detail of Training & Tuition

Actual expenses may vary according to changing circumstances

Training & Tuition	Dept. Request		nager quest
Employee Training	\$	1,500	\$ 500
	\$	1,500	\$ 500

Estimated Detail of Advertising

Actual expenses may vary according to changing circumstances

Advertising	Note: There is a \$400 revenue associated with this line item resulting from liquor	Dept. Request		Manager Request	
Public Notice requirements	licenses application fees.	\$	1,200	\$	1,200
		\$	1.200	\$	1.200

Estimated Detail of Professional Services

Actual expenses may vary according to changing circumstances

Professional Services	Dept. Request		anager equest
Codification	\$ 2,500	\$	2,500
	\$ 2,500	\$	2,500

Estimated Detail of Travel-Mileage

Actual expenses may vary according to changing circumstances

Travel-Mileage	Dept. Request		nager quest
Employee Mileage Reimbursement	\$	500	\$ 500
	\$	500	\$ 500

Line Item Narrative

Training & Tuition: The increase is due to the certification process for staff offered through the Maine Town and City Clerk Association (MTCCA) and the New England City and Town Clerks Association, which includes areas of Vital Statistics, Election Laws, and business licensing.

Advertising: This account includes the cost of publishing public notices as required by State Statute, City Ordinance and/or City Charter.

Professional Services: This account is for the hosting of the code on web and updates to the codification.



City Clerk

Line Items		Last Year	Dept. Request	Manager Request
Dues & Subscriptions	Total	230	455	455
Wardens & Ward Clerks	Total	2,000	10,850	8,609

Estimated Detail of Dues & Subscriptions

Actual expenses may vary according to changing circumstances

Dues & Subscriptions			Dept. Request		anager equest
Lewiston Sun-Journal		\$	195	\$	195
Maine Town and City Clerk's Association	(all three staff members)	\$	60	\$	60
New England Clerk's Association	(Clerk only)	\$	25	\$	25
International Institute of Municipal Clerk's	(Clerk only)	\$	175	\$	175
		\$	455	\$	455

Estimated Detail of Wardens & Ward Clerks

Actual expenses may vary according to changing circumstances

Wardens & Ward Clerks	Hourly		Dept. Request		Manager Request
Nov 1, 2011 State Referendum/Municipal Election					
Ballot Clerks	\$	7.75	\$	3,100	1
Instructional Training (5 wardens @75 ea)			\$	375	
Sub-Registrars - Voter Registration	\$	7.75	\$	500	
Wardens and Ward Clerks - 5 polling places	\$	8.00	\$	1,320	
May 2012 Municipal School Budget Referendum					
Ballot Clerks	\$	7.75	\$	235	
Warden and Ward Clerk - 1 polling place	\$	8.00	\$	250	
June 2012 State Primary and Referendum					
Ballot Clerks	\$	7.75	\$	3,100	
Instructional Training for workers			\$	150	
Sub-Registrars - Voter Registration	\$	7.75	\$	500	\downarrow
Wardens and Ward Clerks - 5 polling places	\$	8.00	\$	1,320	Ť
			\$	10,850	\$ 8,609

Line Item Narrative

Dues & Subscriptions: See Above.

Wardens & Warden Clerks: This line item funds the cost of election clerks on election day.





City Clerk

Line Items		Last Year	Dept. Request	Manager Request
Voting Machines	Total	2,260	6,950	6,950

Estimated Detail of Voting Machines

Actual expenses may vary according to changing circumstances

Voting Machines	Machines		Fees		Fees		Fees		Fees		Fees		Dept. equest	anager equest
Batteries for Accuvote Machines	6	\$	50.00	\$	300	\$ 300								
Maintenance Agreement for Accuvote Machines	6	\$	175.00	\$	1,050	\$ 1,050								
Printing of Municipal Ballots	13,000	\$	0.23	\$	3,000	\$ 3,000								
Software Programming for Nov. '11 & June '12 Election				\$	2,600	\$ 2,600								
				\$	6,950	\$ 6,950								

Line Item Narrative

Voting Machines: FY 2012 Elections - November 2011 Municipal Candidate and State Referendum, May 2012 School Budget Validation and June 2012 Presidential Primary and possible state referendum.

The May School Budget election ballots will be created and copied by the Clerk's Office or School Department and they will be hand counted.



City Manager

		Last	Dept.	Manager
Line Items		Year	Request	Request
Regular Salaries	Total	358,596	345.765	263,691
PS - General	Total	500	500	500
Office Supplies	Total	800	800	800

Estimated Detail of Regular Salaries

Actual expenses may	vary according to	changing circumstances
---------------------	-------------------	------------------------

Regular Salaries		Dept. Request	lanager lequest
City Manager		\$ 111,241	\$ 109,167
Assistant City Manager		\$ 80,000	\$ -
Community Business Specialist		\$ 36,000	\$ 36,000
Director of Economic Development		\$ 77,724	\$ 77,724
Executive Assistant		\$ 40,800	\$ 40,800
Receptionist		\$ -	\$ -
		\$ 345,765	\$ 263,691
Note: The wages of the Director of	TIF Offset	100%	\$ 77,724
Economic Development and the	TIF Offset	100%	\$ 36,000
Community Business Specialist are paid for 100% by TIF Revenues.	Net Cost		\$ 149,967

Estimated Detail of PS - General

Actual expenses may vary according to changing circumstances

PS - General	Dept. Request		nager quest
Purchased Services	\$ 500	\$	500
	\$ 500	\$	500

Estimated Detail of Office Supplies

Actual expenses may vary according to changing circumstances

Office Supplies	Dept. Request		nager quest
General Office Supplies	\$ 800	\$	800
	\$ 800	\$	800

Line Item Narrative

Regular Wages: This line item has increased due to the hiring of the new Executive Secretary.

Purchased Services- General: This is a miscellaneous line item including printing, business lunchs, training, etc.

Office Supplies: This account is used for general office supplies, signs, etc.



City Manager

Line Items		Last Year	Dept. Request	Manager Request
Comm - Telephone	Total	2,526	2,526	1,518
Special Events	Total	3,000	3,000	3,000

Estimated Detail of Comm - Telephone

Actual expenses may vary according to changing circumstances

Comm - Telephone		Cos	t / Month		Dept. equest	nager quest
City Manager	Note: The Ec. Development Director's	\$	76.00	\$	912	\$ 912
Assistant City Manager	Phone is paid for with TIF Revenues.	\$	84.00	\$	1,008	\$ -
Replacement Phone	I I I I I I I I I I I I I I I I I I I			\$	150	\$ 150
Economic Development Dire	ector	\$	38.00	\$	456	\$ 456
				\$	2,526	\$ 1,518
TIF Offset		1	100%	\$ 456		
	Net Cost					\$ 1,062

Estimated Detail of Special Events

Actual expenses may vary according to changing circumstances

Special Events	Dept. Request		anager equest
Santa's Arrival	\$ 3,000	\$	3,000
Summer Music Festivals			
Winter Celebration/Christmas Decorating	\mathbf{V}		\mathbf{V}
	\$ 3,000	\$	3,000

Line Item Narrative

Communications: Cell phone usage and one replacement phone, if necessary.

Special Events: This account funds for special events and supplies, such as Christmas tree lighting, etc.



City Manager

		Last	Dept.	Manager
Line Items		Year	Request	Request
Training & Tuition	Total	3,074	5,874	2,774
Travel-Mileage	Total	7,100	6,700	6,600
Travel-Seminar Costs	Total	-	-	-

Estimated Detail of Training & Tuition

Actual expenses may vary according to changing circumstances

			Dept.		Ma	nager
Training & Tuition	Note: Those items underlined	are	Re	equest	Re	equest
ABA Monthly Meetings	funded with TIF Revenues.		\$	200	\$	200
Chamber Awards Dinner			\$	100	\$	100
Chamber Breakfast			\$	384	\$	384
EDCM Quarterly Meetings			\$	240	\$	240
ICMA Conference			\$	1,200	\$	-
LAEGC Awards Dinner - Staff Tal	ole & Awards Winners Table		\$	1,000	\$	400
LAEGC B to B Trade Show			\$	500	\$	500
MEREDA Trade Show & Seminar	5		\$	650	\$	650
MMA Convention			\$	200	\$	100
MTCMA Conference			\$	400	\$	200
Various Events for City Manager &	: Assistant City Manager		\$	1,000	\$	-
			\$	5,874	\$	2,774
		TIF Offset	1	00%	\$	2,474
		Net Cost			\$	300

Estimated Detail of Travel-Mileage

Actual expenses may vary according to changing circumstances

Travel-Mileage	Dept. Request		inager equest
City Manager Vehicle Stipend per contract	\$	6,600	\$ 6,600
Miscellaneous Department Mileage	\$	100	\$ -
	\$	6,700	\$ 6,600

Line Item Narrative

Training & Tuition: This account funds the training needs for the City Manager's office.

Travel & Mileage: The City Manager's Employment Contract calls for a vehicle stipend of \$550 per month.

Travel, Seminar Costs: This line item was combined with the Training and Tuition.



City Manager

Line Items		Last Year	1	
Dues & Subscriptions	Total	2,335	2,735	2,035

Estimated Detail of Dues & Subscriptions

Actual expenses may vary according to changing circumstances

Dues & Subscriptions			Membership	Dept. Request		anager equest
American Planners Association	on (APA)		0	\$	240	\$ -
Auburn Business Association	(ABA)		1	\$	120	\$ 120
Economic Development Cou	ncil of Maine (EDCM)		1	\$	100	\$ 100
ICMA Dues			2	\$	1,440	\$ 1,440
<u>Maine Biz</u>			1	\$	100	\$ 100
<u>Maine Real Estate & Develop</u>	ment Association (MEREDA)		1	\$	275	\$ 275
MTCMA Dues			0	\$	300	\$ -
Sun Journal Subcription	Note: Those items		0	\$	160	\$ -
	underlined are funded			\$	2,735	\$ 2,035
	with TIF Revenues.	TIF Offset		1	00%	\$ 595
		Net Cost				\$ 1,440

Line Item Narrative

Dues & Subscriptions: This account funds the dues for the City Manager, and Assistant City Manager. It also funds activitities for the Economic Development Director and the Business Relations Specialist.



Community Programs

Line Items		Last Year	Dept. Request	Manager Request
Veterans Observances	Total	1,100	1,100	1,100
Liberty Festival	Total	8,750	10,000	8,750
Knight House	Total	-	-	-

Estimated Detail of Veterans Observances

Actual expenses may vary according to changing circumstances

Veterans Observances	Dept. Request		anager equest
American Flags	\$ 1,100	\$	1,100
	\$ 1,100	\$	1,100

Estimated Detail of Liberty Festival

Actual expenses may vary according to changing circumstances

Liberty Festival	Fireworks		Fireworks		Fireworks Auburn's Share		Lewiston's Share		Dept. Request		Manager Request	
Fireworks	\$	20,000	\$	10,000	\$	10,000	\$	10,000	\$	8,750		
							\$	10,000	\$	8,750		

Estimated Detail of Knight House

Actual expenses may vary according to changing circumstances

Knight House	Dept. Request	Man Req	0
See Below.	\$ -	\$	-
	\$ -	\$	-
Line Item Narrative			

Veterans Observances: State Statute Title 30-A, §2901 reads, "Each municipality, as directed by its municipal officers, shall annually decorate on May 30th the graves of veterans of the Armed Forces of the United States of America with an American Flag and appropriate floral decorations." Veterans' groups place the flags for the City.

Liberty Festival: The Cities of Auburn and Lewiston share in the expense of fireworks. The City Manager is keeping the funding request level with last year.

Knight House circa 1796: This is an historic building located along the Androscoggin Riverwalk, next to West Pitch Park. These funds are a donation to the cost of maintaining the building. In 2009, the City Council took possession of this building. **(This line item was moved to the Properties Budget.)**



Community Programs

Line Items		Last Year	Dept. Request	Manager Request
First Auburn Seniors	Total	1,400	1,400	1,400
New Auburn Seniors	Total	1,400	1,400	1,400
Snowmobile Trail Investment	Total	-	3,700	-

Estimated Detail of First Auburn Seniors

Actual expenses may vary according to changing circumstances

First Auburn Seniors	Dept. Request		anager equest
Program Activities at Auburn Parks and Recreation	\$	1,400	\$ 1,400
	\$	1,400	\$ 1,400

Estimated Detail of New Auburn Seniors

Actual expenses may vary according to changing circumstances

New Auburn Seniors	Dept. Request		anager equest
Program Activities at St. Louis Church	\$	1,400	\$ 1,400
	\$	1,400	\$ 1,400

Estimated Detail of Snowmobile Trail Investment

Actual expenses may vary according to changing circumstances

Snowmobile Trail Investment	Dept. equest	Ianager Request	
Program Activities at Auburn Parks and Recreation	\$ 3,700	\$ -	
	\$ 3,700	\$ -	

Line Item Narrative

First Auburn Seniors and New Auburn Senior: These are community support services, which helps pay for its activities, such as lunches or recreational trips.

Snowmobile Trail Investment: State law permits municipalities to dedicate \$6.62 of each resident snowmobile registration to a snowmobile club for snow-grooming trail equipment. The City registered 552 resident snowmobiles last year, which would equate to a \$3,654.24 donation from the City to the Snow Club. The City also registered 175 non-resident snowmobiles, though the State does not distribute those funds in the same manner as resident snowmobile registrations. If approved, the City would enter into an agreement with the clubs for trail development and trail grooming. There are three clubs in Auburn.



Customer Service

Line Items		Last Year	Dept. Request	Manager Request
Training & Tuition Employee Recognition	Total Total	-	5,000	-
Public Relations	Total	1,500	3,000	1,500

Estimated Detail of Training & Tuition

Actual expenses may vary according to changing circumstances

Training & Tuition	Dept. equest	anager equest
Employee Computer Training (SkillSoft Programming for 184 Accounts)	\$ 5,000	\$ -
	\$ 5,000	\$ -

Estimated Detail of Employee Recognition

Actual expenses may vary according to changing circumstances

Employee Recognition	Dept. equest	nager Juest
Employee Holiday	\$ -	\$ -
October Employee Recognition	\$ 7,500	\$ -
	\$ -	\$ -

Estimated Detail of Public Relations

Actual expenses may vary according to changing circumstances

Public Relations	Dep Requ		nager quest
See Below.	\$ 3.	,000	\$ 1,500
	\$ 3,	000	\$ 1,500

Line Item Narrative

Training & Tuition: This is for City-wide supervisory training, technology training, This is the account that is used for computer software training for all employees.

Employee Recognition: In the past, the City has hosted a dinner for the employees to express its appreciation for our employee's public service. For FY 10 and FY 11 this request has not been made.

Public Releations: This account is used for newsletters, the website, awards, announcements, signage, community information, Council requests, etc.



Customer Service

Line Items		Last Year	Dept. Request	Manager Request
Workplace Improvement	Total	500	500	500
Estimated Detail of Workplace Improvement		-		
Actual expenses may vary a	ccording to changi	ng circumst	ances	
Workplace Improvement			Dept. Request	Manager Request
Operating Supplies			\$ 500	\$ 500
			\$ 500	\$ 500

Line Item Narrative

Workplace Improvement: This account is used to fund notices of changes in schedules, changes in the workplace, for example, meeting or parking signage.



Debt Service

Line Items		Last Year	Dept. Request	Manager Request
Debt Service	Total	6,816,314	6,810,550	6,810,550

Estimated Detail of Debt Service

Actual expenses may vary according to changing circumstances

Debt Service	Maturity		lssued Amount				Issued Balance Amount		Balance Principal Inte		Balance		Principal Intere		Interest	Dept. Request		cf -		Manager Request	
Public Impr. 01/02 4.98%	11/11	\$	5,500,000	\$	550,000	\$	409,500	\$	8,615	\$	418,115	\$	418,115								
Public Impr. 02/03 4.98%	11/12	\$	4,000,000	\$	800,000	\$	390,000	\$	20,413	\$	410,413	\$	410,413								
City Building 3.89%	11/22	\$	8,200,000	\$	4,920,000	\$	410,000	\$	205,180	\$	615,180	\$	615,180								
Library 4.088%	9/24	\$	3,500,000	\$	2,450,000	\$	175,000	\$	96,250	\$	271,250	\$	271,250								
Public Impr. 03/04 4.0%	9/14	\$	4,680,000	\$	1,860,000	\$	330,000	\$	46,200	\$	376,200	\$	376,200								
Public Impr. 03/04 3.058%	11/13	\$	2,770,000	\$	831,000	\$	223,500	\$	19,552	\$	243,052	\$	243,052								
MMWAC Refi. 4.0%	11/14	\$	11,950,000	\$	2,040,000	\$	835,000	\$	64,900	\$	899,900	\$	899,900								
Public Impr. 05/06 4.23%	9/15	\$	5,000,000	\$	2,500,000	\$	390,000	\$	70,200	\$	460,200	\$	460,200								
Public Impr. 06/07 4.036%	9/16	\$	5,000,000	\$	3,000,000	\$	361,008	\$	79,422	\$	440,430	\$	440,430								
Public Impr. 07/08 3.47%	9/17	\$	6,000,000	\$	4,800,000	\$	398,220	\$	92,586	\$	490,806	\$	490,806								
Public Impr. 08/09 3.65%	9/18	\$	5,730,000	\$	4,580,000	\$	500,000	\$	136,875	\$	636,875	\$	636,875								
Public Impr. 09/10 3.0%	3/20	\$	5,455,000	\$	4,909,500	\$	545,500	\$	132,966	\$	678,466	\$	678,466								
Public Impr. 10/11	3/21	\$	7,900,000	\$	7,900,000	\$	640,000	\$	131,200	\$	771,200	\$	771,200								
MMBB Clean Water ARRA	1	\$	827,854	\$	745,068	\$	41,393	\$	2,070	\$	43,463	\$	43,463								
Other Expenses		\$	76,512,854	\$	41,885,568	\$	5,649,121	\$	1,106,429	\$	5,000	\$	5,000								
Interest Payment for FY12	Bond									\$	50,000	\$	50,000								
										\$	6,810,550	\$	6,810,550								
Debt Limit Calculation																					
State Valuation		\$	2,054	45	50,000.00																
Total Debt Limit		\$	308	8,16	57,500.00																
City Debt Balance		\$	76	5,51	12,853.50																
Percent of Allowable Deb	ot				25%																

Line Item Narrative

Debt Service: The City is subject to a statutory limitation by the State of Maine of its general long-term debt equal to 15% of the State's valuation of the City. This request includes \$50,000 for an interest payment in the event the City Council approves of the FY12 Bond. The MMBB debt is financed at 0%. The Total principal loaned was \$2,345,000 and of that amount, \$689,293 has been forgiven and the principal amount to be repaid is \$1,655,707. This financing package was made possible by the American Reinvestment and Recovery Act.



Emergency Reserve

Line Items		Last Year	Dept. Request	Manager Request
Emergency Reserve	Total	336,336	328,608	328,608

Estimated Detail of Emergency Reserve

Actual expenses may vary according to changing circumstances

Emergency Reserve	FY12	R	Charter Requirement	Dept. Request	Ianager Iequest
Total Gross Budget City	\$ 30,844,550	\$	154,223	\$ 155,082	\$ 155,082
Total Gross Budget School	\$ 34,705,246	\$	173,526	\$ 173,526	\$ 173,526
				\$ 328,608	\$ 328,608

Line Item Narrative

Emergency Reserve: In accordance with the City Charter, Section 8.12, Emergency Reserve Fund, the Emergency Reserve fund shall be annually funded in an amount equal to at least one-half of one percent (0.5%) of the total amount to be appropriated for all purchases of the current fiscal year.



Engineering

Line Items		Last Year	Dept. Request	Manager Request
Regular Salaries	Total	327,239	287,125	257,276
Longevity Bonus	Total	-	400	400
Uniform Allowance	Total	-	-	-

Estimated Detail of Regular Salaries

Actual expenses may vary according to changing circumstances

Regular Salaries		Total Staff	Dept. lequest	lanager lequest
Information Assistant		1	\$ 23,500	\$ -
Assistant City Engineer	Note: The Land Use /Construction	1	\$ 70,910	\$ 70,910
Assistant Project Engineer	Inspector is to be shared between	1	\$ 49,426	\$ 49,426
City Engineer/Project Manager	P&P and Engineering.	1	\$ 60,000	\$ 60,000
Director of Community Services			\$ -	\$ -
Excavation Technician		1	\$ 38,289	\$ 31,940
Office Manager		1	\$ 45,000	\$ 45,000
Project Engineer/Facilities		1	\$ -	\$ -
			\$ 287,125	\$ 257,276

Estimated Detail of Longevity Bonus

Actual expenses may vary according to changing circumstances

Longevity Bonus	Dept. Request		anager equest
Non-union Longevity Bonus	\$	400	\$ 400
	\$	400	\$ 400

Estimated Detail of Uniform Allowance

Actual expenses may vary according to changing circumstances

Uniform Allowance	Cost	Cost Staff		Cost Staff Dept. Request		1	Manager Request	
Employee Boots	\$ 150.00	4	\$	-	\$	-		
			\$	-	\$	-		

Line Item Narrative

Wages: Changes in this account include upgrading the Administrative Assistant to Office Manager and adding an entry level Administrative Asst. We request the restoration of the Construction Inspection position to be combined with P&P's Building Inspector in creating one Code Compliance Inspector. A need for a "Facilities Manager" position has been identified in order to properly oversee the city's various facilities.

Longevity: Longevity bonuses are awarded to non-union employees who have reached the 7, 15 and 25 years of service milestones. Upon these anniversary dates employees are awarded \$300, \$400 and \$500 respectively. This year Geri Crane reachers her 15 years of service with the City of Auburn.



Engineering

Line Items		Last Year	Dept. Request	Manager Request
PS - Gen/Professional	Total	1,600	1,600	1,600
PS - Water Quality Monitoring	Total	10,000	13,000	13,000

Estimated Detail of PS - Gen/Professional

Actual expenses may vary according to changing circumstances

PS - Gen/Professional		Calls	Cost	Dept. equest	anager equest
Dig Safe		1600	\$ 1.00	\$ 1,600	\$ 1,600
Facility Inventory Contract	Note: Facility Management is a			\$ -	\$ -
	concern and should be funded.			\$ 1,600	\$ 1,600

Estimated Detail of PS - Water Quality Monitoring

Actual expenses may vary according to changing circumstances

PS - Water Quality Monitoring	Dept. Request		anager equest
Fall 2011 Sampling (Ash & Gracelawn Landfills) & Annual Report to Maine DEP	\$	6,500	\$ 6,500
Spring 2012 Sampling (Ash & Gracelawn Landfills)	\$	6,500	\$ 6,500
	\$	13,000	\$ 13,000

Line Item Narrative

Purchased Services - General Services: Dig Safe expenses are charged to this account. The City is charged \$1 per each Dig Safe Notification, and we receive approximately 1,600 notifications annually. The Facility Inventory will help us properly budget for capital improvements to our facilities--so that we avoid another EL situation.

Purchased Services -Water Quality Monitoring: This account funds State-mandated water quality monitoring of the closed Ash landfill and Gracelawn Road landfills. This consists of 2 rounds of monitoring at the ash landfill and the Gracelawn Road area landfills: sampling, testing and reporting, plus maintenance of well caps and locks.



Engineering

Line Items		Last Year	Dept. Request	Manager Request
PS - Recording Fee	Total	200	250	250
Reports, Printing, & Binding	Total	300	300	300
Office Supplies	Total	500	500	500

Estimated Detail of PS - Recording Fee

Actual expenses may vary according to changing circumstances

PS - Recording Fee	Dept. Request		nager Juest
Recording Fee	\$	250	\$ 250
	\$	250	\$ 250

Estimated Detail of Reports, Printing, & Binding

Actual expenses may vary according to changing circumstances

Reports, Printing, & Binding	Dept. Request	Manager Request
See Below	\$ 300	\$ 300
	\$ 300	\$ 300

Estimated Detail of Office Supplies

Actual expenses may vary according to changing circumstances

Office Supplies	Dept. Request	anager equest
General Office Supplies	\$ 500	\$ 500
	\$ 500	\$ 500
Line Ham Nerrative		

Line Item Narrative

Recording Fee: This account funds the recording of deeds and plans at the County Registry. Expenditures reflect the number of deeds recorded for easements for street and sidewalk improvement projects. An increase cost provides for shared access with other departments which will provide for online deed research at the registry site.

Reports, Binding, & Printing: This account funds the printing costs of items, which cannot be done in-house, envelopes (due to large volumes of mailings during construction season). There can be as many as 1,500 notices.

Office Supplies: This account funds miscellaneous supplies, which are necessary to operate the office functions of the Department: binders, labels, business card stock, staples, filing items, yearly calendars, typewriter supplies and writing supplies.

. .



Engineering

Line Items		Last Year	Dept. Request	Manager Request
Other Sup - Operating	Total	2,000	2,500	2,500
Other Sup - Maintenance	Total	1,000	1,000	1,000
Other Sup - Safety Equipment	Total	500	500	500

Estimated Detail of Other Sup - Operating

Actual expenses may vary according to changing circumstances

Other Sup - Operating Note: The increase is offset by a reduction in the ICT		Dept. Request		anager equest
Copy Paper	account that previously funded supplies for the large format plotter.	\$	120	\$ 120
Ink Cartridges	Tormat protter.	\$	840	\$ 840
Marking Paint		\$	135	\$ 135
Misc. Surveying Supplies, I	Batteries and Field Books	\$	485	\$ 485
Plotter Paper		\$	210	\$ 210
Print Heads		\$	210	\$ 210
Toner		\$	500	\$ 500
		\$	2,500	\$ 2,500

Estimated Detail of Other Sup - Maintenance

Actual expenses may vary according to changing circumstances

Other Sup - Maintenance	Dept. Request		Manager Request	
Maintenance Xerox 3040	\$ 1,000	\$	1,000	
	\$ 1,000	\$	1,000	

Estimated Detail of Other Sup - Safety Equipment

Actual expenses may vary according to changing circumstances

Other Sup - Safety Equipment	ept. Juest	anager equest
Personal Protective Equipment	\$ 500	\$ 500
	\$ 500	\$ 500

Line Item Narrative

Other Supplies - Operating: This account funds supplies such as: toner for the plan copier, surveying supplies (which include marking paint, grade stakes & flagging tape), plan copier paper, plotter paper and cartridges/head cleaners. The cost of supplies for the large format printer (plotter) have been added to this account. The increase is offset by a reduction in the ICT account that previously funded the plotter supplies.

Other Supplies - Maintenance: This account funds maintenance costs associated with non-vehicle items. Yearly cleaning of the plan copier (2hr +one charge) cavity, fuser wires etc. cleaned to prevent future high repair costs.

Other Supplies - Safety Equipment: This account funds personal protective equipment as part of OSHA safety requirements for field work as well as other regulatory agencies to meet general safety practices and policies. Items such as hard hats, cones, safety vest etc.



Engineering

Line Items		Last Year	Dept. Request	Manager Request
Other Sup - Small Tools	Total	1,100	1,300	1,300
Other Sup - MV Repair	Total	800	800	800
MV Sup - Tires	Total	1,000	500	500

Estimated Detail of Other Sup - Small Tools

Actual expenses may vary according to changing circumstances

Other Sup - Small Tools	Dept. Request		inager equest
Distance Measuring Instrument	\$	800	\$ 800
Small Hand Tools	\$	500	\$ 500
	\$	1,300	\$ 1,300

Estimated Detail of Other Sup - MV Repair

Actual expenses may vary according to changing circumstances

Other Sup - MV Repair	Vehicle Year	Vehicle Number	ept. quest	nager quest
Dodge Caravan	1990	88	\$ 800	\$ 800
Ford Explorer	2000	87		
Ford Focus	2008	93		
Jeep Cherokee	1996	89	V	\mathbf{V}
			\$ 800	\$ 800

Estimated Detail of MV Sup - Tires

Actual expenses may vary according to changing circumstances

MV Sup - Tires	Dept. Request	Manager Request
Tires	\$ 500	\$ 500
	\$ 500	\$ 500

Line Item Narrative

Other Supplies - Small Tools: This account funds the cost of small tools necessary to perform every day job duties; i.e. folding rulers, pop level, plumb bobs, pry bars, shovels, tape measures, and scientific calculator. The increase reflects the purchase of an in vehicle distance measuring instrument (DMI), which will assist in measuring the length of roadway segments accurately and for tracking of quantities.

Other Supplies - Motor Vehicle: This account funds the cost of parts and materials for motor vehicle repairs which are performed at APW by fleet maintenance personnel.

Motor Vehicle Supplies - Tires: This account funds the cost of needed replacement tires for department vehicles, which is performed by Auburn Public Works.



Engineering

Line Items		Last Year	Dept. Request	Manager Request
MV Sup - Gas & Oil	Total	2,700	4,400	4,400
MV Sup - Other	Total	800	500	500
Comm - Telephone	Total	1,707	1,566	1,566

Estimated Detail of MV Sup - Gas & Oil

Actual expenses may vary according to changing circumstances

MV Sup - Gas & Oil	Price		Dept. Request		anager equest
Gasoline	\$ 2.90	1500	\$	4,350	\$ 4,350
Oil			\$	50	\$ 50
			\$	4,400	\$ 4,400

Estimated Detail of MV Sup - Other

Actual expenses may vary according to changing circumstances

MV Sup - Other	Dept. Request	Manager Request
See Below.	\$ 500	\$ 500
	\$ 500	\$ 500

Estimated Detail of Comm - Telephone

Actual expenses may vary according to changing circumstances

Comm - Telephone	Pe	r Month	An	nual Cost	Dept. equest	anager equest
Assistant Project Engineer	\$	46.00	\$	552.00	\$ 552	\$ 552
City Engineer/Project Manager	\$	46.00	\$	552.00	\$ 552	\$ 552
Engineering Technician	\$	38.51	\$	462.12	\$ 462	\$ 462
					\$ 1,566	\$ 1,566

Line Item Narrative

Motor Vehicle Supplies - Gasoline & Oil: This account funds the expenditure of gas and oil.

Motor Vehicle Supplies - Other: This account includes all other motor vehicle operating supplies (e.g., lights, filters, batteries, plugs, antifreeze and belts.

Communication Telephone: This account funds the cost of cell phones for field personnel allowing them to communicate with necessary contacts while performing inspections.



Engineering

		Last	Dept.	Manager
Line Items		Year	Request	Request
Repairs - Vehicles	Total	1,000	1,000	1,000
Repairs - Equipment	Total	1,000	1,000	1,000
Training & Tuition	Total	2,000	2,500	2,500

Estimated Detail of Repairs - Vehicles

Actual expenses may vary according to changing circumstances

Repairs - Vehicles	Dept. Request		nnager equest
Fleet Repairs by Auburn Public Works	\$	1,000	\$ 1,000
	\$	1,000	\$ 1,000
Estimated Detail of Repairs - Equipment			

Actual expenses may vary according to changing circumstances

Repairs - Equipment	1	Dept. Man Request Req		nager Juest
See Below	\$ 1,0	000	\$	1,000
	\$ 1,0	00	\$	1,000

Estimated Detail of Training & Tuition

Actual expenses may vary according to changing circumstances

Training & Tuition	Dept. equest	anager equest
Employee Continuing Education Licenses	\$ 1,000	\$ 1,000
Maine Municipal Association	\$ 250	\$ 250
Maine Nonpoint Source Training,	\$ 350	\$ 350
MDOT Local Roads	\$ 250	\$ 250
Paving Inspector NETTCP	\$ 500	\$ 500
Road Maintenance, Paving, Supervisory Practices	\$ 150	\$ 150
	\$ 2,500	\$ 2,500

Line Item Narrative

Repairs - Vehicle: This account funds repairs to vehicles, which must be contracted. These can include glass replacement, motor repairs, transmissions, radiators, engine maintenance, etc.

Repairs - Equipment: This account funds the cost of repairs to equipment (non-vehicle) necessary during the year such as: survey equipment repair and recalibration, and the plan copier.

Training & Tuition: This account funds the registration fees for required courses and classes including: road maintenance, paving, supervisory practices and environmental regulations.



Engineering

		Last	Dept.	Manager
Line Items		Year	Request	Request
Travel - Mileage Reimbursement	Total	750	500	500
Travel - Seminar Costs	Total	500	500	500
Dues & Subscriptions	Total	1,500	1,720	1,720

Estimated Detail of Travel - Mileage Reimbursement

Actual expenses may vary according to changing circumstances

Travel - Mileage Reimbursement		ept. Juest	nager quest
Personal Vehicle Mileage Reimbursement	\$	500	\$ 500
	\$	500	\$ 500
Estimated Detail of Travel Communat Costs			

Estimated Detail of Travel - Seminar Costs

Actual expenses may vary according to changing circumstances

Travel - Seminar Costs	ept. quest	nager quest
See Below.	\$ 500	\$ 500
	\$ 500	\$ 500

Estimated Detail of Dues & Subscriptions

Actual expenses may vary according to changing circumstances

Dues & Subscriptions	Cost	Staff	Dept. equest	inager equest
APWA Annual Dues	\$ 110.00	4	\$ 440	\$ 440
ASCE Annual Dues	\$ 215.00	2	\$ 430	\$ 430
CPESC Renewal	\$ 100.00	1	\$ 100	\$ 100
CPSWQ	\$ 100.00	1	\$ 100	\$ 100
MSLS Annual Dues	\$ 220.00	1	\$ 215	\$ 215
PE Bi-annual License Renewal	\$ 80.00	2	\$ 160	\$ 160
PLS Bi-annual License Renewal	\$ 275.00	1	\$ 275	\$ 275
			\$ 1,720	\$ 1,720

Line Item Narrative

Travel - Mileage Reimbursement: This account is used for compensating employees for use of their personal vehicles.

Travel - Seminar Costs: This account funds staff to attend required continuing education courses to maintain their licenses along with local and regional training and seminars, most notably the attendance of the APWA-MMA semi annual conferences.

Dues & Subscriptions: This account pays for subscriptions, annual professional fees, and dues for professional associations (some licenses are alternating years). Memberships include: Professional Engineer Licensing, Professional Land Surveyor's License, various technical periodicals and newsletters, Maine Safety Council, Institute of Transportation Engineers, The Maine Society of Land Surveyors.



Finance

Line Items		Last Year	Dept. Request	Manager Request
Regular Salaries	Total	334,341	340,454	330,454
PS - General	Total	20,154	20,154	20,154

Estimated Detail of Regular Salaries

Regular Salaries]	Dept. Request		anager equest
Finance Director Accountant Accountant Part-Time Assistance Tax Clerk Tax Clerk Tax Clerk Tax Clerk Tax Collector	Note: There is a corresponding \$8,000 revenue from the CDBG Budget for financial administration.	\$ \$ \$ \$ \$ \$ \$ \$	84,049 53,509 41,231 10,000 37,167 32,112 27,469 54,917 340,454	\$ \$ \$	84,049 53,509 41,231 - 37,167 32,112 27,469 54,917 330,454

Estimated Detail of PS - General

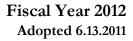
Actual expenses may vary according to changing circumstances

PS - General	Dept. equest	Manager Request	
CAFR & Annual Report Filing Fee	\$ 500	\$	500
Discharge of Liens	\$ 6,500	\$	6,500
Filing Tax Liens	\$ 6,110	\$	6,110
Research deeds for liens/foreclosures	\$ 1,020	\$	1,020
Tax Bill Preparation & City Manager's Letter	\$ 6,024	\$	6,024
	\$ 20,154	\$	20,154

Line Item Narrative

Salaries: We have added to the part time work as a result of the FY11 labor reduction in the Clerk's Department.

Purchase Services - General: See Above.



Finance

Line Items		Last Year	Dept. Request	Manager Request
Reports, Printing, & Binding	Total	1,450	1,250	1,250
Office Supplies	Total	2,450	1,700	1,700

Estimated Detail of Reports, Printing, & Binding

Actual expenses may vary according to changing circumstances

Reports, Printing, & Binding	Dept. equest	anager equest
Checks	\$ 500	\$ 500
Tax Office Receipts	\$ 400	\$ 400
W-2, 1099,& Tax Supplies	\$ 350	\$ 350
	\$ 1,250	\$ 1,250

Estimated Detail of Office Supplies

Actual expenses may vary according to changing circumstances

Office Supplies	Dept. equest	anager equest
Signage	\$ 250	\$ 250
Envelopes	\$ 500	\$ 500
Binders and Supplies	\$ 45 0	\$ 450
Miscellaneous	\$ 500	\$ 500
	\$ 1,700	\$ 1,700

Line Item Narrative

Reports, Printing & Binding: See Above.

Office Supplies: This account includes the cost of general office supplies including paper, storage boxes, and binders for both the tax and finance offices.





Finance

Line Items		Last Year	Dept. Request	Manager Request
Training & Tuition	Total	3,650	2,650	2,650
Dues & Subscriptions	Total	1,185	1,115	1,115

Estimated Detail of Training & Tuition

Actual expenses may vary according to changing circumstances

Training & Tuition	Staff	Cost Each		Dept. Request		Manager Request	
GFOA Conference	1	\$	600	\$	600	\$	600
Seminar Costs	All	\$	1,200	\$	1,200	\$	1,200
Maine Municipal							
Annual Conference	2	\$	85	\$	170	\$	170
Human Resource	2	\$	80	\$	160	\$	160
Tax Collectors/Treasurers	3	\$	70	\$	210	\$	210
Maine GFOA Training	1	\$	60	\$	60	\$	60
Mileage	All	\$	250	\$	250	\$	250
				\$	2,650	\$	2,650

Estimated Detail of Dues & Subscriptions

Actual expenses may vary according to changing circumstances

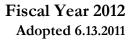
Dues & Subscriptions)ept. quest	nager quest
Registry of Deeds	\$ 70	\$ 70
Excise Publications/Books	\$ 300	\$ 300
GFOA Membership	\$ 250	\$ 250
Maine Tax Collectors and Treasurers	\$ 45	\$ 45
Updates to GAAP, GAAS and Price Digests	\$ 450	\$ 450
	\$ 1,115	\$ 1,115

Line Item Narrative

Training & Tuition: This account covers costs for tuition and fees for professional development to enhance customer service for the City. It also includes the cost of reimbursement to staff for use of personal vehicles on City business.

Dues & Subscriptions: Memberships provide an opportunity to network with other professionals and utilize membership assistance provided by these organizations. This line item also accounts for the Registry of Deeds online service charge for Tax Office.







Fire

Line Items		Last Year	Dept. Request	Manager Request
Regular Salaries	Total	2,861,613	3,040,570	2,988,570
Acting Rank	Total	7,102	7,309	7,309

Estimated Detail of Regular Salaries

Regular Salaries	Staff	Dept. Request	Manager Request
Administrative Assistant	1	\$ 31,824	\$ 31,824
Battalion Chief	4	\$ 240,075	\$ 240,075
Fire Chief	0	\$ -	\$ -
Captain	4	\$ 222,985	\$ 222,985
Deputy Chief	2	\$ 134,000	\$ 134,000
Division Chief	1	\$ 52,000	\$ -
Firefighters	36	\$ 1,491,182	\$ 1,491,182
Lieutenant	16	\$ 828,135	\$ 828,135
Office Manager	1	\$ 40,369	\$ 40,369
	65	\$ 3,040,570	\$ 2,988,570

Estimated Detail of Acting Rank

Actual expenses may vary according to changing circumstances

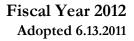
Acting Rank	Dept. equest	anager equest
Per Union Contract - 2011 Budget	\$ 7,102	\$ 7,102
Increase of 3% for step increases	\$ 207	\$ 207
	\$ 7,309	\$ 7,309

Line Item Narrative

Regular Salaries: This line item accounts of step increases for longevity and experience, not merit.

Division Chief: This is an additional administrator in our structure. Currently several important administrative and management duties are performed at levels below where they should be. While the staff makes every attempt to perform those duties their efforts often fall short resulting in administrative deficiencies. This position will reabsorb many of those duties reducing liability to the department and city.

Acting Rank: The firefighters who serve in acting rank are paid a 5% stipend while serving in that capacity. Increase is due to step increases of 3% but actual expenses in this line item over the past 5 budget years have averaged \$9,294.



Fire

ALL	
FAUBI	
101.00	
-X-	
1869	
1809	
AIN	

Line Items		Last Year	Dept. Request	Manager Request
Holiday Pay	Total	127,579	134,640	134,640
Uniform Allowance	Total	19,470	19,805	19,470

Estimated Detail of Holiday Pay

Actual expenses may vary according to changing circumstances								
Holiday Pay	# of Firefighters		rg. Hol. Pay	# of Holidays	Dept. Request	Manager Request		
Per Union Contract	60	\$	204	11	\$ 134,640	\$ 134,640		
					\$ 134,640	\$ 134,640		

Estimated Detail of Uniform Allowance

Actual expenses may vary according to changing circumstances

Uniform Allowance	Staff	Cost		Dept. Request		Manager Request	
Captains	4	\$	335	\$	1,340	\$	1,340
Chief Officers	7	\$	335	\$	2,345	\$	2,010
Lieutenants	16	\$	310	\$	4,960	\$	4,960
Privates	36	\$	310	\$	11,160	\$	11,160
				\$	19,805	\$	19,470

Line Item Narrative

Holiday Pay: The Holiday pay is computed by multiplying the number of holidays (11) by 1/4 of a week's pay which averages to be \$204. This figure is then multiplied by 60 firefighters.

Uniform Allowance: This account funds the annual uniform allowance. Due to the fact that these balances are allowed to be carried forward, there is always a balance that is potentially unfunded. The current combined balance, as of 2/24/11, of all of the firefighter's is \$24,307. This will increase on July 1st when the firefighters are issued their allotted amounts as indicated above.





Fire

Line Items		Last Year	Dept. Request	Manager Request
Physicals	Total	1,404	1,404	1,404

Estimated Detail of Physicals

Actual expenses may vary acc	ording to changing circumstances
------------------------------	----------------------------------

Physicals	Quantity	Cost		Dept. Request		Manager Request	
Audiogram	4	\$	29.00	\$	116	\$	116
Drug Collection	4	\$	20.00	\$	80	\$	80
Exam for Provider	4	\$	93.00	\$	372	\$	372
Hepatitis B Surf Antibody (LAB)	4	\$	56.00	\$	224	\$	224
MRO Services	4	\$	19.00	\$	76	\$	76
Non DOT Drug Screen	4	\$	23.00	\$	92	\$	92
Respiratory Clearance Evaluation	4	\$	31.00	\$	124	\$	124
Spirometry	4	\$	31.00	\$	124	\$	124
TB/Intrademal (PPD)	4	\$	16.00	\$	64	\$	64
Urine Dip	4	\$	11.00	\$	44	\$	44
Venepuncture/Collection	4	\$	22.00	\$	88	\$	88
				\$	1,404	\$	1,404

Line Item Narrative

Physicals: This account funds the cost of pre-employment exams for new firefighters at an average of \$350. The above breakdown is based on a normal prehire physical. However, there have been instances where other tests are needed such as a chest PA & lateral radiograph. Depending on turnover, this account could be depleted quickly.





Line Items		Last Year	Dept. Request	Manager Request
OSHA Safety Costs	Total	11,710	16,635	9,885
Turnout Gear	Total	11,780	33,975	17,720

Estimated Detail of OSHA Safety Costs

Actual expenses may va	ry according to changing circumstances

OSHA Safety Costs	Quantity	Dept. equest	anager equest
Bio Gear - Biohazard Bags & Boxes		\$ 385	\$ 385
OSHA Accepted Reflective Vests	10	\$ 400	\$ 400
Disinfectant Spray	8	\$ 480	\$ 480
Fit Testing Supplies		\$ 300	\$ 300
Lancets for Blood Draw to Measure Blood Sugar Levels (Boxes)	7	\$ 200	\$ 200
Lens for Self-Contained Breathing Apparatus	6	\$ 600	\$ 600
Nitrile Gloves for Pandemic Flu (Boxes)	480	\$ 3,800	\$ 2,200
PPE Equipment N95s (Pandemic Flu Inventory)		\$ 5,000	\$ -
Safety Glasses	120	\$ 300	\$ 150
Splash Guard Masks and Goggles	120	\$ 550	\$ 550
Tuberculosis Plants and Reads/Respiratory Clearance	60	\$ 4,620	\$ 4,620
		\$ 16,635	\$ 9,885

Estimated Detail of Turnout Gear


Actual expenses may vary according to changing circumstances

Turnout Gear		Quantity	Со	st Each	Dept. equest	anager equest
Boots	Note: Our goal is to cycle	20	\$	220	\$ 4,400	\$ 1,760
Gloves	through all our turnout gear	15	\$	55	\$ 825	\$ 440
Helmets	every 5 to 10 years.	15	\$	210	\$ 3,150	\$ 1,680
Hood		15	\$	30	\$ 450	\$ 240
Pants		15	\$	690	\$ 10,350	\$ 5,520
Repairs/Mending to Tu	rnout Gear				\$ 400	\$ 400
Turnout Coat		15	\$	960	\$ 14,400	\$ 7,680
			\$	2,165	\$ 33,975	\$ 17,720

Line Item Narrative

OSHA Safety: This account funds the cost of equipment, supplies, and medical testing for yearly mandatory blood-borne and air-borne pathogen programs required by OSHA. Also included are the costs for the mandated respiratory standard and clearance evaluations and consultations which are required by law if you wear a self-contained breathing apparatus such as the firefighters. The equipment for the respiratory fit testing was purchased through the Homeland Security Grant and is jointly used by Auburn and Lewiston Fire Departments. The contract for respiratory fitness is renewed yearly.

Turnout Gear: NFPA 1971 Standard on Protective Ensembles for Structural Firefighting lists the minimum standards necessary to protect firefighters in IDLH atmospheres. NFPA 1971 is enforced by the Bureau of Labor Standards (BLS). Manufacturers estimate the life expectancy of turnout gear is 3 – 5 years, whereas NFPA 1871 mandates the retirement of turnout gear 10 years from manufacturing date. However, at this time BLS is not enforcing that mandate.



20,000

20,000

Fire

Line Items		Last Year	Dept. Request	Manager Request
OT - Vac Replacement	Total	20,004	20,798	20,798

Estimated Detail of OT - Vac Replacement

Actual expenses may vary according to changing circumstances

Total

20,000

OT - Vac Replacement	Hours	-	vertime Rate	Dept. Request		anager equest
Overtime Wages for Firefighters on Vacation	672	\$	30.95	\$	20,798	\$ 20,798
				\$	20,798	\$ 20,798

Estimated Detail of OT - Sick Replace LT

Actual expenses may vary according to changing circumstances

	2008 LT Sick	2009 LT Sick	2010 LT Sick	Dept.	Manager	
OT - Sick Replace LT	Hours	Hours	Hours	Request	Request	
Illness	432	0	72	1		
Injuries	720	552	192			
Paternity/Maternity	336	0	144	¥	v	
	1488	552	408	\$ 20,000	\$ 20,000	


Line Item Narrative

Overtime-Vacation: The requested amount is for those unplanned events the will require overtime for vacation such as promotions, military service, etc.

Overtime - Long Term (LT) Illness: This is for firefighters who work overtime shifts to cover a firefighter who is out due to long-term illness or injury. Long-term is defined as more than three shifts as per Family Medical Leave Act (FMLA). This line item has only existed since the 2007 Budget. The average yearly cost for this account is \$25,829.



OT - Sick Replace LT



Fire

Line Items		Last Year	Dept. Request	Manager Request
OT - Sick Replace ST	Total	68,959	72,000	69,000
OT - Mandatory Training	Total	5,520	11,280	8,480

Estimated Detail of OT - Sick Replace ST

Actual expenses may vary according to changing circumstances
--

OT - Sick Replace ST	2008 ST Sick Hours	2009 ST Sick Hours	2010 ST Sick Hours	Dept. Request		anager equest
Overtime Wages for FF on ST Sick	4148	4833	6062	\$	72,000	\$ 69,000
				\$	72,000	\$ 69,000

Estimated Detail of OT - Mandatory Training

Actual expenses may vary according to changing circumstances


OT - Mandatory Training	Instructor Cost		Hours		Dept. Request		inager equest
Blood Borne Pathogens Training ³	\$	30.00	32	\$	960	\$	960
Confined Space Training ³	\$	30.00	64	\$	1,920	\$	1,920
Extrication Refresher Training	\$	30.00	32	\$	960	\$	960
Haz-Mat Refresher Training ³	\$	30.00	32	\$	960	\$	960
New Hire Orientation ¹	\$	30.00	160	\$	4,800	\$	2,000
Rope Refresher Training ³	\$	30.00	32	\$	960	\$	960
SCBA Maintenance Training ²	\$	30.00	24	\$	720	\$	720
				\$	11,280	\$	8,480

Line Item Narrative

Overtime - Sick Replace (ST): These wages are for covering firefighters who are out due to short-term illness or injury. Short-term is defined by illness or injury of eight days or less. This short-term line item has also only existed since 2007 in which \$96,432 was expended, in 2008 \$87,219 was expended, in 2009 \$83,066 was expended and 2010 \$89,489 was expended, which averages out to \$89,626.

Overtime - Mandatory Training: These wages are for firefighters who are off-duty and are required to attend or conduct mandatory training. By paying our own firefighters to do the training required, we save significantly as compared to paying a vendor for the same training.

¹ BLS requirement, ensures firefighters are prepared to enter IDLH (Immediately Dangerous to Life & Health) areas.
 ² This training certifies staff for general maintenance and BLS mandated fit testing.
 ³ BLS requirement.





Fire

Line Items		Last Year	Dept. Request	Manager Request
OT - Outside Jobs	Total	-	-	-
OT - Extra Assignments	Total	12,189	14,794	12,069

Estimated Detail of OT - Outside Jobs

Actual expenses may vary according to changing circumstances

OT - Outside Jobs		-	Mai Rec	nager quest
Off Duty Billable Assignments	\$	-	\$	-
	\$	-	\$	-
Fatimated Detail of OT Extra Appianments				

Estimated Detail of OT - Extra Assignments

Actual expenses may vary according to changing circumstances

OT - Extra Assignments	Hours	 vertime Rate	Dept. equest	anager equest
Balloon Festival	40	\$ 30.95	\$ 1,238	\$ -
Boat/Computer/Radio Repairs	15	\$ 30.95	\$ 464	\$ 464
Dept Business Travel	50	\$ 30.95	\$ 1,548	\$ 774
Fire Calls Report	60	\$ 30.95	\$ 1,857	\$ 1,857
Jury Duty	5	\$ 30.95	\$ 155	\$ 155
Military Coverage	288	\$ 30.95	\$ 8,914	\$ 8,200
SCBA Flow Tests/Fit Tests	20	\$ 30.95	\$ 619	\$ 619
			\$ 14,794	\$ 12,069


Line Item Narrative

Over Time - Outside Jobs: This account does not require funding. Firefighters are paid \$35 per hour when they cover special functions while off duty. The function's sponsor is billed \$50 per hour to cover the cost of the firefighter and related costs.

Overtime - Extra Assignments: This account includes time for events such as storms, court attendance, military leave and community events, such as the Balloon Festival. It also funds the cost of providing personnel who must travel for department business. Military coverage requires each member of the military to report for duty 1 weekend a month and 2 weeks per year. In FY10 there were two firefighters in the military. It is apparent that one of these firefighters will be deployed in the near future.

Fire calls that extended beyond regular duty hours involved 63 hrs in FY10.

Over the last four fiscal years, the average cost for this line item has been \$19,600.





Fire

Line Items		Last Year	Dept. Request	Manager Request
OT - Vacancies/Retirement	Total	11,397	11,885	11,885
OT - Work Related Injuries	Total	15,000	20,000	15,000

Estimated Detail of OT - Vacancies/Retirement

Actual expenses may vary according to changing circumstances

OT - Vacancies/Retirement	Quantity	Mi. Co	nimum ost / FF	Ac	tual Cost	Dept. Request		anager equest
Wages Paid Due to Vacancies and Retirements	4	\$	2,971	\$	11,885	\$	11,885	\$ 11,885
						\$	11,885	\$ 11,885

Estimated Detail of OT - Work Related Injuries


OT - Work Related Injuries	Quantity	<i># of Shifts</i> Out of Work	Hours of OT	200	9 Costs	Dept. Request	Manago Reques	
Ankle sprain	1	13	312	\$	9,656			
Lower back strains	4	17	401	\$	12,411			
Mental health	1	3	68	\$	2,105			
Shoulder injury	1	2	48	\$	1,486	V	V	
	7	35	829	\$	25,658	\$ 20,000	\$ 15,0	00

Line Item Narrative

Overtime - Vacancies & Retirement: This account covers overtime wages for covering unexpected vacancies or retirement. We encourage firefighters to give advance notice of their intention to retire so a replacement can be hired in a timely manner. Unfortunately, over the past 4 years we have averaged an expense of \$21,337 per year in this account due to late notifications.

Based on the assumption that each firefighter will give a month's notice and that there is a certified list of applicants available, the minimum amount of overtime would be 2 weeks, or 96 hours. If the number of hours, 96, is multiplied by the average overtime rate of \$30.95, the cost of overtime per retiring firefighter is \$2,971.

Overtime - Work Related Injuries: This account funds wages for firefighters who replace firefighters out of work due to work-related injuries. Average expense in this account over the past 5 years is \$21,815 per year. Actual expenses have ranged from \$4,600 to \$56,000 per year. The overtime cost for 2010 would have been \$25,658, though to offset this cost, manpower was dropped to 13 firefighters per shift instead of hiring for overtime.



Fire

Line Items		Last Year	Dept. Request	Manager Request
OT - Meetings	Total	4,418	5,321	2,525
OT - Funeral Leave	Total	5,000	5,000	2,500
OT - Multiple Alarms	Total	8,830	9,208	9,208

Estimated Detail of OT - Meetings

OT - Meetings	OT Rate		Hours	Dept. equest	anager equest
EMS Meetings	\$	38.84	11	\$ 427	\$ 427
Health & Safety Monthly Meetings (Average 6 FF's)	\$	38.84	72	\$ 2,796	\$ -
SMT Monthly Meetings (Average 4 FF's)	\$	38.84	54	\$ 2,097	\$ 2,097
		-	137	\$ 5.321	\$ 2,525

Estimated Detail of OT - Funeral Leave

Actual expenses may vary according to changing circumstances

OT - Funeral Leave	Occurances	Dept. equest	anager equest
Wages Paid to Cover Absences Due to Funeral Attendence	7	\$ 5,000	\$ 2,500
		\$ 5,000	\$ 2,500

Estimated Detail of OT - Multiple Alarms

Actual expenses may vary according to changing circumstances

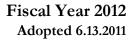
OT - Multiple Alarms	Rate	Occurances	# of FF / Occurance	Average # of Hours	Total Hours	Dept. Request		anager equest
Multiple Alarms	\$30.95	7	10	4.25	297.5	\$ 9,208	\$	9,208
						\$ 9,208	\$	9,208

Line Item Narrative

Overtime - Meeting: Overtime wages for Captains and Battalion Chiefs who attend monthly senior management team meetings while off duty as well as other firefighters who attend department related meetings off duty.

Overtime - Funeral: These wages are for firefighters who cover other firefighters who are out due to funeral leave. The 5 year average is \$5,438 per year with the high being \$9,000 in 2008.

Overtime - Multiple Alarms: This account funds the cost of overtime wages for firefighters who are off duty and return to work to respond to multiple alarm, large fires or emergency situations. We average about 7 multiple alarms each year with 10 firefighters responding with an average of 4.25 hours per firefighter. This amounts to 297.5 overtime hours per year at a rate of \$30.95 which totals \$9,208. However, for FY10 the expended cost for this account was \$18,104.



Fire

Line Items		Last Year	Dept. Request	Manager Request
OT - Pump team	Total	-	-	-
PS - General	Total	2,470	2,510	2,010

Estimated Detail of OT - Pump team

Actual expenses may vary according to changing circumstances

OT - Pump team	ept. quest	nager Juest
Pump Testing	\$ -	\$ -
Pump Repair (example)	\$ -	\$ -
	\$ -	\$ -
	\$ -	\$ -

Estimated Detail of PS - General

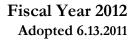
Actual expenses may vary according to changing circumstances

PS - General	Qty	Dept. Request		anager equest
Annual Hazardous Chemical Inventories	1	\$	150	\$ 150
Annual Tank Inspections	1	\$	210	\$ 210
Annual Tank Registration	1	\$	100	\$ 100
Compressed Air License	1	\$	10	\$ 10
Flags	3	\$	270	\$ 270
Food for Training and Fires		\$	1,500	\$ 1,000
Retirement Plaques	4	\$	240	\$ 240
Signs for Stations	3	\$	30	\$ 30
		\$	2,510	\$ 2,010

Line Item Narrative

Overtime - Pump Team: This function has been contracted to Northeast, in Auburn.

Purchased Services - General: This account funds the costs of miscellaneous expenses and fees including keys, flags, meals for training exercises, fees for annual tank registrations, and inspections of underground tank repairs.



Fire

Line Items		Last Year	Dept. Request	Manager Request
PS - Uniform Cleaning	Total	6,200	6,610	6,610
Office Supplies	Total	1,468	725	725

Estimated Detail of PS - Uniform Cleaning

Actual expenses may vary according to changing circumstances

PS - Uniform Cleaning	Monthly Cost	. Annual Cost	Dept. equest	inager equest
Central Station	\$ 210	\$ 2,520	\$ 2,520	\$ 2,520
E2 Station	\$ 110	\$ 1,320	\$ 1,320	\$ 1,320
E5 Station	\$ 210	\$ 2,520	\$ 2,520	\$ 2,520
Specialized Cleaning for biohazards	\$ -	\$ 250	\$ 250	\$ 250
	\$ 530	\$ 6,610	\$ 6,610	\$ 6,610

Estimated Detail of Office Supplies


Actual expenses may vary according to changing circumstances

Office Supplies	Dept. Request	Manager Request
General Supplies	\$ 725	\$ 725
	\$ 725	\$ 725

Line Item Narrative

Purchased Services - Uniform Cleaning: Laundering bed sheets, pillow cases, blankets and towels, as well as the cost of biohazard gear and uniforms that must be sent to a specific cleaner for specialized cleaning.

Office Supplies: This account funds the general office supplies such as paper, pens, folders, binders, etc.





Fire

Line Items		Last Year	Dept. Request	Manager Request
Other Sup - Fire Prevention	Total	975	2,535	620
Other Sup - Maintenance	Total	5,015	4,915	4,465

Estimated Detail of Other Sup - Fire Prevention

Actual expenses may vary according to changing circumstances

Other Sup - Fire Prevention	Dept. Request		Manager Request	
Inspection Report Forms	\$	120	\$	120
Annual Open House	\$	855	\$	-
Fire Prevention Month	\$	1,560	\$	500
	\$	2,535	\$	620

Estimated Detail of Other Sup - Maintenance


Actual expenses may vary according to changing circumstances

Other Sup - Maintenance	Dept. Request		Manager Request	
AC Unit	\$	125	\$	125
Blankets/Bedspreads	\$	150	\$	150
Cleaning Supplies	\$	1,300	\$	1,300
Floor Wax	\$	450	\$	450
Hose/Nozzles	\$	300	\$	300
Light Bulbs	\$	200	\$	200
Mattresses	\$	900	\$	450
Misc Kitchen Utensils - bowls, knives, cups, etc.	\$	200	\$	200
Paper Towels/Toilet Paper	\$	1,290	\$	1,290
	\$	4,915	\$	4,465

Line Item Narrative

Other Sup - Fire Prevention: Costs for materials for community education, Fire Prevention Week materials and the yearly open house. Typical items purchased would include, but not be limited to: books, videos for public education, calendars for fire prevention week school poster winners, training sessions, fire prevention week activities, t-shirts for school poster contest winners, open house supplies such as helium for balloons, handouts and safety information materials.

Other Sup - Maintenance: Maintenance supplies for three fire stations; for example, paper products, linens, blankets, towels, lawn and garden supplies, cleaning supplies, paint and supplies, small appliances, minor electrical repairs, racks, eye wash station repairs, and squeegees.



Fire

Line Items		Last Year	Dept. Request	Manager Request
Other Sup - Pump Team	Total	-	-	-
Other Sup - Fire Training	Total	4,055	6,080	3,420

Estimated Detail of Other Sup - Pump Team

Actual expenses may vary according to changing circumstances

Other Sup - Pump Team]	Dept. Request	Mana Requ	0
Pump Testing Gauges	\$	-	\$	-
Discharge Gauges	\$	-	\$	-
Drain Valves	\$	-	\$	-
Ball Valves	\$	-	\$	-
Gear Oil	\$	-	\$	-
Pressure Lines	\$	-	\$	-
Misc. parts (gaskets, washers, rings)	\$	-	\$	-
	\$	-	\$	-

Estimated Detail of Other Sup - Fire Training

Actual expenses may vary according to changing circumstances

Other Sup - Fire Training	Qty	Dept. equest	nnager equest
Brannigan's Building Construction for the Fire Service	3	\$ 270	\$ 270
Class A Foam for Training Purposes		\$ 2,000	\$ -
Compressed Air Foam Systems Manual	3	\$ 170	\$ 170
CPR Cards	60	\$ 150	\$ 150
Driver/Operator for Aerial Apparatus Manuals	4	\$ 200	\$ 200
Driver/Operator for Pumping Apparatus Manuals	4	\$ 200	\$ 200
Fire Officer Bundle	4	\$ 490	\$ 490
Fire Officer I and II Exam Prep Manuals	3	\$ 120	\$ 120
Firefighter I and Firefighter II Exam Prep Manuals	3	\$ 120	\$ 120
Flash Drives for New Firefighters	4	\$ 80	\$ -
Fundamentals of Firefighter Skills Bundle	4	\$ 620	\$ 620
Instructor's Curriculum for Driver/Operator	1	\$ 600	\$ 600
New Probationary FFs Initial Material Package & Fire Officer Package	4	\$ 480	\$ 480
Training Videos	3	\$ 580	\$ -
		\$ 6,080	\$ 3,420

Line Item Narrative

Other Supplies - Pump Team: This service has been contracted to Northeast in Auburn. Pump repairs are now charged to vehicle repairs.

Other Supplies - Fire Training: This account covers the fire training supplies, which include items such as CPR cards, firefighter training videos, officer manuals for new officers as well as training manuals and student guides for new firefighters. This line item fluctuates depending on new hires and promotions throughout the year.







Line Items		Last Year	Dept. Request	Manager Request	
Other Sup - Medical	Total	20,213	16,920	15,845	

Estimated Detail of Other Sup - Medical

Actual expenses may vary according to changing circumstances

Other Sup - Medical	Qty	Dept. Request		Manage Reques	
Airway Supplies		\$	425	\$	425
Bio-Hazard Containers		\$	400	\$	400
C-Collars	20	\$	300	\$	300
Diagnostic Equipment such as BP Cuffs and Stethoscopes	6	\$	375	\$	125
Diagnostic Thermometers	4	\$	880	\$	880
Disposable and Non-disposable Patient Blankets	5	\$	65	\$	65
EKG Paper and Monitor Supplies		\$	450	\$	450
EMS Trauma Bags	4	\$	1,250	\$	1,250
Epinephrine Pen Replacements	20	\$	1,250	\$	1,250
Finger Probes	3	\$	500	\$	500
Glucometer Strips - Boxes	15	\$	845	\$	845
Ice Commander Cold Water Rescue Suits	2	\$	1,650	\$	825
Large Adult Catheters	12	\$	750	\$	750
Miscellaneous		\$	500	\$	500
Nitrile Gloves - Boxes	480	\$	3,800	\$	3,800
Oxygen		\$	2,500	\$	2,500
Patient Information Pads	265	\$	250	\$	250
RIT Drag Bags	2	\$	675	\$	675
Trauma Shears and Pen Lights	100	\$	55	\$	55
		\$	16,920	\$	15,845

Line Item Narrative

Other Supplies--Medical: Above is a sample of what is purchased with this account.





Line Items		Last Year	Dept. Request	Manager Request	
Other Sup - Small Tools	Total	1,530	7,242	4,342	

Estimated Detail of Other Sup - Small Tools

Actual expenses may vary according to changing circumstances

Other Sup - Small Tools	QTY	Dept. Request		anager equest
100' x 1 3/4" Hose with 1 1/2" NPSH Couplings		\$	1,202	\$ 1,202
100' x 4" Hose with Storz Couplings		\$	2,000	\$ -
Fire Nozzles	5	\$	1,500	\$ 600
Hand Tools		\$	1,200	\$ 1,200
Miscellaneous		\$	500	\$ 500
Passports		\$	50	\$ 50
Rope Rescue Equipment				
300' Dynamic Kern Mantel Rope		\$	225	\$ 225
Pruissick 8mm Cord	1	\$	190	\$ 190
Webbing		\$	125	\$ 125
Salvage Equipment		\$	250	\$ 250
		\$	7,242	\$ 4,342

Line Item Narrative

Other Supplies - Small Tools: This account funds small tools primarily used for vehicle and building maintenance. Added to this fund this year are small operating tools and equipment that need to be replaced.

Hand Tools: These are the tools that we use to open walls, ceilings, and floors to locate fire or access hidden fire. Examples of these tools include axes, pulling hooks, and pry bars.





Line Items			Dept. Request	Manager Request
Other Sup - Other	Total	6,006	16,010	8,240

Estimated Detail of Other Sup - Other


Actual expenses may vary according to changing circumstances
--

Other Sup - Other		Qty	Dept. equest	anager equest
Batteries for flashlights, page	rs, misc.		\$ 900	\$ 900
Class A Foam (5 gallon pails)		42	\$ 4,000	\$ 4,000
Flashlights		4	\$ 500	\$ 500
Hazardous-Materials Division	1			
Drain Protector		3	\$ 945	\$ 945
Spill Berm		1	\$ 503	\$ 503
Polypro Shovels		4	\$ 256	\$ -
Poly Salvage Drums		3	\$ 558	\$ -
Three-Compartment Decon Berm			\$ 1,269	\$ -
2 1/2" Manifold Kit		1	\$ 555	\$ -
Decon Wands	Note: The Hazardous Materials Division is	6	\$ 180	\$ -
100' Garden Hose	new and would be necessary to meet NFPA	6	\$ 540	\$ -
Decon Brushes	472: Standards for Competence of	6	\$ 102	\$ -
Grey Water Pump	Responders to Hazardous Materials/Weapons of Mass Destruction	1	\$ 500	\$ -
Sand Bags and Scoops	incidents.		\$ 272	\$ 272
Plastic Sheeting		2	\$ 120	\$ 120
PVC Piping		5	\$ 145	\$ -
Reference Manuals			\$ 1,000	\$ 1,000
Knox Box System				
Key Secure Master Key Re	tention	6	\$ 2,970	\$ -
Key Secure Software and O	Cable	1	\$ 245	\$ -
Lightbox		3	\$ 300	\$ -
Speedy dry			\$ 150	\$ -
			\$ 16,010	\$ 8,240

Line Item Narrative

Other Sup - Other: Specialized firefighting supplies such as firefighting foams, absorbents and specialized batteries. Added this year is the knox box system which is in need of updating.

The Key Secure Master Key Retention equipment will more securely safeguard our Knox Box master keys, along with providing a recordable audit trail of key removal date, time and personnel who authorized removal. The Key Secure software and cable is necessary to key in security codes into the master key retention system and to download data collected by the system for its audit trail.





Fire

Line Items		Last Year	Dept. Request	Manager Request
MV Sup - Tires/Tube/Chain	Total	13,275	13,275	13,275
MV Sup - Gas & Oil	Total	11,250	14,500	11,250

Estimated Detail of MV Sup - Tires/Tube/Chain

Actual expenses may vary according to changing circumstances

MV Sup - Tires/Tube/Chain	Qty		Dept. Request		anager equest
E315 Platoon Chief's Vehicle	2	\$	310	\$	310
Engine 1 (spare apparatus)	0	\$	-	\$	-
Engine 2	6	\$	2,500	\$	2,500
Engine 3	6	\$	2,755	\$	2,755
Engine 5	6	\$	2,755	\$	2,755
Mounting Fee (\$18/tire)	30	\$	540	\$	540
Rescue 1	0	\$	-	\$	-
Tower 1	6	\$	4,055	\$	4,055
Unit 316	0	\$	-	\$	-
Unit 317	2	\$	180	\$	180
Unit 322	2	\$	180	\$	180
		\$	13,275	\$	13,275

Estimated Detail of MV Sup - Gas & Oil

Actual expenses may vary according to changing circumstances


MV Sup - Gas & Oil	Price		Price Usage Gallons		Dept. equest	Manager Request	
Gasoline	\$	2.90	5,000	\$	14,500	\$	11,250
				\$	14,500	\$	11,250

Line Item Narrative

MV Sup - Tires/Tube/Chain: Tires, mounting and balancing as well as road and flat tire response for all department vehicles. The budget figures above are based on a set of tires per year, per vehicle. A set of tires includes two front tires and four rear tires.

MV Sup - Gas&Oil: Gas usage for all department vehicles.







Line Items		Last Year	Dept. Request	Manager Request
Utilities - Water/Sewer	Total	5,348	5,260	5,260
Comm - Telephone	Total	5,800	7,184	6,606

Estimated Detail of Utilities - Water/Sewer

Actual expenses may vary according to changing circumstances

Utilities - Water/Sewer	Percent Increase	Estimated FY11 Expense	FY11 Cost		Manager Request
Water	0%				
Central Station		\$ 925.00	\$ -	\$ 925	5 \$ 925
E2 Station		\$ 210.00	\$ -	\$ 210) \$ 210
E5 Station		\$ 300.00	\$ -	\$ 300) \$ 300
Sewer	0%				
Central Station		\$ 2,600.00	\$ -	\$ 2,600	\$ 2,6 00
E2 Station		\$ 450.00	\$ -	\$ 450	\$ 450
E5 Station		\$ 775.00	\$ -	\$ 775	5 \$ 775
				\$ 5,260	\$ 5,260

Estimated Detail of Comm - Telephone


Actual expenses may vary according to changing circumstances

Comm - Telephone		Qty		Dept. Request		inager equest
Air Cards Cell Phones Long Distance Charges Telephone Line Charges	Note: Aircards will be used for only 315, each pumper, and Tower 1; all others will be discontinued. We also will be switching phone lines to Voice over IP, causing a significant savings.		\$ \$ \$ \$	4,044 2,340 400 400 7,184	\$ \$ \$ \$	3,466 2,340 400 400 6,606

Line Item Narrative

Utilities - Water/Sewer: No rate increases.

Comm - Telephone: Communication services such as long distance phone charges, four cell phones and one pager, as well as the mobile data terminals (MDT's) air cards that were paid for under a grant in previous years. These are the conduits that the mobile data terminals (MDT's) utilize to contact the communications center and access the internet for real time information. Telephone line charges include Maine School & Library Fund, Maine Universal Fund, Federal Universal Fund and ConnectME for 9 lines located at Central Station, Engine 5 Station and Engine 2 Station. Each line is \$24 plus the above monthly fees.



Fire

Line Items	ms		Dept. Request	Manager Request
Utilities - Natural Gas	Total	5,209	5,495	5,495
Utilities - Electricity	Total	37,721	40,679	37,179

Estimated Detail of Utilities - Natural Gas

Actual expenses may vary according to changing circumstances										
Utilities - Natural Gas	Percent Increase		FY11 kpense	Inc	rease		Dept. equest		anager equest	
Natural Gas		5.5%	\$	5,209	\$	286	\$	5,495	\$	5,495
							\$	5,495	\$	5,495

Estimated Detail of Utilities - Electricity

Actual expenses may vary according to changing circumstances

Utilities - Electricity	Percent Increase	FY11 Expense		Increase		Dept. Request		anager equest
Central Station	5.0%	\$	30,000	\$	1,500	\$	31,500	\$ 28,000
E2 Station		\$	2,048	\$	102	\$	2,150	\$ 2,150
E5 Station		\$	6,694	\$	335	\$	7,029	\$ 7,029
						\$	40,679	\$ 37,179

Line Item Narrative

Utilities - Natural Gas: Natural gas for Engine Two (New Auburn) station boiler and stove.

Utilities - Electricity: This account covers expenses for all three stations.



Fire

Line Items		Last Year	Dept. Request	Manager Request
Utilities - Bottled Gas	Total	847	847	847
Utilities - Heating Fuel	Total	15,312	19,536	19,536
Utilities - Diesel	Total	53,360	71,300	71,300
Estimated Datail of Utilities Dataled Cas				

Estimated Detail of Utilities - Bottled Gas

Actual expenses may vary according to changing circumstances

Utilities - Bottled Gas)ept. quest	nager quest
Bottle LP Gas	\$ 847	\$ 847
	\$ 847	\$ 847

Estimated Detail of Utilities - Heating Fuel

Actual expenses may vary according to changing circumstances

Utilities - Heating Fuel	Price	Price/Gallon Gallons		Dept. Price/Gallon Gallons Request				Manager Request	
Engine 5Center Street	\$	2.96	6,600	\$	19,536	\$	19,536		
				\$	19,536	\$	19,536		

Estimated Detail of Utilities - Diesel

Actual expenses may vary according to changing circumstances

Utilities - Diesel	Price	Price/Gallon Ga		Price/Gallon Gallons		Dept. Request		Manager Request	
Central Station	\$	3.10	23,000	\$	71,300	\$ 71,300			
				\$	71,300	\$ 71,300			

Line Item Narrative

Utilities - Bottled Gas: This account covers expenses for stove at Central Station. We're not seeing any appreciable increase in bottled gas; we are flat funding this line item.

Utilities - Heating Fuel: Heating fuel for Engine Five Station on Center Street.

Utilities - Diesel: This account covers expenses to operate vehicles and equipment, and heating Central Station.





Line Items		Last Year	Dept. Request	Manager Request
Repairs - Buildings	Total	17,810	19,635	17,235

Estimated Detail of Repairs - Buildings

Actual expenses may vary according to changing circumstances

Repairs - Buildings	Dept. equest	anager equest
Annual Boiler Certificates	\$ 390	\$ 390
Ant Extermination	\$ 775	\$ 775
Diesel Exhaust Repairs & Maintenance	\$ 1,000	\$ 1,000
Light Replacement & Repairs	\$ 700	\$ 700
Misc Repairs & Maintenance to Boilers/General Plumbing	\$ 8,500	\$ 7,500
Overhead Door Repairs & Maintenance	\$ 1,530	\$ 1,530
Point-of-Use Water Heater	\$ 200	\$ 200
Repairs to Driveways	\$ 1,000	\$ 1,000
Repairs to Roof	\$ 1,000	\$ 1,000
Repairs to Underground Tanks	\$ 2,400	\$ 1,000
Repairs - Training Building		
Misc Repairs & Maintenance (plywood, pallets, nails, etc.)	\$ 500	\$ 500
Repair Burn Room Walls	\$ 400	\$ 400
Repair Roof	\$ 500	\$ 500
Repair to Escape Prop	\$ 400	\$ 400
Replace Broken Windows	\$ 340	\$ 340
	\$ 19,635	\$ 17,235

Line Item Narrative

Repairs - Building: Various repairs and general upkeep at the three fire stations plus training building, including cleaning and servicing of heating systems, repairs to overhead doors, roofs, driveways, plumbing and furniture.





Line Items		Last Year	Dept. Request	Manager Request
Repairs - Vehicles	Total	52,560	57,875	57,875

Estimated Detail of Repairs - Vehicles

Actual expenses	may vary according	to changing	circumstances
-----------------	--------------------	-------------	---------------

Repairs - Vehicles	FY09	FY10	Dept. equest	anager equest
BC #315 Vehicle Repair (2004 Ford Excursion)	\$ 1,637	\$ 625	\$ 1,500	\$ 1,500
Engine 1 Vehicle Repair (1988 E-One Centry)	\$ 2,008	\$ 2,400	\$ 3,000	\$ 3,000
Engine 2 Vehicle Repair (1999 American LaFrance Eagle)	\$ 6,022	\$ 8,050	\$ 8,200	\$ 8,200
Engine 3 Vehicle Repair (2006 E-One Cylone II)	\$ 7,202	\$ 10,625	\$ 6,675	\$ 6,675
Engine 5 Vehicle Repair (2008 E-One Cylcone)	\$ 5,337	\$ 6,675	\$ 7,000	\$ 7,000
General Vehicle Repair	\$ 835	\$ 775	\$ 1,000	\$ 1,000
Pickup Truck #322 Vehicle Repair (1999 F-150)	\$ 1,742	\$ 500	\$ 1,500	\$ 1,500
Pump Certification Repairs			\$ 3,000	\$ 3,000
Rescue 1 Vehicle Repair (2000 GMC C7500)	\$ 5,413	\$ 350	\$ 1,000	\$ 1,000
Tower 1 Vehicle Repair (2003 KME LoPro Prowler)	\$ 17,086	\$ 23,425	\$ 24,000	\$ 24,000
Utility Truck #317 Vehicle Repair (1991 Ford F-150)	\$ 867	\$ 300	\$ 1,000	\$ 1,000
	\$ 48,149	\$ 53,725	\$ 57,875	\$ 57,875

Line Item Narrative

Repairs - Vehicle: See Above. Vehicle repairs not performed by fire department staff including repairs to 9 department vehicles, a boat, motor and trailer. Pump certification repairs were added this year since repairs will now be done by an outside vendor.





Line Items		Last Year	1	
Repairs - Equipment	Total	17,548	33,459	22,663


Estimated Detail of Repairs - Equipment

Repairs - Equipment	Note: Gas Meter calibration occurs every 3 months. There	Dept. equest	anager equest
Breathing Air Cascade Repair	is an \$1,880 reimbursement	\$ 1,510	\$ 1,510
Fire Extinguisher Maintenance and Repairs	from the City of Lewiston for	\$ 2,000	\$ 1,500
Flow Testing	sharing this expense.	\$ 2,500	\$ 2,500
Ground Ladder Testing		\$ 1,575	\$ 1,575
Hydro Testing		\$ 1,000	\$ 1,000
Knox Box Repairs	Note: In FY11, 25 new	\$ 150	\$ 150
Lawn Mower and Chain Saw Repairs	SCBA's were purchased for	\$ 1,075	\$ 500
Miscellaneous	\$158,540 with Homeland	\$ 650	\$ 200
Repair of Battery Packs and Gas Meters	Security Grant Funds.	\$ 3,760	\$ 2,200
Repairs to hydraulic extrication tools	However, maintentance	\$ 1,028	\$ 1,028
SCBA	equipment for units were not	\$ 17,461	\$ 10,000
Smoke Machine Repairs		\$ 500	\$ 250
Tool Mounting Hardward		\$ 250	\$ 250
		\$ 33,459	\$ 22,663
Line Item Narrative			

Actual expenses may vary according to changing circumstances

Repairs - Equipment: See Above. Repairs and/or parts to nozzles, couplings, adaptors, CO, H2, O2 combustible gas meter sensors, batteries and calibration as required, as well as maintenance of the breathing air cascade system shared with Lewiston Fire Department. A few examples include maintenance and repairs of fire extinguishers, breathing air cascade repairs, repair of battery packs and gas meters for calibration, self-contained breathing devices repair, tool mounting hardware, lawn mower and chain saw repairs, and repairs to the hydraulic extrication tools.

Auburn Fire currently has 7 firefighters trained in field repair of our SCOTT Self-Contained Breathing Apparatus. These types of field repairs done by our personnel save us \$75/hr bench costs, not to mention the out of service time if we had to ship them off. Also required is hydrostatic cylinder tests required by DOT and flow tests to verify units are performing as per specifications. Hydrostatic and flow tests must still be done by an outside agency but all other repairs are done by our trained personnel. Both off site issues and inventory for maintenance done by our personnel are included in this budget.





Fire

Line Items		Last Year	Dept. Request	Manager Request
Repairs - Radio Equipment	Total	6,399	6,370	6,050
Repairs - Maintenance Contract	Total	14,715	14,715	14,715

Estimated Detail of Repairs - Radio Equipment

Actual expenses may vary according to changing circumstances

Repairs - Radio Equipment	Qty	Dept. equest	anager equest
Antennas		\$ 250	\$ 250
Belt Clips	10	\$ 140	\$ -
Carry Holders	5	\$ 80	\$ -
Communications in 315 (Incident Command Vehicle)			
Hands-free Bluetooth Cell Adapter	1	\$ 100	\$ -
Headset Repairs		\$ 500	\$ 500
Headsets (Four on each truck)	6	\$ 1,650	\$ 1,650
Hygiene Kits	5	\$ 550	\$ 550
Radio Batteries	10	\$ 1,000	\$ 1,000
Radio Repairs (reprogramming/tune-up)		\$ 1,500	\$ 1,500
Speaker microphones	6	\$ 600	\$ 600
		\$ 6,370	\$ 6,050

Estimated Detail of Repairs - Maintenance Contract

Actual expenses may vary according to changing circumstances

Repairs - Maintenance Contract	Dept. Request		Manager Request	
Air Quality Testing for SCBA Fill Station (Air Tech)	\$	1,760	\$	1,760
Fire Extinguishers (AAA Fire)	\$	1,700	\$	1,700
Heart Defibrillators (Physio Controls)	\$	5,600	\$	5,600
Hoist Wench (Konecranes)	\$	250	\$	250
Ladder Certification on Tower Truck (Greenwood)	\$	1,100	\$	1,100
Portable Radios (City of Lewiston)	\$	1,800	\$	1,800
Pump Certification (Northeast Apparatus)	\$	1,500	\$	1,500
Service Contract for Lifepack 12 (Physio Controls)	\$	1,005	\$	1,005
	\$	14,715	\$	14,715

Line Item Narrative

Repairs - Radio Equipment: Installation and repairs to mobile and portable radio equipment. There are 19 mobile radios, 26 portable radios and 22 FireCom headsets in the department. The communications for Vehicle 315 are for a wireless headset and bluetooth cell phone adapter for the Incident Commanders so that they may be able to adjust location and remain hands free.

Repairs Maintenance Contract: We are not aware of any increases for the above at this time.





Line Items		Last Year	Dept. Request	Manager Request
Training & Tuition	Total	14,225	53,900	22,080
Comm - Postage	Total	600	600	600

Estimated Detail of Training & Tuition

Actual expenses may vary according to	o changing circumstances
---------------------------------------	--------------------------

Training & Tuition	Qty	Dept. Request		Manager Request	
Accreditation Training	2	\$	5,000	\$ 4,000	
ACLS Class - 2 yr renewal	6	\$	1,200	\$ 1,200	
Boat Rescue Program - Outside Instructor		\$	7,500	\$ -	
CEU Subscription		\$	2,400	\$ -	
EMS Licensure Courses	4	\$	18,600	\$ 9,330	
Fire Instructor Class	4	\$	3,000	\$ 1,500	
Fire Leadership Course	1	\$	3,500	\$ 3,500	
Fire Officer Academy	6	\$	4,500	\$ 1,500	
Outside Classes/Conferences/Seminars		\$	1,500	\$ -	
PALS Class - 2 yr renewal	6	\$	1,200	\$ -	
PEPP Class - 2 yr renewal	7	\$	1,400	\$ -	
PHTLS Class - 4 yr renewal	12	\$	2,100	\$ 1,050	
Rapid Intervention Team Training		\$	2,000	\$ -	
		\$	53,900	\$ 22,080	

Estimated Detail of Comm - Postage

Actual expenses may vary according to changing circumstances

Comm - Postage	Dep Requ		anager equest
Postage	\$	600	\$ 600
	\$	600	\$ 600


Line Item Narrative

Training & Tuition: Funds the costs of tuition reimbursement. As specified in the collective bargaining agreement, firefighters receive full reimbursement for all pre-approved fire related and EMS courses and textbooks. Training is one of the most effective ways to improve safety. It includes training for professional development, arson investigation, code enforcement, juvenile fire setter training, Maine Fire and Education courses, National Fire Academy, fire technology and various command classes. Current costs go as high as \$5,000 per student for EMS licensure courses. The fire department currently has 13 paramedics and a total of 57 EMT's. We are seeing increased needs and requests for increase in EMS licensure levels and other kinds of professional development along with required Continued Education credits for relicensure program. A subscription to CEU (Continued Education Units) solutions for all EMS personnel to maintain their licenses with mandatory CEU categories is \$2,400.

Comm - Postage: Cost of postage for correspondence as well as postage for mailing packages containing gear and equipment.

Last

Dept.



Manager

1869 MAINE	Fire

Line Items		Year	Request	Request
Travel-Seminar Costs	Total	500	1,200	500
Dues & Subscriptions	Total	2,955	3,555	3,555

Estimated Detail of Travel-Seminar Costs

Actual expenses may vary according to changing circumstances

Travel-Seminar Costs	Dept. Request	Manager Request
Travel Costs	\$ 1,2 00	\$ 500
	\$ 1,200	\$ 500

Estimated Detail of Dues & Subscriptions

Actual expenses may vary according to changing circumstances

Dues & Subscriptions	Dept. equest	anager equest
Accreditation Fee	\$ 525	\$ 525
CLIA Lab Fees (For blood drawing & testing of patients at med calls)	\$ 150	\$ 150
Emergency Medical State of Maine Service License	\$ 220	\$ 220
IAAI	\$ 25	\$ 25
International Association of Fire Chiefs	\$ 400	\$ 400
Maine Fire Chiefs Association	\$ 300	\$ 300
National Fire Protection Association	\$ 1,025	\$ 1,025
Tri-County EMS	\$ 910	\$ 910
	\$ 3,555	\$ 3,555

Line Item Narrative

Travel - Seminar Costs: For reimbursement to staff for use of personal vehicle and various travel related expenses to attend seminars and conferences.

Dues & Subscriptions: Mandatory dues and fees of certifying agencies as well as membership in professional organizations. This provides the opportunity to associate with other professionals, share information and gain member assistance from those organizations. New to this line item is Accreditation Fees. Accreditation is a process to ensure that we are meeting industry best practices, providing superior services, and continually improving.



Fringe Benefits

Line Items		Last Year	Dept. Request	Manager Request
Health Insurance	Total	2,481,152	2,631,037	2,576,037
FICA/Medicare	Total	471,782	461,234	461,234

Estimated Detail of Health Insurance

Actual expenses ma	vary according to changing circumstance	es
Асции скрепзез ти	vary according to changing circumstance	63

Health Insurance	Rate	City Share	Employee Share	Health Ins.	Waivers	Dept. Request	Manager Request		
Non Union	I	I	1	\$ 741,013	\$ 74,880	\$ 815,893	\$ 815,893		
Police				\$ 445,880	\$ 70,478	\$ 516,358	\$ 516,358		
Fire				\$ 569,616	\$ 136,086	\$ 705,702	\$ 705,702		
Public Works				\$ 505,010	\$ 33,074	\$ 538,084	\$ 538,084		
OMC Wellness Program						\$ 55,000	\$ -		
	\checkmark	\checkmark	\checkmark			\$ 2,631,037	\$ 2,576,037		
Rates		85%	15%	Note	The Cityle of	omium is bass	dunce		
Single	\$ 681	\$ 619	\$ 109		: The City's propols; 50% ou		-		
Employee/Child	\$1,188	\$ 1,010	\$ 178		50% with all o	1 .			
Family	\$1,633	\$ 1,388	\$ 245	Association participants. This year our premiums increased 5% for calendar year					
)11.			

Estimated Detail of FICA/Medicare

Actual expenses may vary according to changing circumstances

FICA/Medicare		FICA	I	FICA OT	٨	ledicare	Ме	edicare OT	Dept. lequest	lanager lequest
Non Union		\$ 201,917	\$	10,000	\$	50,628	\$	10,000		
Police		\$ -			\$	33,424	\$	96,417		
Fire		\$ -			\$	38,481	\$	261,882		
Public Works		\$ 96,103	\$	160,058	\$	22,476	\$	160,058		
	-	\$ 298,020			\$	145,009			\$ 443,029	\$ 443,029
FICA Percentage	6.20%		\$	170,058					\$ 10,544	\$ 10,544
Medicare Percentage	1.45%						\$	528,357	\$ 7,661	\$ 7,661
									\$ 461,234	\$ 461,234

Line Item Narrative

Health Insurance: Our health provider is the Maine Municipal Association. In order to participate, the City must be a participating member, hence the membership fee in the Mayor & Council Budget. Employees who participate in the Health Promotion Plan pay 15% of the monthly insurance premiums. The City offers to pay a waiver to employees who opt out of the program in lieu of receiving a 3 month premium cashout. There are about 187 out of about 226 employees who participate.

FICA/ Medicare: See Above.



Fringe Benefits

Line Items		Last Year	Dept. Request	Manager Request
MSRS Retirement	Total	467,027	575,685	575,685
ICMA Retirement	Total	226,470	9,603	9,603

Estimated Detail of MSRS Retirement

Actual expenses may vary according to changing circumstances

MSRS Retirement	Debt	MSRS		ΟΤ		от		Dept. Request		1		lanager lequest
Non Union		\$ 82,148			\$	82,148	\$	82,148				
Police		\$ 154,180	\$	6,074	\$	160,254	\$	160,254				
Fire		\$ 177,715	\$	16,499	\$	194,214	\$	194,214				
Public Works		\$ 12,203			\$	12,203	\$	12,203				
Pension Obligation	\$ 126,866				\$	126,866	\$	126,866				
					\$	575,685	\$	575,685				

Estimated Detail of ICMA Retirement

Actual expenses may vary according to changing circumstances

ICMA Retirement		I	Rei	tirement	C	Overtime		Dept. equest		anager equest
Non Union		9	5	97,293	\$	-				
Police		9	5	-						
Fire		9	5	-						
Public Works		4	5	70,174	\$	160,058				
Employer Contribution	6%	_			\$	160,058	\$ \$	9,603 9,603	\$ \$	9,603 9,603

Line Item Narrative

MSRS: Maine State Retirement increased the employer's contribution from 3.5% to 4.4% for non-public safety employees and 5% to 6.3% for public safety employees.

ICMA Retirement: Employee contributions are generally matched equally by the City. This is in addition to Social Security.



Fringe Benefits

Line Items		Last Year	Dept. Request	Manager Request
City Pension	Total	195,000	180,000	180,000
Cafeteria Plan	Total	150,050	186,900	186,900

Estimated Detail of City Pension

Actual expenses may vary according to changing circumstances

City Pension	Dept. Request	Manager Request
Participants	\$ 180,000	\$ 180,000
	\$ 180,000	\$ 180,000

Estimated Detail of Cafeteria Plan

Actual expenses may vary according to changing circumstances

Cafeteria Plan	Dept. Request	Manager Request
Non Union	\$ 76,60	0 \$ 76,600
Police	\$ 47,75	0 \$ 47,750
Fire	\$ 33,15	0 \$ 33,150
Public Works	\$ 29,40	0 \$ 29,400
	\$ 186,90	0 \$ 186,900

Line Item Narrative

City Pension: This is a pre-existing retirement plan with 14 remaining participants. Eight spouses are paid \$1,200 per year for a total of \$9,600. Six employees are paid an average of \$13,200 per month with an additional increase as paid to current employees.

Cafeteria Plan: The City contributes between \$400 and \$950 annually, depending upon the bargaining unit to a bonafide IRS Cafeteria Benefit Plan. Employees contribute \$150 through payroll deduction.



Fringe Benefits

Line Items		Last Year	Dept. Request	Manager Request
Life Ins(Retirees)	Total	23,175	23,175	23,175
Salary Reserves	Total	382,398	161,990	197,295

Estimated Detail of Life Ins(Retirees)

Actual expenses may vary according to changing circumstances

 Life Ins(Retirees)
 Dept.
 Manager

 See Below.
 \$ 23,175
 \$ 23,175

 \$ 23,175
 \$ 23,175

 \$ 23,175
 \$ 23,175

Estimated Detail of Salary Reserves

Actual expenses may vary according to changing circumstances

Salary Reserves	Reti	rement	(COLA	Pe	rformance	Dept. equest	lanager equest
Non Union			\$	-	\$	35,305	\$ -	\$ 35,305
Police	\$	60,371	\$	6,448	\$	25,933	\$ 92,752	\$ 92,752
Fire			\$	-	\$	54,052	\$ 54,052	\$ 54,052
Public Works			\$	-	\$	15,186	\$ 15,186	\$ 15,186
	\$	60,371	\$	6,448	\$	130,476	\$ 161,990	\$ 197,295

Line Item Narrative

Life Insurance: Life Insurance is the annual payment on a term policy purchased for retirees. The final payment will be in FY 2014

Salary Reserves: This line item is used to allow the City to cash out employees upon retirement or resignation. It also funds the cost of what Cola or Performance allowance the City Council approves of.



General Assistance

		Last	Dept.	Manager
Line Items		Year	Request	Request
Regular Salaries	Total	65,948	67,927	67,927
Office Supplies	Total	100	100	100
Other Sup-Operating	Total	100	320	320
Training & Tuition	Total	100	150	150

Estimated Detail of Regular Salaries

Actual expenses may vary according to changing circumstances

Regular Salaries	Dept. Request		anager equest
Welfare Director	\$	53,771	\$ 53,771
Part Time Assistant	\$	14,156	\$ 14,156
	\$	67,927	\$ 67,927

Estimated Detail of Office Supplies

Actual expenses may vary according to changing circumstances

Office Supplies	ept. quest	nager quest
General Office Supplies	\$ 100	\$ 100
	\$ 100	\$ 100

Estimated Detail of Other Sup-Operating

Actual expenses may vary according to changing circumstances

Other Sup-Operating	Dept. Request		nager Juest
Vouchers	\$	320	\$ 320
	\$	320	\$ 320
Estimated Detail of Training & Tuition			

Actual expenses may vary according to changing circumstances

Training & Tuition	ept. Juest	nager quest
Professional Development	\$ 150	\$ 150
	\$ 150	\$ 150

Line Item Narrative

Salaries: Full time wages are charged to this line item.

Office Supplies: This account includes the cost of supplies such as file folders, paper.

Other Supplies-Operating: This account provides supplies for influenza clinics, lead screenings, and vouchers for the General Assistance program and for the cost of interpreters when needed as mandated by the Federal government.

Training & Tuition: This account includes the cost of tuition and fees for professional development.



General Assistance

Line Items		Last Year	Dept. Request	Manager Request
Travel-Mileage	Total	200	200	200
Travel-Seminar Costs	Total	200	200	200
Dues & Subscriptions	Total	60	60	60

Estimated Detail of Travel-Mileage

Actual expenses may vary according to changing circumstances

Travel-Mileage	Dept. Request	Manager Request
Personal Use of Vehicle	\$ 200	\$ 200
	\$ 200	\$ 200

Estimated Detail of Travel-Seminar Costs

Actual expenses may vary according to changing circumstances

Travel-Seminar Costs	Dept. Request	Manager Request
Registration Costs	\$ 200	\$ 200
	\$ 200	\$ 200

Estimated Detail of Dues & Subscriptions

Actual expenses may vary according to changing circumstances

Dues & Subscriptions	pt. uest	nager quest
See Below.	\$ 60	\$ 60
	\$ 60	\$ 60

Line Item Narrative

Travel & Mileage: This account covers the cost of reimbursement to staff for use of personal vehicles on City business.

Travel & Seminar Costs: This account covers the cost of the Maine Welfare Directors Association (MWDA) Spring Seminar and the MMA convention in the fall.

Dues & Subscriptions: This account includes the cost of subscriptions to publications and memberships in professional organizations. The memberships provide an opportunity to network with other professionals and utilize membership assistance as provided by the organizations.



General Assistance

Line Items		Last Year	Dept. Request	Manager Request
PA - Electrical	Total	6,510	5,200	5,200
PA - Medical	Total	2,220	680	680
PA - Burial	Total	1,790	1,790	1,790

Estimated Detail of PA - Electrical

Actual expenses may vary according to changing circumstances

PA - Electrical	Avg. Applicants	Avg	. Cost	Dept. equest	anager equest
Electricity Bills	80	\$	65	\$ 5,200	\$ 5,200
				\$ 5,200	\$ 5,200

Estimated Detail of PA - Medical

Actual expenses may vary according to changing circumstances

PA - Medical	Avg. Applicants	Avg	. Cost)ept. equest	inager equest
Medical Supplies	20	\$	34	\$ 680	\$ 680
				\$ 680	\$ 680

Estimated Detail of PA - Burial

Actual expenses may vary according to changing circumstances

PA - Burial	Avg. Applicants	Average Opening/ Cost Closing		· J	Dept. equest	anager equest	
Burials	2	\$	795	\$	200	\$ 1,790	\$ 1,790
						\$ 1,790	\$ 1,790

Line Item Narrative

Electricity: This account is used to assist eligible households whose income is insufficient to pay their electric bill. With the high cost of fuel, residents are forced to use alternative heat in order to keep warm. Electricity is the most convenient form of alternative heat.

Medical: This account provides medical supplies, prescriptions, over-the-counter medications and non-elective medical treatment to eligible persons.

Burials: This account is for burial / cremation costs when there is no liable relative or other resource able or available to pay. Included in such cost are the removal of the body from a local residence, casket, and a reasonable cost for overhead.



General Assistance

Line Items		Last Year	Dept. Request	Manager Request
PA - Fuel	Total	3,556	2,868	2,868
PA - Provisions	Total	1,188	1,188	1,188
PA - Rent	Total	67,760	79,926	70,000

Estimated Detail of PA - Fuel

Actual expenses may vary according to changing circumstances

PA - Fuel	Avg. Applicants	Avg. Cost		Avg. Cost		Dept. Request		Manager Request	
Heating Fuel	12	\$	239	\$	2,868	\$	2,868		
				\$	2,868	\$	2,868		

Estimated Detail of PA - Provisions

Actual expenses may vary according to changing circumstances

PA - Provisions	Avg. Applicants	Average Cost		Dept. Request		nnager equest
Food	18	\$	66	\$	1,188	\$ 1,188
				\$	1,188	\$ 1,188

Estimated Detail of PA - Rent

Actual expenses may vary according to changing circumstances

PA - Rent	Avg. Applicants	Average Cost		Dept. Request		anager equest
Rental Payments	346	\$	231	\$	79,926	\$ 70,000
				\$	79,926	\$ 70,000

Line Item Narrative

Fuel: This account funds the costs of heating, hot water and cooking fuel for eligible applicants. According to the Federal Regulations, Low Income Home Energy Programs (LiHEAP) cannot be considered as income when figuring a household budget, however; all applicants are referred to LiHEAP to apply for energy assistance. The increase is requested as a result of the increase in fuel prices and increase in number of applicants needing fuel assistance.

Provisions: This account is used to provide food for persons who are unable to provide for themselves or their dependents. According to the Federal Regulations, Food Stamps cannot be considered as income or taken into consideration when determining household income. Due to the mandated minimum standard of assistance under State Statutes and DHHS, this department is required to meet such standard as it increases each year. A small food pantry is maintained to help keep this line item down. The food pantry is supplied by employee donations.

Rent: This account is used to pay rent and sometimes mortgages for eligible households. Housing costs have escalated in the past years with the high cost of fuel, property maintenance and landlords unwilling to waive the security deposit or negotiate payment arrangements with tenants. General Assistance has a maximum on housing which helps keep the cost down, but makes it more challenging for clients to find housing within our guidelines.



General Assistance

Line Items		Last Year	Dept. Request	Manager Request
PA - Other	Total	2,520	3,128	3,128
Estimated Detail of PA - Other Actual expenses may vary ac	cording to chang	ing circumst	ances	
PA - Other	Avg. Applicants	Average Cost	Dept. Request	Manager Request
Miscellaneous	136	\$ 23	\$ 3,128 \$ 3,128	\$ 3,128 \$ 3,128

Line Item Narrative

Other: This is a miscellaneous category for items not covered under any other category of General Assistance. Examples include personal hygiene products, diapers and household supplies. To defer costs, our small food pantry is utilized for items to help individuals that are homeless or not eligible for other programs.



Human Resources

Line Items		Last Year	Dept. Request	Manager Request
Regular Salaries	Total	118,346	119,165	119,165
Other Sup-Operating	Total	2,000	1,500	1,500
PS - Emp Assist Program	Total	3,920	3,800	3,800

Estimated Detail of Regular Salaries

Actual expenses may vary according to changing circumstances

Regular Salaries	Dept. Request		anager equest
Human Resources Director	\$ 77,318	\$	77,318
Administrative Assistant	\$ 41,847	\$	41,847
	\$ 119,165	\$	119,165

Estimated Detail of Other Sup-Operating

Actual expenses may vary according to changing circumstances

Other Sup-Operating	Dept. Request		anager equest
PPE Equipment N95s (Pandemic Event)	\$ 1,5 00		\$ 1,500
	\$	1,500	\$ 1,500

Estimated Detail of PS - Emp Assist Program

Actual expenses may vary according to changing circumstances

PS - Emp Assist Program		Dept. equest	anager equest
Employee Assistance Program		\$ 3,800	\$ 3,800
		\$ 3,800	\$ 3,800
	Grant Offset		\$ 1,940
	Net Cost		\$ 1,860
Line Ken Newstine			

Line Item Narrative

Salaries: This account pays for the Human Resource Director and the Human Resource Assistant .

Purchased Services- General: This account is new and will be used to purchase PPE equipment.

Employee Assistance Program: This program assists employees who are experiencing personal problems so they can work to the best of their abilities. This program assists the employee or family members in identifying the problem and helping to address it. EAP provides confidential assessment and short-term counseling (up to 3 visits). Supervisors may also refer employees to the program if the employee exhibits behaviors which have a negative impact at work. The City receives a grant in the amount of \$1,940 from the Maine Municipal Employees Health Trust which reduces the amount that must be budgeted for this program. In addition to having an EAP Program to assist employees and their families through difficult times, the City is required to have an EAP to comply with Federal Department of Transportation (DOT) Substance Abuse Testing regulations for employees with Commercial Drivers Licenses (CDL's).



Human Resources

Line Items		Last Year	Dept. Request	Manager Request
PS - Drug Testing & Physicals	Total	5,156	4,434	4,218
PS - Testing	Total	1,500	1,500	1,500

Estimated Detail of PS - Drug Testing & Physicals

Actual expenses may vary according to changing circumstances

PS - Drug Testing & Physicals	Quantity		Quantity		Cost		Dept. Request		1		nager equest
Pre-employment Physicals (Admin)	8	\$	124	\$	992	\$	992				
DOT Random Drug Test	30	\$	61	\$	1,830	\$	1,830				
DOT Breath-Alcohol Tests	6	\$	39	\$	233	\$	233				
DOT Pre-Use CDL Tests	3	\$	61	\$	183	\$	183				
DOT Return-to-Work/Follow-up	8	\$	61	\$	488	\$	488				
Bloodborne Pathogens series	4	\$	177	\$	708	\$	708				
Random Drug Pool Annual Admin Fee	150			\$	-	\$	-				
				\$	4,434	\$	4,218				

Estimated Detail of PS - Testing

Actual expenses may vary according to changing circumstances

PS - Testing	Dept. Request		anager equest
Employee Testing	\$ 1,500	\$	1,500
	\$ 1,500	\$	1,500

Line Item Narrative

Drug Testing: The Department of Transportation (DOT) Substance Abuse testing regulations mandates drug and alcohol testing for all employees with Commercial Driver's Licenses (CDL). The City must test under certain situations: pre-employment, after certain types of motor vehicle accidents, promotions into positions requiring CDL's, random testing and follow-up testing after an employee receives a positive drug test. Annually, 50% of the employees are tested for drugs and 10% for alcohol. The account funds the administrative costs for an outside agency to administer the random drug pool, cost of drug collection and reporting of test results. Also included are pre-employment physicals and drug screening for new employees.

Employee Testing: This account covers the costs of professionally prepared written exams specifically designed for the Public Safety Departments. The Human Resource Department, in conjunction with the Police and Fire Chiefs, test candidates seeking to be promoted to a higher rank. Since the elimination of the Civil Service Commission from the City Charter, the Department has found less expensive alternatives to the testing process.



Human Resources

Line Items		Last Year	····	
Office Supplies	Total	200	200	200
Training & Tuition	Total	990	990	990
Advertising	Total	5,500	5,000	3,000

Estimated Detail of Office Supplies

Actual expenses may vary according to changing circumstances

Office Supplies	Dept. Request		Manager Request		
General Office Supplies	\$ 200	\$	200		
	\$ 200	\$	200		

Estimated Detail of Training & Tuition

Actual expenses may vary according to changing circumstances

Training & Tuition	Dept. Request		Manager Request		
Professional Development	\$ 990	\$	990		
	\$ 990	\$	990		

Estimated Detail of Advertising

Actual expenses may vary according to changing circumstances

Advertising	1		Manager Request		
Advertising for City-wide Employee Recruiting	\$ 5,000	\$	3,000		
	\$ 5,000	\$	3,000		

Line Item Narrative

Office Supplies: This account includes the cost of general office supplies including paper, folders, envelopes, labels and miscellaneous supplies.

Training & Tuition: This account includes the cost of tuition and fees for professional development. This line item accounts for the Human Resources and MMA Conventions, as well as the Personnel Labor Law Seminar.

Advertising: This account covers the cost of recruiting candidates for vacant positions. Advertisements may be done locally, statewide or nationally depending upon the type of position for which the City is recruiting. The Human Resources Department posts vacancies on the following websites: MMA, Maine Career Center, City of Auburn and targeted professional websites. This account also includes the subscription to JobsInMe.com.



Human Resources

		Last	Dept.	Manager	
Line Items		Year Request		Request	
Travel-Mileage	Total	300	300	300	
Travel-Seminar Costs	Total	450	450	450	
Dues & Subscriptions	Total	240	240	240	

Estimated Detail of Travel-Mileage

Actual expenses may vary according to changing circumstances

Travel-Mileage	Dept. Request	Manager Request	
Personal Use of Vehicle	\$ 300	\$ 300	
	\$ 300	\$ 300	

Estimated Detail of Travel-Seminar Costs

Actual expenses may vary according to changing circumstances

Travel-Seminar Costs	Dept. Request	Manager Request	
See Below	\$ 450	\$ 450	
	\$ 450	\$ 450	

Estimated Detail of Dues & Subscriptions

Actual expenses may vary according to changing circumstances

Dues & Subscriptions	Dept. Request		Manager Request	
Professional Subscriptions	\$ 240	\$	240	
	\$ 240	\$	240	

Line Item Narrative

Travel & Mileage: This account covers the cost of reimbursement to staff for use of personal vehicles on City business.

Travel-Seminar Costs: This account covers travel expenses to an out–of-state technology conference and a human resources convention for the staff, including mileage, meals and lodging.

Dues & Subscriptions: This account includes the cost of subscriptions to publications and memberships in professional organizations. The memberships provide an opportunity to network with other professionals and utilize membership assistance provided by the organizations.



Line Items		Last Year	Dept. Request	Manager Request
Regular Salaries	Total	149,926	172,199	172,199
Longevity Bonus	Total	-	-	-
PS - General	Total	10,400	10,400	10,400

Estimated Detail of Regular Salaries

Actual expenses may vary according to changing circumstances

Regular Salaries	Dept. Request		lanager equest
ICT Manager	\$ 67,100	\$	67,100
Geospatial Database Manager	\$ 45,000	\$	45,000
Network Administrator	\$ 60,099	\$	60,099
	\$ 172,199	\$	172,199

Estimated Detail of Longevity Bonus

Actual expenses may vary according to changing circumstances

Longevity Bonus	Dept. Request	Manager Request
Longevity	\$ -	\$ -
	\$ -	\$ -

Estimated Detail of PS - General

Actual expenses may vary according to changing circumstances

PS - General	Dept. equest	anager equest
Communication Consulting (Central Maine Communication / Oxford Networks)	\$ 3,000	\$ 3,000
Domain Name Registry	\$ 400	\$ 400
Network Consulting (Downeast Networks)	\$ 7,000	\$ 7,000
	\$ 10,400	\$ 10,400

Line Item Narrative

Salaries: See Above.

Longevity Bonus: Longevity bonuses are awarded to non-union employees who have reached the 7, 15 and 25 years of service milestones. Upon these anniversary dates, employees are awarded \$300, \$400 and \$500 respectively. One Asset Technology employee is eligible for the 15 years of service bonus.

PS General: This account is used when there is a need to augment City staff, on a short-term, project-specific basis. It pays for outside consultants on a time and materials basis to ensure our phone system and network remain active and functional.

Dept.

Request

12.000

12,000

\$

\$

Manager

Request

12.000

12,000

\$

\$



Line Items		Last Year	Dept. Request	Manager Request
Other Sup - Operating	Total	8,340	8,400	8,400
Other Sup - Computer Hardware	Total	12,000	12,000	12,000
Repairs - Equipment	Total	3,000	3,000	3,000
Estimated Detail of Other Sup - Operating				
Actual expenses may vary acc	ording to chang	ng circumst	ances	

Other Sup - Operating	Dept. equest	anager equest
Toner, Ink, Accessory Computer Needs	\$ 8,400	\$ 8,400
	\$ 8,400	\$ 8,400

Estimated Detail of Other Sup - Computer Hardware

Longevity Bonus

Other Sup - Computer Hardware

PC Replacements

Estimated Detail of Repairs - Equipment

Actual expenses may vary according to changing circumstances

Repairs - Equipment	Dept. Request		anager equest
Equipment Repair	\$	3,000	\$ 3,000
	\$	3,000	\$ 3,000

Line Item Narrative

Other Supplies - Operating: This account funds the cost of computer supplies (blank CDs, DVDs) and printer supplies (ink, toner) for all City Departments. Small computer peripherals (mice, keyboards) are also purchased through this account.

Other Supplies - Computer Hardware: This account funds acquisition and replacement of computers, printers, and other information technology equipment for all departments.

Equipment Repair: This account funds repairs to printers, computers and network devices. Printers are typically repaired by vendors such as IKON or Spillers, and the balance of this account is applied to our in-house repairs.



Line Items		Last Year	Dept. Request	Manager Request
Training & Tuition	Total	2,950	600	600
Travel-Mileage	Total	350	350	350
Travel-Seminar Costs	Total	450	2,269	2,269

Estimated Detail of Training & Tuition

Actual expenses may vary according to changing circumstances

Training & Tuition	Dept. Request		nager quest
Crystal Report Online Training	\$ 600	\$	600
	\$ 600	\$	600
Estimated Detail of Travel-Mileage			

Actual expenses may vary according to changing circumstances

Travel-Mileage	ept. quest	nager quest
Reimbursement For Personal Vehicles	\$ 350	\$ 350
	\$ 350	\$ 350

Estimated Detail of Travel-Seminar Costs

Actual expenses may vary according to changing circumstances

Travel-Seminar Costs	Dept. Request		Manager Request	
EnerGov	\$	1,135	\$	1,135
NEARC	\$	1,134	\$	1,134
	\$	2,269	\$	2,269

Line Item Narrative

Training & Tuition: The City has new staff, new software, and new software updates that we will need outside instruction. These classes provide assurance that we are making the most of our investment. This training also includes our project of creating mirror servers with Lewiston and vice versa for backups.

Travel Mileage: This account reimburses department personnel when they use personal vehicles for job related activities when municipal vehicles are not available.

Travel, Seminar Costs: This account funds travel, lodging, and entrance fees for staff to attend industry conferences, which helps them maintain their proficiency. This year, staff will be attending the NorthEast ARC user conference (NEARC) in Sarasota Springs, NY, and traveling to Atlanta for enerGov training.



Line Items		Last Year	Dept. Request	Manager Request
Computer Software	Total	9,000	9,175	9,175
Software Licensing	Total	125,800	142,665	142,665

Estimated Detail of Computer Software

Actual expenses may vary according to changing circumstances

Computer Software	Copies	Dept. Request		nager quest
MUNIS seats	unlimited	\$	5,775	\$ 5,775
VmWare Vsphere		\$	3,400	\$ 3,400
		\$	9,175	\$ 9,175

Estimated Detail of Software Licensing

Actual expenses may vary according to changing circumstances
--

Software Licensing		FY10 FY		FY11		Dept. Request		lanager lequest
Auto Desk Subscription	\$	-	\$	-	\$	200	\$	200
CopLogic	\$	-	\$	-	\$	5,450	\$	5,450
EnerGov (Permitting, Planning and Licensing)	\$	-	\$	16,000	\$	18,400	\$	18,400
ESRI (GIS Software)	\$	16,500	\$	21,000	\$	18,000	\$	18,000
Gba (Asset Management)	\$	8,160	\$	9,000	\$	9,500	\$	9,500
Gba (Licenses)	\$	-	\$	-	\$	4,000	\$	4,000
IMC (Public Saftey for Fire and Police)	\$	15,000	\$	19,000	\$	19,000	\$	19,000
MUNIS (Financials, Purchasing, Budgeting)	\$	43,000	\$	46,100	\$	53,015	\$	53,015
Patriot (Computer-Aided Mass Appraisal)	\$	12,000	\$	12,000	\$	13,800	\$	13,800
Symantic (Anti-Virus)	\$	1,400	\$	1,400	\$	-	\$	-
Website Hosting	\$	1,300	\$	1,300	\$	1,300	\$	1,300
	\$	97,360	\$	125,800	\$	142,665	\$	142,665

Line Item Narrative

Computer Software: This account includes the costs of new software or software updates. Increasing our MUNIS license seats will allow more staff to work in MUNIS concurrently. VMWare is the software application that we are using to virtualize our servers. This will allow us to complete this project.

Software Licensing: This account funds annual licensing fees associated with our major applications. This year reflects the Energov software coming online , and increases in MUNIS , Autodesk Subscription contract and IMC. We have been able to decrease our licensing fees to ESRI by re-evaluating some of our process and distributing some of the fees to outside agencies. We have added the Police Department's CopLogic software, and dropped Symantec's Anti-virus software.



Intergovernmental

Line Items		Last Year	Dept. Request	Manager Request
All Groups	Total	\$ 1,731,459	1,783,463	1,755,219

Estimated Detail of All Groups

Actual expenses may vary according to changing circumstances

All Intergovernmental Groups		Last Year	I	Dept. Request		lanager lequest
Aub-Lew Airport		\$ 139,250	\$	106,750	\$	106,750
EMA		\$ 6,760	\$	5,806	\$	2,903
LA Arts		\$ 20,161	\$	24,300	\$	20,160
LAEGC		\$ 167,487	\$	167,487	\$	160,687
Lew-Aub 911		\$ 927,500	\$	978,347	\$	968,347
Lew-Aub Transit		\$ 176,362	\$	212,180	\$	207,779
Tax Sharing	(See Following Page For Breakdown)	\$ 293,939	\$	288,593	\$	288,593
		\$ 1,731,459	\$	1,783,463	\$	1,755,219

Line Item Narrative

Intergovernmental: This account is a matter of Council Policy. Councilors and staff alike participate on these boards.

LATC: Last year LATC introduced Saturday service and this year's proposal includes continuing that service.



Intergovernmental

Line Items		Last Year	Dept. Request	Manager Request
Tax Sharing	Total	293,939	288,593	288,593

Estimated Detail of Tax Sharing

Actual expenses may vary according to changing circumstances

Tax Sharing	\$ 19.30	Valuation	Total Tax Revenue	Auburn's Share	Lewiston's Share	Dept. Request	Manager Request
Airport Industrial Park Ta	<u>ixes</u>						
Real Estate Value		\$ 20,036,200	\$ 386,699				
Personal Property Tax		\$ 4,490,100	\$ 86,659	_			
			\$ 473,358	\$ 307,682	\$ 165,675	\$ 165,675	\$ 165,675
Airport Excise Taxes							
Aircraft			\$ 5,000				
Vehicle			\$ 50,000	_			
			\$ 55,000	\$ 22,000	\$ 13,750	\$ 13,750	\$ 13,750
Retained by A-L Airport		35%	\$ 19,250				
<u>Railroad</u>							
St. Lawerent & Atlantic		\$ 1,086,500	\$ 20,969	•			
			\$ 20,969	\$ 17,300	\$ 3,670	\$ 3,670	\$ 3,670
<u>Spin-off Area</u>		\$ 17,912,100	\$ 345,704	-			
			\$ 345,704	\$ 285,205	\$ 60,498	\$ 60,498	\$ 60,498
		Totals	\$ 895,031	\$ 632,188	\$ 243,593		
				71%	27%		
<u>Monty Hydro</u>							
Income from Lewiston			\$ -	\$ 158,362			
Expenses Due to Lewiston	n				\$ 45,000	\$ 45,000	\$ 45,000
Total Due Lewiston					\$ 288,593	\$ 288,593	\$ 288,593
Line Item Narrative						_	

Airport Industrial Park Formula: Auburn retains 30%, and shares remainder 50/50 with Lewiston.

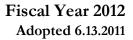
Airport Excise Formula: Auburn retains 40%, Airport retains 35%, Lewiston 25%.

Railroad Formula: Auburn retains 30%, and shares the remainder in a 75/25 split with Lewiston, which recives the 25%.

Spin-off Industrial Area Formula: Auburn retains 82.5%, and Lewiston is given 17%.

Monty Hydro: The City of Lewiston shares the Monty Hydro property taxes with Auburn, at 17.5%. The Monty Hydro project is valued at **\$35,628,050**. The City of Lewiston retains **\$912,078** and Auburn's share is approximately **\$158,362**. In terms of program revenues, the Monty Hydro facility does not generate enough electricity to produce enough revenues to generate a profit. So therefore, the cities of Auburn and Lewiston must share in the expense of maintaining the facility. To compensate for this operating loss, Auburn returnd **\$41,070** to the City of Lewiston.





Legal



Line Items		Last Year	Dept. Request	Manager Request
PS-Legal	Total	73,000	72,000	72,000

Estimated Detail of PS-Legal

Actual expenses may vary according to changing circumstances

PS-Legal	FY 08	FY 09	FY 10	Contract Expires	Dept Reque		Manager Request
Legal Services		I					
Fire Negotiations				12/31/2011			,
Other					\$ 30,0	000 \$	30,000
Police Command				6/30/2011	\$ 10,0	000 \$	5 10,000
Police Patrol	\checkmark	\checkmark	\checkmark	6/30/2011	\$ 10,0	000 \$	5 10,000
Public Works Union	·	•		6/30/2011	\$ 10,0	000 \$	5 10,000
	\$ 77,800	\$ 76,233	\$ 61,750		\$ 72,0	000 \$	5 72,000
Local & Non-local Legal Represe Linnell Choate & Webber Brann & Issacson Skelton	ntation		FY10/FY11 22,222.75 45,528.67 1,686.08 69,437.50				
Jensen Baird			8,336.60				
Bernstein			24,351.70				
Pierce Atwood			6,124.82				
			38,813.12				

Line Item Narrative

Legal: Legal representation resulting from claims made upon the city is determined by the insurance companies. When the City hires legal representation, it's largely based upon the type of legal representation required. For example, it may be land use, personnel, board of appeals, real estate, general, etc. For the past 18 months we've spent \$69,437 in local attorney fees and \$38,813 from non-local. The non-local fees are represented by legal representation secured years ago; for instance, the Great Falls litigation. The City has hired Jensen Baird, who happens to have attorneys experienced in commercial abatement claims.

For reference, one collective bargaining arbitration recently cost the City over \$12,000 in just legal representation.



Mayor & Council

Line Items		Last Year	Dept. Request	Manager Request
Regular Salaries	Total	16,600	16,600	16,600
PS - General Office Supplies	Total Total	28,000 250	33,000 250	28,000 250

Estimated Detail of Regular Salaries

Actual expenses may vary according to changing circumstances

Regular Salaries		Dept. Request	anager equest
Mayor	Mayor	\$ 4,000	\$ 4,000
City Councilors	Wards 1-5	\$ 12,600	\$ 12,600
		\$ 16,600	\$ 16,600

Estimated Detail of PS - General

Actual expenses may vary according to changing circumstances

PS - General	Dept. equest	anager equest
Community Event Registation (LAEGC, Chamber, ABA)	\$ 2,000	\$ 2,000
Annual City Audit	\$ 24,000	\$ 24,000
Community/Employee Recognition	\$ 3,500	\$ 1,000
Council Dinners, Chamber Breakfasts, Water, etc.	\$ 3,500	\$ 1,000
	\$ 33,000	\$ 28,000

Estimated Detail of Office Supplies

Actual expenses may vary according to changing circumstances

Office Supplies	Dept. Request		nager equest
General Office Supplies	\$	250	\$ 250
	\$	250	\$ 250

Line Item Narrative

Regular Salaries: Established by Charter.

Purchases Services General: This account includes the cost of the annual audit and for the Mayor and Council to attend community events, give community and employee recognition, send flowers, cards, and certificates, etc.

Office Supplies: This account is used to charge items to such as paper, printer cartridges, etc.



Mayor & Council

Line Items		Last Year	Dept. Request	Manager Request
			104000	100000
Travel-Mileage	Total	100	250	100
Dues & Subscriptions	Total	48,390	48,390	48,390
Joint Services	Total	10,000	-	-

Estimated Detail of Travel-Mileage

Actual expenses may vary according to changing circumstances

Travel-Mileage	De Req	ept. uest	nager quest
Mileage Reimbursement for Mayor and Councilors	\$	250	\$ 100
	\$	250	\$ 100

Estimated Detail of Dues & Subscriptions

Actual expenses may vary according to changing circumstances

Dues & Subscriptions	Dept. Request		anager equest
AVCOG	\$ 25,000	\$	25,000
L/A Chamber of Commerce	\$ 1,200	\$	1,200
Maine Development Foundation	\$ 350	\$	350
Maine Municipal Association	\$ 21,840	\$	21,840
Maine Real Estate Development Association	\$ -	\$	-
Maine Service Centers	\$ -	\$	-
National League of Cities	\$ -	\$	-
	\$ 48,390	\$	48,390

Estimated Detail of Joint Services

Actual expenses may vary according to changing circumstances

Joint Services	ept. quest	nager quest
Public Safety Deparment Task Force	\$ -	\$ -
	\$ -	\$ -
Line Item Narrative		

Travel & Mileage: This account is used for mileage reimbursement.

Dues & Subscriptions: These organizations are support services to our City, whether it be transportation, business, lobbying, resources, training, or representation.

Joint Services: This account was used to fund the Public Safety Department Task Force Study.



Parks & Recreation

Line Items		Last Year	Dept. Request	Manager Request
Regular Salaries	Total	406,560	424,665	395,023
Sal-Parks Part-Time	Total	55,200	55,200	50,200

Estimated Detail of Regular Salaries

Actual expenses may vary according to changing circumstances

Regular Salaries	Staff	Arena		Arena R		Arena Recreation		Dept. Request		lanager lequest
Parks & Recreation Director	1	\$	9,450	\$	53,550	\$	63,000	\$ 63,000		
Administrative Assistant	1	\$	1,994	\$	37,881	\$	39,875	\$ 39,875		
Board Meeting Attendence				\$	185	\$	185	\$ -		
Building Maintenance Technician	1			\$	33,563	\$	33,563	\$ 33,563		
Parks Maintenance Workers	6			\$	176,742	\$	176,742	\$ 147,285		
Parks Superintendent	1			\$	45,000	\$	45,000	\$ 45,000		
Recreation Program Leader	1			\$	35,700	\$	35,700	\$ 35,700		
Recreation Specialist	1			\$	30,600	\$	30,600	\$ 30,600		
	12	\$	11,444	\$	413,221	\$	424,665	\$ 395,023		

Estimated Detail of Sal-Parks Part-Time

Actual expenses may vary according to changing circumstances

Sal-Parks Part-Time	Rat	e of Pay	Weeks	Hours	Staff	Dept. equest	anager equest
Part-Time Staff	\$	10.00	20	40	4	\$ 32,000	1
	\$	10.00	10	20	2	\$ 4,000	
	\$	10.00	12	40	4	\$ 19,200	\mathbf{V}
						\$ 55,200	\$ 50,200

Line Item Narrative

Wages: This line item reflects an account change to reflect actual cost centers; recreation verses arena.

Part-Time Wages: This account includes staffing for the additional parks responsibilities for mowing medians and the Knight House maintenance.



3.4

Parks & Recreation

			Year	Request	Request
		Total	4,000	24,000	4,000
		Total	400	500	500
art-Time					
penses may	vary accord	ling to chang	ing circumst	ances	
Rate of Pay	Weeks	Hours	Staff	Dept. Staff Request	
\$ 10.00		2400	varies	\$ 24,000	\$ 4,000
				\$ 24,000	\$ 4,000
Bonus					
	Rate of Pay 10.00	enses may vary accord Rate of Pay Weeks 5 10.00 Bonus	Rate of Pay Weeks Hours 5 10.00 2400 Bonus	Rate of Pay Weeks Hours Staff 5 10.00 2400 varies	Denses may vary according to changing circumstancesRate of PayWeeksHoursStaffDept. Request510.002400varies\$ 24,000Bonus

	De	ept.	Ma	nager
Longevity Bonus	Req	uest	Re	quest
Employee Longevity	\$	500	\$	500
	\$	500	\$	500

Line Item Narrative

Salaries-Recreation Part Time: This account pays for part-time staff who are hired to supervise the building during program operation or other building usage.

Longevity: The longevity bonus is paid to non-union members at their 7 (\$300), 15 (\$400), and 25 (\$500) year anniversaries. Mike Bolduc is due for a longevity bonus in 2012 for 25 years.



Parks & Recreation

Line Items		Last Year	Dept. Request	Manager Request
Uniform Allowance	Total	2,800	2,800	2,800
OT - Regular	Total	7,949	8,020	8,020

Estimated Detail of Uniform Allowance

Actual expenses may vary according to changing circumstances

Uniform Allowance	Staff	Cost		Cost Dept. Request		anager equest
Work Related Clothing Allowance	8	\$	350	\$	2,800	\$ 2,800
				\$	2,800	\$ 2,800

Estimated Detail of OT - Regular

Actual expenses may vary according to changing circumstances

OT - Regular	ılar		Avg O/T Rate / HR		•		•		•		•						nager equest
Cemeteries/County	Jail Program Supervision	80	\$	21.50	\$	1,720	\$ 1,720										
Elections		15	\$	21.50	\$	323	\$ 323										
Miscellaneous		60	\$	21.50	\$	1,290	\$ 1,290										
Plowing	Note: There are 4,974 hours of	200	\$	21.50	\$	4,300	\$ 4,300										
Special Events	volunteer work the City receives from	18	\$	21.50	\$	387	\$ 387										
	the County Prisoner program,	373	-		\$	8,020	\$ 8,020										
	Catholic Charities of Maine, and the City's Workfare program.																

Line Item Narrative

Uniform Allowance: This account includes the cost of work-related clothing such as shirts, pants, work shoes, gloves, etc.

Overtime - Regular: This account is used for plowing snow in emergency parking areas, downtown sidewalks, the fire and police stations, the community center, public outdoor skating rinks, Auburn Hall, the library and the Mechanic's Row parking garage; and, also weekend trash removal, setting up and taking down voting booths for elections, cemetery maintenance, weekend field lining for tournaments and games, and city special events.



Parks & Recreation

Line Items		Last Year	Dept. Request	Manager Request
PS - General	Total	5,485	5,440	5,440
PS - Testing	Total	1,835	2,148	2,148

Estimated Detail of PS - General

Actual expenses may vary according to changing circumstances

PS - General	Dept. Request		anager equest
Dumping Permits	\$ 90	\$	90
Hazardous Chemicals/Reg. Inventory Fees	\$ 250	\$	250
Landscape Company Contract	\$ 5,000	\$	5,000
Maine DEP Tank Registration Fees	\$ 100	\$	100
	\$ 5,440	\$	5,440

Estimated Detail of PS - Testing

Actual expenses may vary according to changing circumstances

PS - Testing	Personnel	Т	est Cost	Dept. Request		anager equest
Hearing Tests	8	\$	35.00	\$	280	\$ 280
Physical Exams	10	\$	186.75	\$	1,868	\$ 1,868
				\$	2,148	\$ 2,148

Line Item Narrative

Purchased Services - General: See Above. This includes funding to maintain the Auburn Mall traffic areas. This price is an estimate based upon the company that has maintained the areas for the past two years. The amount includes chemicals, labor, and replacements.

Testing: This account includes the cost of physical exams and hearing tests for new full-time and seasonal employees. This account also funds the annual hearing tests for all existing parks staff.



Parks & Recreation

Line Items		Last Year	Dept. Request	Manager Request
Office Supplies	Total	1,000	1,500	1,500
Other Sup-Janitorial	Total	2,300	2,600	2,600

Estimated Detail of Office Supplies

Actual expenses may vary according to changing circumstances

Office Supplies	Dept. Request	Manager Request
General Supplies	\$ 1,500	\$ 1,5 00
	\$ 1,500	\$ 1,500

Estimated Detail of Other Sup-Janitorial

Actual expenses may vary according to changing circumstances

Other Sup-Janitorial	Dept. Request		Manager Request	
Bathroom spray	\$	100	\$	100
Brown hand towels	\$	200	\$	200
Cleaning Fluids for Bathrooms	\$	350	\$	350
Floor cleaner	\$	300	\$	300
Hand soap	\$	200	\$	200
Misc. items	\$	150	\$	150
Mops	\$	200	\$	200
Paper towels	\$	150	\$	150
Toilet tissue	\$	450	\$	450
Trash bags	\$	500	\$	500
	\$	2,600	\$	2,600

Line Item Narrative

Office Supplies: This account includes the cost of general office supplies including ink and masters for the duplicating machine, writing implements, staples, paper clips, envelopes, laminating supplies, binders, folders, etc. This does not include paper, which is purchased from program accounts.



Fiscal Year 2012 Adopted 6.13.2011

Parks & Recreation

Line Items		Last Year	Dept. Request	Manager Request
Other Sup - Maintenance	Total	4,000	6,500	6,500
Other Sup-Traffic Safety	Total	100	300	300

Estimated Detail of Other Sup - Maintenance

Actual expenses may vary according to changing circumstances

Other Sup - Maintenance		Dept. Request		-		nager equest
Benches	\$	2,400	\$	2,400		
FL Washer Battery	\$	175	\$	175		
Hand Tools (Shovels, Rakes, Brooms, Pruners)	\$	900	\$	900		
Hose	\$	125	\$	125		
Ice Melt	\$	650	\$	650		
Light Bulbs	\$	100	\$	100		
Mower Blades	\$	710	\$	710		
Paint	\$	400	\$	400		
Power Broom Brushes & Belts	\$	740	\$	740		
Trash Barrels	\$	300	\$	300		
	\$	6,500	\$	6,500		

Estimated Detail of Other Sup-Traffic Safety

Actual expenses may vary according to changing circumstances

Other Sup-Traffic Safety	Dept. Request		inager equest
Traffic Safety Devices	\$	300	\$ 300
	\$	300	\$ 300

Line Item Narrative

Other Supplies - Maintenance: This account includes the cost of maintenance supplies for buildings and parks including the community center and parks garage.

Other Supplies - Traffic Safety: This account includes the cost of traffic safety supplies such as reflective vests, cones, barriers, and signs. We purchase these items jointly with public works. The parks staff is often working beside the road and must wear protective gear.



Parks & Recreation

Line Items		Last Year	Dept. Request	Manager Request
				1
Other Sup-Safety Equipment	Total	300	600	600
Other Sup-Small Tools	Total	3,500	3,500	3,500
MV Sup-Tires/Tube/Chain	Total	1,248	1,500	1,500

Estimated Detail of Other Sup-Safety Equipment

Actual expenses may vary according to changing circumstances

Other Sup-Safety Equipment	Dept. Request		nager quest
Personal Protective Equipment	\$ 600	\$	600
	\$ 600	\$	600

Estimated Detail of Other Sup-Small Tools

Actual expenses may vary according to changing circumstances

Other Sup-Small Tools	Quantity	Cost		Quantity C		Dept. equest	anager equest
Chain Saw	1	\$	400	\$ 400	\$ 400		
Grass Trimmers	6	\$	175	\$ 1,050	\$ 1,050		
Portable Generator	1	\$	650	\$ 650	\$ 650		
Rototiller	1	\$	1,400	\$ 1,400	\$ 1,400		
				\$ 3,500	\$ 3,500		

Estimated Detail of MV Sup-Tires/Tube/Chain

Actual expenses may vary according to changing circumstances

MV Sup-Tires/Tube/Chain	Quantity	Quantity Cost		Dept. equest	anager equest
Department Vehicles	12	\$	125.00	\$ 1,500	\$ 1,500
				\$ 1,500	\$ 1,500

Line Item Narrative

Other Supplies - Safety Equipment: This account includes the cost of personal safety equipment such as safety glasses, earplugs, ear mufflers, first aid kits, etc.

Other Supplies - Small Tools: This is a new line item. It was switched from the Capital CIP Budget because the individual items do not reflect CIP purchases; those purchases that exceed \$3,500 or more and is anticipated to last more than 3 years.

Motor Vehicle, Tires, Tubes, Chains: This account includes the cost of tires, tubes & chains for department vehicles.



Parks & Recreation

Line Items		Last Year	Dept. Request	Manager Request
MV Sup-Gas & Oil	Total	11,300	16,540	16,540
MV Sup-Other	Total	300	1,100	1,100

Estimated Detail of MV Sup-Gas & Oil

Actual expenses may vary according to changing circumstances

MV Sup-Gas & Oil	Gallons	Price		Dept. equest	anager equest
Gasoline	5,600	\$ 2.90	\$	16,240	\$ 16,240
Oil, Transmission Fluid, Grease			\$	300	\$ 300
			\$	16,540	\$ 16,540

Estimated Detail of MV Sup-Other

Actual expenses may vary according to changing circumstances

MV Sup-Other	Dept. Request		nager quest
Plow Blades	\$	-	\$ -
Wiper Blades, Batteries, Spark Plugs	\$	1,100	\$ 1,100
	\$	1,100	\$ 1,100

Line Item Narrative

Motor Vehicle Supplies Gas & Oil: This account includes the cost of gas and oil for all Department vehicles.

Motor Vehicle Supplies: This account includes the cost of vehicle supplies such as wiper blades, batteries, spark plugs, etc.



Parks & Recreation

Line Items		Last Year	Dept. Request	Manager Request
Utilities - Water/Sewer	Total	5,691	5,380	5,380
Comm - Telephone	Total	1,152	960	960

Estimated Detail of Utilities - Water/Sewer

Actual expenses may vary according to changing circumstances

Utilities - Water/Sewer	 Water	Percent Increase		Sewer		Percent Increase		Dept. Request		anager equest
			0%				0%			
Beach (Fair Street 2-Quarters)	\$ -	\$	-	\$	-	\$	-	\$	-	\$ -
Festival Plaza	\$ 490.00	\$	-	\$	-	\$	-	\$	490	\$ 490
Hasty Community Center	\$ 686.00	\$	-	\$ 3	1,625.00	\$	-	\$	2,311	\$ 2,311
Oak Hill Cemetery	\$ 266.00	\$	-					\$	266	\$ 266
Parks Garage	\$ 1,298.00	\$	-	\$	628.00	\$	-	\$	1,926	\$ 1,926
Pond Building	\$ 143.00	\$	-	\$	244.00	\$	-	\$	387	\$ 387
				-				\$	5,380	\$ 5,380

Estimated Detail of Comm - Telephone

Actual expenses may vary according to changing circumstances

Comm - Telephone	Quantity Cost / Mon)ept. quest	nager quest
Cellular Phone	2	\$	70.00	\$	840	\$ 840
Long Distance Land Line				\$	120	\$ 120
				\$	960	\$ 960

Line Item Narrative

Utilities Water & Sewer: This accounts includes Hasty Community Center, pond building, Auburn Municipal Beach, and parks garage.

Communication Telephone: This account includes the Hasty Community Center and the parks garage. It includes long distance & cell phones.



Parks & Recreation

Line Items		Last Year	Dept. Request	Manager Request
Utilities - Electricity	Total	16,697	15,410	15,410
Utilities - Heating Fuel	Total	41,937	54,552	54,552

Estimated Detail of Utilities - Electricity

Actual expenses may vary according to changing circumstances

Utilities - Electricity	Percent Increase	СМР		Constel- lation		Increase		Dept. Request		Manager Request	
Fair Street Beach	5%	\$	20	\$	11	\$	2	\$	33	\$	33
Festival Plaza (41,000 KWH)		\$	3,400	\$	1,315	\$	236	\$	4,951	\$	4,951
Fish Hatchery (Tot Lot)		\$	115	\$	58	\$	9	\$	182	\$	182
Hasty Community Center		\$	4,150	\$	2,300	\$	323	\$	6,773	\$	6,773
Parks Garage		\$	1,790	\$	991	\$	139	\$	2,920	\$	2,920
Pond Building		\$	500	\$	26	\$	26	\$	552	\$	552
		\$	9,975	\$	4,701	\$	734	\$	15,410	\$	15,410

Estimated Detail of Utilities - Heating Fuel

Actual expenses may vary according to changing circumstances

Utilities - Heating Fuel	Quanity	Cost / Unit		Cost / Unit		Cost / Unit		Dept. Request		anager equest
Diesel for Equipment	400	\$	3.10	\$	1,240	\$ 1,240				
Hasty Community Center	16,000	\$	2.96	\$	46,080	\$ 46,080				
Pond Building #2	1,400	\$	2.96	\$	4,144	\$ 4,144				
Propane-Garage Heat	1,200	\$	1.90	\$	2,280	\$ 2,280				
Propane - Hasty Kitchen	100	\$	4.04	\$	404	\$ 404				
Propane - Emergency Tanks (4)	100	\$	4.04	\$	404	\$ 404				
				\$	54,552	\$ 54,552				

Line Item Narrative

Utilities Electricity: This account includes the cost of electricity at the Hasty Community Center, pond building, Camp Exchange clubhouse, and the parks garage.

Utilities - Heating Fuel: See Above.



Parks & Recreation

Line Items		Last Year	Dept. Request	Manager Request
Repairs - Buildings	Total	6,000	6,000	6,000
Repairs - Vehicles	Total	4,000	6,500	6,500

Estimated Detail of Repairs - Buildings

Actual expenses may vary according to changing circumstances

Repairs - Buildings	Dept. Request		Manage t Reques	
Door Repairs	\$	200	\$	200
Furnace Gun	\$	2,800	\$	2,800
Miscellaneous Repairs to Building	\$	3,000	\$	3,000
	\$	6,000	\$	6,000

Estimated Detail of Repairs - Vehicles

Actual expenses may vary according to changing circumstances

Repairs - Vehicles		Dept. Request		-		anager equest
1997 Ford F350 4X4 p-up w/plow (Blue)	\$	6,500	\$	6,500		
1999 Chevy Dump Truck - 1 Ton (Blue)		1				
2000 Ford 15 Passenger Van (Green)						
2002 GMC 4 X 2 Stake Body (Red)						
2006 Ford F150 w/7' Straight Plow (Blue)						
2008 Ford F350 1 ton 4X4 P-up with 8' V Plow (Blue)		\downarrow		\checkmark		
2009 Ford F150 4X2 (Blue)						
	\$	6,500	\$	6,500		

Line Item Narrative

Repairs - Building: This account includes the cost of replacing two interior doors in the parks garage and one in the main office. It also includes paint for the parks garage and normal repairs to the buildings.

Vehicle Repairs: This account includes the cost of repairs to the seven (7) vehicles used by the Department .



Parks & Recreation

Line Items		Last Year	Dept. Request	Manager Request
Repairs - Equipment	Total	2,500	4,500	4,500
Repairs - Facilities	Total	17,750	17,750	17,750

Estimated Detail of Repairs - Equipment

Actual expenses may vary according to changing circumstances	Actual expenses ma	ay vary according	g to changing	circumstances
--	--------------------	-------------------	---------------	---------------

Repairs - Equipment	Dept. Request		anager equest
1989 Toro Tractor 2/mower & blower	\$	4,500	\$ 4,500
1998 4X4 Massey Ferguson Tractor w/Bucket & Mower		1	
2000 Holder Tractor w/Blower, Mower & Watering Tank			
2001 Tennant Vacuum Vehicle			
2 Exmark Mowers - 18 hp with 48" Mower Decks			
2 John Deere Mowers - 18 hp with 48" Mower Decks			
4 Echo Pro Sweepers - 2400			
4 Snow Blowers - 18 hp with 32" Chutes			
1 Rotary Broom - 60" Attachment			
2 Walk-Behind Mowers - 18 hp with 60" Mower Decks			
1 John Deere Riding Tractor - 14 hp with 36" Mower Deck		V	V
1 Husqvarna Riding Tractor - 20 hp with 42" Mower Deck			
	\$	4,500	\$ 4,500
Estimated Detail of Repairs - Facilities			



Repairs - Facilities	Dept. Request		1	
Bark Mulch	\$	2,600	\$	2,600
Field Supplies	\$	1,550	\$	1,550
Loam	\$	1,500	\$	1,500
Paint & Grafitti Remover	\$	1,100	\$	1,100
Plants, Fertilizer & Peat Moss	\$	5,000	\$	5,000
Playground Equipment Repair	\$	2,000	\$	2,000
Playground Mulch	\$	4,000	\$	4,000
	\$	17,750	\$	17,750

Line Item Narrative

Repairs - Equipment: This account includes the cost of repairs to grounds maintenance equipment

Repairs - Facilities: This account includes the cost of various repairs and maintenance to facilities such as playground surfaces, playground equipment, park benches and tables, fencing, wood chips, loam, dugouts, marking paint and lime for fields and ball field seed mix.



Parks & Recreation

T *		Last	Dept.	Manager
Line Items		Year	Request	Request
Repairs - Maintenance Contract	Total	915	636	636
Training & Tuition	Total	750	750	750
Comm - Postage	Total	264	440	440

Estimated Detail of Repairs - Maintenance Contract

Actual expenses may vary according to changing circumstances

Repairs - Maintenance Contract	Dept. Request		nager quest
Central Maine Fire Pros	\$	146	\$ 146
Sprinkler System Parks Garage	\$	490	\$ 490
	\$	636	\$ 636

Estimated Detail of Training & Tuition

Actual expenses may vary according to changing circumstances

Training & Tuition	Dept. Request		6	
New England Parks & Recreation Conference	\$	250	\$	250
New England Training Institute	\$	250	\$	250
Maine Parks & Recreation	\$	250	\$	250
	\$	750	\$	750

Estimated Detail of Comm - Postage

Actual expenses may vary according to changing circumstances

Comm - Postage	Quantity	Cost		Dept. Request		nager quest
Postage Stamps	10	\$ 44.00	\$	440	\$	440
			\$	440	\$	440

Line Item Narrative

Repairs - Maintenance Contracts: This account includes the fire inspection and sprinkler contracts for the Hasty Community Center, parks garage, and pond building.

Training and Tuition: This account includes the cost of staff training and attendance at recreation conferences.

Postage: This account includes the cost of ten (10) rolls of .44 cent stamps, used for sending out program statements through Activenet for past due accounts, mailings for programs, and other miscellaneous mail, i.e. mailing employee checks.



Parks & Recreation

Line Items		Last Year	Dept. Request	Manager Request
Travel-Mileage	Total	200	200	200
Dues & Subscriptions	Total	200	509	509

Estimated Detail of Travel-Mileage

Actual expenses may vary according to changing circumstances

Travel-Mileage	Dept. Request		nager Juest
See Below	\$	200	\$ 200
	\$	200	\$ 200
Estimated Detail of Duce & Subscriptions			

Estimated Detail of Dues & Subscriptions

Actual expenses may vary according to changing circumstances

Dues & Subscriptions	ept. quest	nager quest
Maine Cemetery Assoc.	\$ 25	\$ 25
Maine Recreaton & Park Assoc.	\$ 125	\$ 125
New England Park Assoc.	\$ 25	\$ 25
Southern Maine Assoc. of Rec. Tech.	\$ 25	\$ 25
ASCAP	\$ 309	\$ 309
	\$ 509	\$ 509

Line Item Narrative

Travel Mileage: This account reimburses employees for use of their personal vehicles.

Dues & Subscriptions: This account includes the cost of subscriptions for publications and dues to professional organizations.



Planning

Line Items		Last Year	Dept. Request	Manager Request
Regular Salaries	Total	372,197	384,554	380,765
Longevity Bonus	Total	-	-	-
Uniform Allowance	Total	1,050	900	900

Estimated Detail of Regular Salaries

Actual expenses may vary according to changing circumstances

Regular Salaries	Total Staff	Dept ff Reque		lanager lequest
Administrative Assistant	1	\$	38,053	\$ 38,053
Building / Code Compliance Officer/ Plumbing Inspector	1	\$	53,872	\$ 53,872
City Electrician	1	\$	59,488	\$ 59,488
City Planner / Code Compliance Officer	1	\$	53,484	\$ 56,158
Electrician	1	\$	51,210	\$ 51,210
Information Assistant		\$	-	\$ 23,500
Land Use/Construction Inspector/Code Compliance Officer	1	\$	-	\$ 45,000
Planning Director	1	\$	74,963	\$ -
Sanitarian / Code Compliance Officer	1	\$	53,484	\$ 53,484
		\$	384,554	\$ 380,765

Estimated Detail of Longevity Bonus

Actual expenses may vary according to changing circumstances

Longevity Bonus	De Req	pt. uest	nager Juest
Employee Longevity	\$	-	\$ -
	\$	-	\$ -

Estimated Detail of Uniform Allowance

Actual expenses may vary according to changing circumstances

Uniform Allowance	Staff	Cost		Dept. Request		nager quest
Electrical Employees Uniforms	2	\$	300.00	\$	600	\$ 600
Field Inspectors	3	\$	100.00	\$	300	\$ 300
				\$	900	\$ 900
Line Item Narrative						

Wages: These wage amounts are as of June 30, 2010.

Longevity: For the upcoming fiscal year, no employee is due to have a longevity bonus payout.

Uniform Allowance: This account funds the day to day non-fire retardent clothing for the Electrical Division such as work pants, work shirts, work boots and gloves. This type of clothing is worn when the employee is not working on energized circuits, otherwise the longevity of the fire retardent clothing would be shortened.



Planning

Line Items		Last Year	Dept. Request	Manager Request
OT - Regular	Total	6,900	7,755	5,155
PS - General	Total	1,500	14,500	3,000
Office Supplies	Total	1,200	1,200	1,200

Estimated Detail of OT - Regular

OT - Regular	Hours	vg O/T Rate	0	Est. vertime	Dept. equest	anager equest
AFD Electrical Related	20	\$ 42.58	\$	852	\$ 852	\$ 852
Electrical Events/ Accidents & Dig Safe	10	\$ 42.58	\$	426	\$ 426	\$ 426
Fire Alarm Maintenance	10	\$ 42.58	\$	426	\$ 426	\$ 426
Fire Alarm Resets	10	\$ 42.58	\$	426	\$ 426	\$ 426
On-Call Stipend	0	\$ -	\$	-	\$ 5,200	\$ 2,600
Traffic Signal	10	\$ 42.58	\$	426	\$ 426	\$ 426
	60		\$	2,555	\$ 7,755	\$ 5,155

Estimated Detail of PS - General

Actual expenses may vary according to changing circumstances

PS - General	Dept. Request		nager equest
Contracted Services (see below)	\$	2,500	\$ 1,500
Contracted Electrical Services	\$	12,000	\$ 1,500
	\$	14,500	\$ 3,000

Estimated Detail of Office Supplies

Actual expenses may vary according to changing circumstances


Office Supplies	Dept. Request		anager equest
General Supplies	\$ 1,200	\$	1,200
	\$ 1,200	\$	1,200

Line Item Narrative

Overtime - Regular: This account funds overtime expenses for the Electrical Division and P&P field Inspectors. Examples of after hour call-outs are traffic signal accidents, fire department call-outs, and damage to municipal infrastructure, major storm events and seasonal municipal events.

Purchased Service - General: This account funds third party inspections and plan review for plumbing and electrical.

Office Supplies: This account funds basic office supplies such as stationery, pens, file folders, etc. In addition, this account funds the materials and printing costs associated with various projects such as reports and maps to the City Council, Planning Board, Zoning Board of Appeals and internal and external memos and correspondence.



Planning

Line Items		Last Year	Dept. Request	Manager Request
Other Sup - Operating	Total	2,000	2,000	2,000
Other Sup - Safety Equipment	Total	2,893	1,490	1,490

Estimated Detail of Other Sup - Operating

Actual expenses may vary according to changing circumstances

Other Sup - Operating		Dept. Request			Manager Request		
		\$	2,000	\$	2,000		
		\$	2,000	\$	2,000		
Estimated Detail of Other Sup - Safety Equipment							

Actual expenses may vary according to changing circumstances

Other Sup - Safety Equipment	Quantity	Cost	Dept. Request		anager equest
Bashlin safety harness	2	\$ 150	\$ 300	\$	300
Buckingham Aerial self rescue kit	1	\$ 300	\$ 300	\$	300
FR coveralls	2	\$ 105	\$ 210	\$	210
FR jeans	4	\$ 70	\$ 280	\$	280
FR work shirts	4	\$ 50	\$ 200	\$	200
Hi Volt gloves	2	\$ 100	\$ 200	\$	200
			\$ 1,490	\$	1,490

Line Item Narrative

Other Supplies - Operating: This account funds items needed to conduct code and plan reviews as well as the purchase of other equipment, and printing the 3-ply inspection reports that are used by the City's Building, Plumbing, Electrical, and Code Inspectors.

Other Sup - Safety Equipment: This account funds both Federal and State OSHA requirements mandated for all employees as well as NFPA 70E standards for electrical workers. Examples of the equipment purchased include hard hats, PPE for electricians, safety glasses, ear protection devices and reflector vests for safety equipment, electric footwear and hard hats, face shields, FR clothing, rescue fall equipment.







Planning

Line Items		Last Year	Dept. Request	Manager Request
MV Sup - Tires/Tube/Chain MV Sup - Gas & Oil Comm - Telephone	Total Total Total	- 3,499 2,742	- 4,410 4,830	3,308 4,398

Estimated Detail of MV Sup - Tires/Tube/Chain

Actual expenses may vary according to changing circumstances

MV Sup - Tires/Tube/Chain		1	Man Rec	0
Vehicle Repair	\$	-	\$	-
	\$	-	\$	-
Estimated Datail of MV Sup Cas & Oil				

Estimated Detail of MV Sup - Gas & Oil

Actual expenses may vary according to changing circumstances

MV Sup - Gas & Oil	Gallons FY11	Gallons FY12	Price		Price		Dept. equest	anager equest
Gasoline, Oil, Filters, etc.	1280	900	\$	2.90	\$ 3,712	\$ 2,610		
Diesel	225	225	\$	3.10	\$ 698	\$ 698		
					\$ 4,410	\$ 3,308		

Estimated Detail of Comm - Telephone

Actual expenses may vary according to changing circumstances

Comm - Telephone	Quantity	Pe	r Month	Dept. Request		anager equest
Aircards	4	\$	50.00	\$ 2,400	\$	2,400
Cellular Phones	4	\$	38.50	\$ 1,848	\$	1,848
Maintenance Contract Motorola Electrical Division		\$	12.50	\$ 150	\$	150
Pagers	2	\$	18.00	\$ 432	\$	-
				\$ 4,830	\$	4,398

Line Item Narrative

MV Sup-Tires/Tube/Chain: This account funds the cost of tire replacement and other supplies for the vehicles used by the staff in the inspection division.

MV Sup-Gas & Oil: This account funds the cost of gas, replacement filters and other maintenance items for the vehicles used by the staff in the inspection division. Permits and inspections have been down this year, reducing miles traveled. It is anticipated that we will reduce fuel consumption with MobileGov implementation and inspectors ablility to enter inspection data without returning to the office as often.

Communication--Telephone: This account funds cell phones for the staff so they can be reached while in the field and be responsive to citizens. The increase in this account is due to the addition of aircards for MobileGov use in the field.



Planning

Line Items		Last Year	Dept. Request	Manager Request
Utilities - Electricity	Total	293,587	299,587	299,587
Repairs - Vehicles	Total	2,455	2,455	2,455

Estimated Detail of Utilities - Electricity

Actual expenses may vary according to changing circumstances

Utilities - Electricity	Quantity 2009	Quantity 2010	y quantity 1		Dept. Request		-				Ianager lequest
City Owned Street Lights		317	317	\$	32,568	\$	32,568				
Electrical Division Building (Electric Heat)				\$	9,400	\$	9,400				
Goff Hill Radio Site				\$	1,742	\$	1,742				
Leased Street Lights	1448	1313	1313	\$	244,056	\$	244,056				
Traffic Signal Equipment		37	37	\$	11,821	\$	11,821				
				\$	299,587	\$	299,587				
Estimated Detail of Repairs - Vehicles											

Actual expenses may vary according to changing circumstances

Repairs - Vehicles	rs - Vehicles Preventive Maint.		Annual Testing		Dept. Request		Manager Request	
Bucket Truck – Electrical Division	\$	75	\$	1,000	\$	1,075	\$	1,075
Electrical Service Van – Electrical Division	\$	70			\$	70	\$	70
Ford Focus - Code Enforcement / Inspections	\$	170			\$	170	\$	170
Former Police Cruiser - Code Enforcement / Inspections	\$	70			\$	70	\$	70
Inspection / Service Pick-up Truck - City Electrician	\$	70			\$	70	\$	70
Miscellaneous: Tires, car washes, wiper blades, etc.	\$	1,000			\$	1,000	\$	1,000
					\$	2,455	\$	2,455

Line Item Narrative

Utilities: This account funds electrical utility costs covered by this department. This account funds the Electrical Div., Goff Hill radio site, leased CMP roadway lighting and traffic signal equipment . Decrease is due to the reduction in inventory of leased street lights, transfer of leased street lights to city owned metered equipment and purchasing of a five year energy contract from Maine Power Options.

Vehicle Repairs: This account funds the maintenance of 5 vehicles used by the staff in the performance of their duties. The increase is for the cost of OSHA inspection for the Elec. Div. aerial truck and due to a prior FY line item that was removed from the P & P budget. MV Supplies (tires, tubes & chains) account was combined within this account.



D1	•
Plan	ining
	O

Line Items		Last Year	Dept. Request	Manager Request
Repairs - Equipment	Total	1,500	1,500	1,500

Estimated Detail of Repairs - Equipment


Actual expenses may vary according to changing circumstances

Repairs - Equipment		Customers	 nnual harge	R	evenues	Dept. Request		inager equest
Municipal Fire Alarm Sy	stem					\$	800	\$ 800
Other Miscellaneous						\$	700	\$ 700
						\$	1,500	\$ 1,500
Municipal Fire Alarm P	rogram							
Revenues								
Group 1 Subscribers	Mechanical Box	43	\$ 425	\$	18,275			
Group 2 Subscribers	Electronic Box	23	\$ 400	\$	9,200			
Group 3 Subscribers	Municipal	8	\$ -	\$	-			
Group 4 Subscribers	School	7	\$ -	\$	-			
				\$	27,475			

Line Item Narrative

Repairs Equipment: The Municipal Fire Alarm system is a 28 mile network looped-system of copper wire throughout the City serving fire alarm transmitters. The program is being evaluated to determine if we should expand the infrastructure to increase earnings. The program is generating approximately \$28,000 per year, and in addition is proving approximately \$3,200 and \$2,800 of fire alarm service to the City and School respectively. Put another way, had this service not exist, the City and School would need to purchase this service.

This account also funds the electrical materials for seasonal expenses incurred for holiday lighting, municipal events and the Balloon Festival.



Planning

Line Items		Last Year	Dept. Request	Manager Request
Repairs - Street Lights	Total	3,000	3,000	2,500
Repairs - Traffic Signal Maint	Total	9,000	9,000	5,000

Estimated Detail of Repairs - Street Lights

Actual expenses may vary according to changing circumstances

Repairs - Street Lights	Dept. Request		Manager Request	
Municipally Owned Lighting Equipment	\$	3,000	\$	2,500
	\$	3,000	\$	2,500

Estimated Detail of Repairs - Traffic Signal Maint

Actual expenses may vary according to changing circumstances

Repairs - Traffic Signal Maint	Dept. Request		anager equest
Parts and Replacement	\$	9,000	\$ 5,000
	\$	9,000	\$ 5,000

Line Item Narrative

Repairs Street Lights: This account is for the installation and maintenance of municipally owned lighting equipment. The city maintains in excess of 300 poles and fixtures including Kittyhawk Industrial park lighting, and downtown area lighting. The increase is to cover the cost of damages not covered by insurance claims. Additional fixtures will be added to the municiple infrastructure this FY at the Auburn River Walk project and the Colonial Ridge housing development.

Repairs Traffic Signals: This account funds the maintenance of the municipal traffic signal system. Repairs are unpredictable due to storms, traffic accidents and road damage. Maintenance is required to maintain minimum MDOT standards.





Planning

Line Items		Last Year	Dept. Request	Manager Request
Training & Tuition	Total	2,000	2,000	2,000
Advertising	Total	2,000	2,000	2,000

Estimated Detail of Training & Tuition

Actual expenses may vary according to changing circumstances

Training & Tuition	Dept. Request		nager quest
See Below.	\$	2,000	\$ 2,000
	\$	2,000	\$ 2,000
Estimated Detail of Advertising			

Actual expenses may vary according to changing circumstances

Advertising	Dept. Request		Manager Request	
Public Notice Hearings	\$	2,000	\$	2,000
	\$	2,000	\$	2,000

Line Item Narrative

Training & Tuition: This account includes the cost of tuition and fees for professional development and required "continued education" for State certified Code Enforcement Officers. It funds the registration fees for required safety courses, conferences, and seminars for Department staff so that they can maintain mandatory State certifications and are knowledgeable in their fields. On average each of the City's certified Code Enforcement Officers attends approximately 8 to 10 training seminars per year. The training sessions are in the areas of legal issues, 80K actions, building standards, shoreland zoning and plumbing standards (internal & external) to name a few. Training includes (with fees): 3 electricians keeping master electrician licenses updated, training for traffic equipment, New England Building Officials and Inspectors Association, American Planning Association conference, State Planning Office meetings and seminars, and Northern New England Chapter of American Planning Association meetings.

Advertising: This account funds the cost of publishing public notices as required by law.





Planning

		Last	Dept.	Manager
Line Items		Year	Year Request	
				40.0
Travel-Mileage	Total	400	500	400
Travel-Seminar Costs	Total	200	1,200	1,200
Dues & Subscriptions	Total	900	900	900

Estimated Detail of Travel-Mileage

Actual expenses may vary according to changing circumstances

Travel-Mileage	Dept. Request		nager quest
Personal Use of Vehicles	\$	500	\$ 400
	\$	500	\$ 400
Estimated Detail of Travel-Seminar Costs			

Actual expenses may vary according to changing circumstances

Travel-Seminar Costs	Dept. Request	Manager Request
Registration Fees	\$ 1,200	\$ 1,200
	\$ 1,200	\$ 1,200

Estimated Detail of Dues & Subscriptions

Actual expenses may vary according to changing circumstances

Dues & Subscriptions	Dept. Request		Manager Request	
Professional Subscriptions	\$	900	\$	900
	\$	900	\$	900

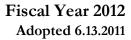
Line Item Narrative

Travel & Mileage: This account reimburses employees for use of their personal vehicles for job related activities. Additionally, this account covers the costs of the back-up plumbing inspector when he/she is needed to cover inspections.

Travel & Seminar Costs: This account funds the cost for staff to attend local and regional training seminars. The increase is to allow staff to attend the Energov User conference to identify functions and efficiencies that other users have attained.

Dues & Subscriptions: This account funds the costs of dues for professional affiliations for the planning and inspection staff, and the purchase of code materials and state licenses. This request also includes membership to the Planning Advisory Service which is a research resource regarding land use issues and laws.





Police

Line Items		Last Year	Dept. Request	Manager Request
Regular Salaries	Total	2,727,946	2,762,500	2,762,499

Estimated Detail of Regular Salaries

Actual expenses may vary according to changing circumstances

Organizational Structure		Sworn	Civilian	Total Staff	Dept. Request	Manager Request
Administration		2	4.5	6.5	\$ 340,104	\$ 340,104
Criminal Investigations	Note: There are	10	1	11	\$ 571,441	\$ 571,441
Patrol	three positions					\$ -
Patrol A Squad	funded through	8		34	\$ 374,706	\$ 374,706
Patrol B Squad	grants amounting	9			\$ 423,227	\$ 423,227
Patrol C Squad	to \$154,161 (See	8			\$ 375,014	\$ 375,014
Patrol D Squad	Revenues)	9			\$ 409,473	\$ 409,473
Support Services		4	2	6	\$ 268,534	\$ 268,534
		50	7.5	57.5	\$ 2,762,500	\$ 2,762,499
Positional Structure						
Chief				1	\$ 94,184	\$ 94,184
Community Resource Off	ficer			2	\$ 146,983	\$ 146,983
Corporal				4	\$ 207,186	\$ 207,186
Court Officer	Note: The Aub	urn Police res	spond	1	\$ 38,054	\$ 38,054
Deputy Chief	to over 30,000 c			1	\$ 77,462	\$ 77,462
Detective	year, effecting o		vsical	3	\$ 154,113	\$ 154,113
GIS Crime Analyst	arrests. The Po			1	\$ 55,994	\$ 55,994
Information Assist.	organizes and a			1.5	\$ 48,406	\$ 48,406
Lieutenant	Auburn Citizen			6	\$ 370,188	\$ 370,188
Maintenance	20% of calls for require a sworn			1	\$ 27,084	\$ 27,084
MDEA - Funded	plenty of assista		15	1	\$ 49,670	\$ 49,670
MDEA - Resident	Volunteers can		h	1	\$ 53,560	\$ 53,560
Office Manager	ultimately impro			1	\$ 46,000	\$ 46,000
Patrol Officer	Service!			21	\$ 826,884	\$ 826,884
Patrol Officer-CHRP Gra	nt			2	\$ 73,431	\$ 73,431
Parking Enforcement				1	\$ 31,547	\$ 31,547
Police Planner				1	\$ 36,000	\$ 36,000
School Resource Officer				3	\$ 138,838	\$ 138,838
Sergeant				5	\$ 286,915	\$ 286,915
				57.5	\$ 2,762,499	\$ 2,762,499

Line Item Narrative

Regular Salaries: The Department is organized into four divisions including: Administration, Support Services, Patrol, and Criminal Investigations. Of the funded positions, two officers were awarded under the COPS Hiring Recovery Program, one Crime Analyst is being funded through the State of Maine Byrne-Justice Assistance Grant and the department assigns an officer to the Maine Drug Enforcement Agency Regional Task Force Program.



Police

Line Items		Last Year	Dept. Request	Manager Request
Lateral Transfer-APD	Total	-	-	-
Extra Pay-On Call	Total	7,800	7,800	7,800
Holiday Pay	Total	103,845	111,270	111,270

Estimated Detail of Lateral Transfer-APD

Actual expenses may vary according to changing circumstances

Lateral Transfer-APD	Cost		Dept. Request		nager quest
1st Year	\$ 30,000	\$	-	\$	-
2nd Year	\$ 24,000	\$	-	\$	-
3rd Year	\$ 18,000	\$	-	\$	-
4th Year	\$ 12,000	\$	-	\$	-
5th Year	\$ 6,000	\$	-	\$	-
		\$	-	\$	-

Estimated Detail of Extra Pay-On Call

Actual expenses may vary according to changing circumstances

Extra Pay-On Call	We	Weekly Rate		Dept. Request		anager equest
Detective 24-hour Availability	\$	150.00	\$	7,800	\$	7,800
			\$	7,800	\$	7,800

Estimated Detail of Holiday Pay

Actual expenses may vary according to changing circumstances


Holiday Pay	Average Da Wage Da		Days Staff		Dept. Request		lanager lequest
Police Staff	\$ 23.10	499	48	\$	111,270	\$	111,270
				\$	111,270	\$	111,270

Line Item Narrative

Lateral Trasnsfer: This account funds the required reimbursment costs for hiring a certified officer from another agency within five years of graduating from the Maine Criminal Justice Academy. The Academy consists of 18 weeks and an 11 week Field Training Program is required prior to an officer filling a vacancy. A lateral transfer reduces those 29 weeks to approximately six weeks for an experienced officer.

On-Call: Detectives are required to be available for critical incidents during off duty hours. Detectives rotate each week.

Holiday Pay: This account funds a benefit which recognizes that officers are required to work some holidays during the year. Holiday pay is based on 1/4 of a week's pay (10 hours) for each of the allowed holidays. Holidays include eleven for Superior Officers and ten for Patrol.



Police

· · · · · · · · · · · · · · · · · · ·		
AINE		

Line Items		Last Year	Dept. Request	Manager Request
Longevity Bonus	Total	-	300	300
Educational Incentive	Total	7,856	13,076	8,716
Sick Leave Incentive	Total	11,803	11,000	11,000

Estimated Detail of Longevity Bonus

Actual expenses may vary according to changing circumstances

Longevity Bonus	Amount	Dept. Request		nager quest
7 Years	\$ 300.0) \$	300	\$ 300
15 Years	\$ 400.0) \$	-	\$ -
25 Years	\$ 500.0) \$	-	\$ -
		\$	300	\$ 300

Estimated Detail of Educational Incentive

Actual expenses may vary according to changing circumstances

Educational Incentive	CEU Rate	CEU	Dept. equest	anager equest
Tuition Rate (Undergraduate)	\$ 242.00	42	\$ 10,164	\$ 7,260
Tuition Rate (Graduate)	\$ 364.00	8	\$ 2,912	\$ 1,456
			\$ 13.076	\$ 8,716

Estimated Detail of Sick Leave Incentive

Actual expenses may vary according to changing circumstances

Sick Leave Incentive	Sick Inc. Days	•	g. Daily Rate	y Dept. Request		1	
	40	\$	275	\$	11,000	\$	11,000
				\$	11,000	\$	11,000

Line Item Narrative

Longevity Bonus: This account includes the costs of bonuses paid to employees for longevity. The longevity bonus is paid to non-union members at their 7 (\$300), 15 (\$400), and 25 (\$500) year anniversaries.

Educational Incentive: This account funds the tuition reimbursement for all employees. We encourage all staff to continue their education which will improve the employee's performance and benefit the City of Auburn. There are a total of 6 officers currently pursuing their undergraduate degree while two officers are pursuing a master's degree.

Sick Leave Incentive: Union members have an opportunity to convert the cash value of up to two sick incentive days towards their Benefit Strategies program. Historical analysis shows that the average number of days that are converted by union members is 40.



Police

Line Items		Last Year	Dept. Request	Manager Request
Uniform Allowance	Total	12,886	17,460	17,460
Physicals	Total	1,650	3,250	3,250

Estimated Detail of Uniform Allowance

Uniform Allowance		Quantity	Pr	ice Each	Dept. equest	anager equest
Command Allowance		13	\$	600.00	\$ 7,800	\$ 7,800
Detectives Allowance		3	\$	550.00	\$ 1,650	\$ 1,650
Uniforms - Quarter Master Sy	vstem					
Alterations					\$ 300	\$ 300
BDU Pant	Note: This line item has	40	\$	58.00	\$ 2,320	\$ 2,320
BDU Shirt L/S	increased due to 5	20	\$	54.00	\$ 1,080	\$ 1,080
BDU Shirt S/S	retirements and outfitting new officers.	20	\$	48.00	\$ 960	\$ 960
Boots	new officers.	15	\$	100.00	\$ 1,500	\$ 1,500
Jacket		2	\$	225.00	\$ 45 0	\$ 450
Vests - Replacement						
Bulletproof - 50% reimburs	ement	4	\$	350.00	\$ 1,400	\$ 1,400
					\$ 17,460	\$ 17,460

Estimated Detail of Physicals


Actual expenses may vary according to changing circumstances

Physicals	Quantity	Price Each		Dept. Request		Manager Request	
Command Annual Examinations	11	\$	150.00	\$	1,650	\$	1,650
Pre-Employment	4	\$	400.00	\$	1,600	\$	1,600
				\$	3,250	\$	3,250

Line Item Narrative

Uniform Allowance: This account includes the costs of purchasing uniforms and bullet proof vests for police officers and the clothing allowance for Command officers and detectives. The department uses a "Quartermaster" system, for the Patrol Officers, replacing uniforms as needed, rather than making direct payments to the officers. The benefit of the Quartermaster system is that uniforms are replaced as needed and there is better accountability of the funds expended. Officer's uniforms are well maintained which creates a more professional appearance. The Command Officers and Detectives receive a clothing allowance of \$550.00 annually. A replacement schedule for bulletproof vests requires the purchase of three vests this year. Fifty percent of the cost of the bulletproof vest is reimbursed by a federal grant.

Physicals: Pursuant to the collective bargaining agreement, Lieutenants and Sergeants must have an annual physical examination, the cost of which will not exceed \$150 per officer. This account also covers the pre-employment physical examinations for all new officers. The cost of these exams is \$400.





Police

Line Items		Last Year	Dept. Request	Manager Request
OSHA Safety Costs	Total	752	752	752
Volunteers in Police Service	Total	500	500	500

Estimated Detail of OSHA Safety Costs

Actual expenses may var	/ according to changing circumstances
, local experieses may rar	, according to changing on cametaneco

OSHA Safety Costs	Quantity	Pr	Price Each		Dept. Request		nager quest
Disposable gloves (cases)	3	\$	202.00	\$	606	\$	606
Sharp Containers	2	\$	7.00	\$	14	\$	14
Traffic Vest (ANSI 207 Approved)	4	\$	33.00	\$	132	\$	132
				\$	752	\$	752

Estimated Detail of Volunteers in Police Service

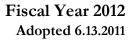
Actual expenses may vary according to changing circumstances

Volunteers in Police Service	Meeting / Training Supplies Note: To date, the program has 76 members who, during January 1,	Dept. Request			nager quest
Meeting / Training Supplies Recognition Items VIPS Polo Shirts	. 10	\$ \$ \$	150 200 150	\$ \$	150 200 150
	the city at at total value of \$74,664.	\$	500	\$	500

Line Item Narrative

OSHA Safety Costs: In order to deliver excellent service as well as protect law enforcement officers, it is critical that we provide OSHA approved safety items.

Volunteers in Police Service: Volunteers in Police Service (VIPS) is a program that encourages community members to volunteer at the police department. Volunteers support what sworn officers and staff do on a day-to-day basis. Volunteers help our department to maximize our resources and allow officers and staff to concentrate on their primary duties. Incorporating volunteers allows us to enhance the services we provide and to achieve the best possible public safety product. Allowing rigorously-screened, highly qualified, and well-trained volunteers to become trusted members of the police department strengthens the community-police partnership.





Police

Line Items		Last Year	Dept. Request	Manager Request
OT - Regular	Total	33,917	32,752	32,752
OT - Vac Replacement	Total	17,957	22,125	22,125

Estimated Detail of OT - Regular

Actual expenses may	vary according to changing circumstances

OT - Regular	Hours Needed	Average OT Rate		Dept. Request		Manager Request	
Balloon Festival	120	\$	35.40	\$	4,248	\$	4,248
Dempsey Challenge	90	\$	35.40	\$	3,186	\$	3,186
Emily's Run	6	\$	35.40	\$	212	\$	212
Festival of Lights	12	\$	35.40	\$	425	\$	425
Investigation Call-In	125	\$	38.29	\$	4,786	\$	4,786
L/A 5 K	6	\$	35.40	\$	212	\$	212
LA Arts Du-Athelon	12	\$	35.40	\$	425	\$	425
Liberty Festival	50	\$	35.40	\$	1,770	\$	1,770
Maine Cycling Club	38	\$	35.40	\$	1,345	\$	1,345
Patrol Emergency Holdover	275	\$	35.40	\$	9,735	\$	9,735
Workers Comp Replacement	175	\$	35.40	\$	6,195	\$	6,195
YMCA 5K	6	\$	35.40	\$	212	\$	212
				\$	32,752	\$	32,752


Estimated Detail of OT - Vac Replacement

OT - Vac Replacement	Vacation Hours Used	Vacation Hours Replaced	verage vertime Rate	Dept. Request		anager equest
Vacation	9,376	625	\$ 35.40	\$	22,125	\$ 22,125
				\$	22,125	\$ 22,125

Line Item Narrative

Overtime - Regular: This account includes the cost of overtime pay for officers being held over from a shift, being called in for an investigation, emergencies and special events. This account also includes the overtime paid for the replacement of an officer who is unable to work because of a work related injury.

Overtime - Replacement: In a year, the department has 71,522 scheduled patrol work hours. This account includes the costs of overtime wages for the coverage of officers who are on vacation. Officers will use approximately 9,376 hours of vacation time. This account reflects the replacement of approximately 510 hours to maintain minimum staffing levels.



Police

Line Items		Last Year	Dept. Request	Manager Request
OT - Sick Replacement	Total	14,964	15,930	15,930
OT - Mandatory Training	Total	2,000	2,600	2,600

Estimated Detail of OT - Sick Replacement

Actual expenses may vary according to changing circumstances	
--	--

OT - Sick Replacement	Sick Hours Used	Sick Hours Replaced	Overtime ¹		Dept. equest	lanager equest
Sick	4,300	450	\$ 35.40	\$	15,930	\$ 15,930
				\$	15,930	\$ 15,930

Estimated Detail of OT - Mandatory Training

Actual expenses may vary according to changing circumstances

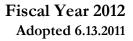
OT - Mandatory Training	Dept. equest	anager equest
EVOC Instructors	\$ 1,500	\$ 1,500
Firearm Instructors	\$ 650	\$ 650
MARC Instructors	\$ 300	\$ 300
TASER Instructor	\$ 150	\$ 150
	\$ 2,600	\$ 2,600

Line Item Narrative

Overtime - Sick Replacement: In a year, the department has 71,522 scheduled patrol work hours. This account includes the costs of overtime wages for the coverage of officers who are out sick. Officers will use approximately 4,564 hours of sick time. This account reflects the replacement of approximately 450 hours to maintain minimum staffing levels.

Overtime - Mandatory Training: The department has incorporated four training days into the current work schedule. This allows for all mandatory training standards to be met <u>in-house</u>. Had we not implemented this change, and if the officers received overtime wages for all training hours, the cost would have been \$99,714. The department has realized these savings by incorporating the use of in-house instructors and incorporating the four on-duty training days. Our employees receive an average of 59 training hours annually.







Police

Line Items		Last Year	Dept. Request	Manager Request
OT - Court	Total	18,000	23,010	23,010
PS - General	Total	6,270	9,870	7,470
PS - Testing	Total	-	1,800	1,800
Estimated Detail of OT - Court				
Actual expenses may va	ry according to chang	ing circumst	ances	

OT - Court	Note: The Court has been adding an additional traffic court day if it can't	Court Overtime Hours	Officer vertime Rate	Dept. equest	anager equest
Court Time	clear its docket in one day.	650	\$ 35.40	\$ 23,010	\$ 23,010
				\$ 23,010	\$ 23,010

Estimated Detail of PS - General

Actual expenses may vary according to changing circumstances

PS - General	Quantity Price Each		Price Each		Dept. equest	anager equest
Unlimited Cruiser Washes	12	\$	800.00	\$	9,600	\$ 7,200
Towing	3	\$	90.00	\$	270	\$ 270
				\$	9,870	\$ 7,470

Estimated Detail of PS - Testing

Actual expenses may vary according to changing circumstances

PS - Testing	Quantity P		Quantity		ice Each	Dept. equest	anager equest
Psychological Testing	4	\$	450.00	\$ 1,800	\$ 1,800		
				\$ 1,800	\$ 1,800		

Line Item Narrative

Overtime - Court: This account funds overtime for wages paid to officers for their appearance at Superior and District Courts, Grand Jury, and Administrative hearings for the Secretary of State. Officers will be paid a minimum of 3 overtime hours for each appearance (average \$105) pursuant to collective bargaining agreements. The City of Auburn receives a \$50 reimbursement from the State for each court appearance. The expenditures and proposed budget figures do not reflect the revenues that are received from the State which is approximately \$15,000. The State reimbursement is placed in the general fund and is not reflected in this account.

Purchased Services - General: This account maintains the professional appearance of the police department fleet and the towing of incapacitated police vehicles. The city has contracted for unlimited exterior washing.

Purchased Services - Psychological Testing: This account funds psychological testing of new officer candidates, which is a State of Maine requirement for an officer to become certified. The cost of the psychological testing is \$405 per candidate. The polygraph testing of new candidates is another mandate by the State of Maine. The department has entered into an agreement with a private polygrapher for tests to be performed at no charge, in exchange for the use of our interview rooms for the administration of private exams.



Police

Line Items		Last Year	Dept. Request	Manager Request
PS - Animal Control	Total	53,207	57,454	57,454
PS - Uniform Cleaning	Total	19,495	20,020	20,020

Estimated Detail of PS - Animal Control

PS - Animal Control	Total Cost		Auburn's Cost 40%		Dept. Request		Manager Request		
Humane Society\$1.49 Per Capita Fee				\$	34,695	\$	34,695	\$	34,695
Veterinary ER Services						\$	500	\$	500
Apparel	\$	245	\$ 147	\$	98	\$	98	\$	98
Cell phone	\$	360	\$ 216	\$	144	\$	144	\$	144
Claims & Expenditures	\$	100	\$ 60	\$	40	\$	40	\$	40
Deferred Comp	\$	2,000	\$ 1,200	\$	800	\$	800	\$	800
FICA-Medicare	\$	2,502	\$ 1,501	\$	1,001	\$	1,001	\$	1,001
Fuel	\$	3,900	\$ 2,340	\$	1,560	\$	1,560	\$	1,560
Health Insurance - (employee-child)	\$	11,740	\$ 7,044	\$	4,696	\$	4,696	\$	4,696
Other Supplies	\$	300	\$ 180	\$	120	\$	120	\$	120
Overtime	\$	275	\$ 165	\$	110	\$	110	\$	110
Repairs to Vehicle	\$	300	\$ 180	\$	120	\$	120	\$	120
Retirement Health Savings	\$	250	\$ 150	\$	100	\$	100	\$	100
Tires/tubes	\$	280	\$ 168	\$	112	\$	112	\$	112
Wages	\$	32,429	\$ 19,457	\$	12,972	\$	12,972	\$	12,972
Wellness Benefit	\$	267	\$ 160	\$	107	\$	107	\$	107
Worker's Comp	\$	700	\$ 420	\$	280	\$	280	\$	280
	\$	55,648	\$ 33,389	\$	22,259	\$	57,454	\$	57,454

Estimated Detail of PS - Uniform Cleaning

Actual expenses may vary according to changing circumstances


PS - Uniform Cleaning	Dept. equest	anager equest
	\$ 20,020	\$ 20,020
	\$ 20,020	\$ 20,020

Line Item Narrative

Purchased Services - Animal Control: By Maine law, the City must take the responsibility for injured and stray animals as well as provide the community with an ACO. The city must either provide a shelter for these animals or contract with an agency to provide for the care, which it contracts with the Androscoggin Humane Society. The City also has a shared ACO with the City of Lewiston. This account is shared with Lewiston in a 60/40 split which is determined by <u>calls for service</u>, which has increased. The split was 65%/35%.

Purchased Services - Uniform Cleaning: As part of the Quartermaster System, the city provides for the cleaning of officers' clothing. By providing this service, the quality and care of the officers uniforms is well maintained, reducing the cost for unnecessary replacement. The increase is due to the three year bid with the supplier.

Police



Line Items		Last Year	Dept. Request	Manager Request
Reports, Printing, & Binding	Total	1,308	1,308	1,308
Office Supplies	Total	1,412	1,412	1,412

Estimated Detail of Reports, Printing, & Binding

Actual expenses may vary according to changing circumstances

Reports, Printing, & Binding	Quantity	Price Each		Price Each		Price Each		Dept. equest	Manager Request	
Criminal Statute Law	21	\$	25.00	\$ 525	\$ 525					
Envelopes		\$	178.00	\$ 178	\$ 178					
Motor Vehicle Law	21	\$	25.00	\$ 525	\$ 525					
Vehicle Release Forms		\$	80.00	\$ 80	\$ 80					
				\$ 1,308	\$ 1,308					

Estimated Detail of Office Supplies

Actual expenses may vary according to changing circumstances


Office Supplies	Average Purchase			Dept. Request		anager equest
95% of All Supplies Are Less Than \$20	\$	8.90	\$	1,412	\$	1,412
			\$	1,412	\$	1,412

Line Item Narrative

Reports, Printing & Binding: This account funds the printing of all department receipts, vehicle release forms and envelopes. Each year, we must purchase copies of the Maine Motor Vehicle Statutes as well as copies of the Maine Criminal Statute books.

Office Supplies: This account funds general office supplies for the department including: paper, notebooks, folders, binders, pens, etc.

Police



Line Items		Last Year	Dept. Request	Manager Request
Other Sup - Operating	Total	11,527	15,140	15,140
MV Sup - Tires/Tube/Chain	Total	9,778	11,696	11,696

Estimated Detail of Other Sup - Operating

Actual expenses may vary according to changing circumstances

Other Sup - Operating	Average Purchase		Dept. Request		anager equest
Evidence Supplies	\$ 33.75	\$	3,749	\$	3,749
Janitorial SuppliesMiscellaneous	\$ 152.34	\$	1,587	\$	1,587
Miscellaneous Supplies	\$ 296.81	\$	3,633	\$	3,633
TASERReplacement		\$	2,400	\$	2,400
Training Supplies		\$	1,000	\$	1,000
Uniform EquipmentMiscellaneous	\$ 175.50	\$	2,247	\$	2,247
Vehicle SuppliesMiscellaneous	\$ 151.88	\$	524	\$	524
		\$	15,140	\$	15,140

Estimated Detail of MV Sup - Tires/Tube/Chain


Actual expenses may vary according to changing circumstances

MV Sup - Tires/Tube/Chain	Quantity	Cost Mounting		Dept. Request		Manager Request		
Snow Tires	44	\$ 117.94	\$	15.00	\$	5,849	\$	5,849
Summer Tires	44	\$ 117.88	\$	15.00	\$	5,847	\$	5,847
					\$	11,696	\$	11,696

Line Item Narrative

Other Supplies - Operating: This account funds operating supplies including: portable radio batteries, flashlights, batons, cases, web and leather gear, pepper spray, ammunition, uniform patches, chairs, measuring tapes, digital film developing, investigation supplies, janitorial supplies, road flares, fingerprinting materials, badges, insignia, radio lapel holders, drug test kits, evidence packaging supplies, and notepads for officers. Evidence collection is becoming more sophisticated. The packaging requirements for the submission of forensic evidence for lab analysis are very stringent.

Motor Vehicle Supplies - Tires, Tubles, Chains: This account funds high performance tires for the police cruisers. The department participates in the statewide tire bid process. We then pay for the installation and service of tires from a local vendor.





Police

Line Items		Last Year	Dept. Request	Manager Request
MV Sup - Gas & Oil	Total	65,306	83,303	83,303
Utilities - Water/Sewer	Total	1,150	-	-
Comm - Telephone	Total	13,816	14,596	14,596

Estimated Detail of MV Sup - Gas & Oil

Actual expenses may vary according to changing circumstances

MV Sup - Gas & Oil	Vehicles	Gallons	Price / Gallon		Dept. Request		anager equest
Patrol Vehicles	11	25,300	\$	2.90	\$	73,370	\$ 73,370
Support & Administration	8	3,425	\$	2.90	\$	9,933	\$ 9,933
					\$	83,303	\$ 83,303

Estimated Detail of Utilities - Water/Sewer

Actual expenses may vary according to changing circumstances

Utilities - Water/Sewer	Gallons	Water	3	Sewer		Sewer		Dept. Request		nager Juest
Water and Sewer	14,800	\$ 350	\$	800	\$	-	\$	-		
					\$	-	\$	-		

Estimated Detail of Comm - Telephone

Actual expenses may vary according to changing circumstances


Comm - Telephone	Units	Monthly Fee		Monthly Fee		Dept. Request		anager equest
Air Cards (Mobile Data Transmission)	12	\$	588.00	\$	7,056	\$ 7,056		
Cell Phones	7	\$	395.00	\$	4,740	\$ 4,740		
Long Distance		\$	83.33	\$	1,000	\$ 1,000		
Teletype Line		\$	150.00	\$	1,800	\$ 1,800		
				\$	14,596	\$ 14,596		

Line Item Narrative

Motor Vehicle Supplies - Gas & Oil: This account funds expenditures for gasoline for the fleet.

Utilities - Water & Sewer: This account will no longer be necessary after the APD moves to Auburn Hall.

Communication - Telephone: This account funds communications services for the department such as telephones, cellular phone and broadband access cards for the mobile data terminals.



Police

Line Items		Last Year	Dept. Request	Manager Request
Utilities - Electricity	Total	30,500	-	-
Utilities - Heating Fuel	Total	15,088	-	-
Repairs - Buildings	Total	1,995	-	-
Estimated Detail of Utilities - Electricity				
Actual expenses may vary a	ccording to chang	ing circumst	ances	

Utilities - Electricity	Killowats Cost Per Used Day			Dept. Request		Manager Request	
	222,000	\$	83.56	\$	-	\$	-
				\$	-	\$	-
Factors (ad Datail of Highling - Haating Freel							

Estimated Detail of Utilities - Heating Fuel

Actual expenses may vary according to changing circumstances

Utilities - Heating Fuel	Gallons	Cost	Dept. Request		Manager Request	
Heating	6,500	\$ 2.32	\$	-	\$	-
			\$	-	\$	-

Estimated Detail of Repairs - Buildings


Actual expenses may vary according to changing circumstances

Repairs - Buildings	Quantity	ty Price Each		Dept. Request		Manager Request	
Building Repairs			\$	-	\$	-	
			\$	-	\$	-	
Line Item Narrative							

Utilities - Electric: With the closing of One Minot Avenue facility there will be no further costs.

Utilities - Heating Fuel: With the closing of One Minot Avenue facility there will be no further costs.

Repairs - Building: With the closing of One Minot Avenue facility there will be no further costs.



Police

F AUBI	
A Sele	
11/1	
1869	
AIS	

Line Items		Last Year	Dept. Request	Manager Request
Repairs - Vehicles	Total	9,700	9,700	9,700
Repairs - Equipment	Total	2,500	3,850	3,850

Estimated Detail of Repairs - Vehicles

Actual expenses may vary according to changing circumstances

Repairs - Vehicles	Vehicles	Pre	ventitive	Alig	Inments		rans- ission	E	Brakes	Dept. equest	nager quest
Patrol	11	\$	3,828	\$	484	\$	-	\$	2,000	\$ 6,312	\$ 6,312
Support & Admin.	8	\$	1,360	\$	264			\$	1,764	\$ 3,388	\$ 3,388
	No	Note: This is predicated upon leasing vehicles.						\$ 9,700	\$ 9,700		

Estimated Detail of Repairs - Equipment


Actual expenses may vary according to changing circumstances

Repairs - Equipment	Quantity		Quantity		Cost		ity Cost		Dept. Request		anager equest
Radar Calibration	15	\$	80.00	\$	1,200	\$	1,200				
Radar Repairs	2	\$	150.00	\$	300	\$	300				
Taser Repairs	3	\$	450.00	\$	1,350	\$	1,350				
Mobile Radio Repairs				\$	500	\$	500				
Mobile Data Terminal Repairs				\$	500	\$	500				
				\$	3,850	\$	3,850				

Line Item Narrative

Repairs Vehicle: The preventative maintenance performed on the cruisers averages \$5,000 per year for nineteen vehicles. Approximately \$5,000 will be expended for repairs to vehicles which are either beyond the scope of the warranty or for repairs after the expiration of the warranty. These repairs include: ball joints, alignments, tie rods, batteries, and transmissions. The successful collaboration on vehicle repair with Public Works has continues to show a savings in this line item.

Repairs Equipment: This account funds expenditures for repairs to police equipment including: Mobile Data Terminals, mobile radios, tasers, radar sets, gas nozzles and bicycles. The department has been aggressive in applying for and receiving funding for the purchases of much needed equipment. The repairs to the equipment are minimal compared to the purchase cost savings realized by the department.



Manager

Request

Police

MAIDE		
	Last	Dept.
Line Items	Year	Request
		

Repairs - Maintenance Contract	Total	6,297	904	904
Training & Tuition	Total	9,000	23,700	23,700

Estimated Detail of Repairs - Maintenance Contract

Actual expenses may vary according to changing circumstances

Repairs - Maintenance Contract	ept. Juest	nager quest
AAA Fire-Extinguisher Inspection	\$ 54	\$ 54
ID Card System	\$ 300	\$ 300
Recharge Fire Extinguishers	\$ 250	\$ 250
Replace Extinguishers	\$ 300	\$ 300
	\$ 904	\$ 904

Estimated Detail of Training & Tuition

Actual expenses may vary according to changing circumstances

			Dept.	Μ	anager
Training & Tuition	Note: The State of Maine requires that all police officers	R	equest	R	equest
Field Training Officer	maintain their certification of proficiency annually with a	\$	1,125	\$	1,125
Firearms Facility Rental	total of no less than 22 hours. The department is also	\$	300	\$	300
JPMA - Online Training	participating in an on-line training service through the Maine Chiefs of Police Association. The on-line training	\$	2,900	\$	2,900
MCJA Cadet Training	includes all of the mandatory and elective courses required	\$	8,000	\$	8,000
Officer Development	by the Maine Criminal Justice Academy Board of Trustees.	\$	1,500	\$	1,500
PepperBall Ammunition	In the past, we only budgeted for our sworn officers (49)	\$	500	\$	500
Supervisor Development	when in fact all staff (57.5) must participate in the	\$	1,500	\$	1,500
TASER Recertification	mandatory trainings. The cost for participation in this	\$	1,875	\$	1,875
Training Ammunition	program is reduced because of our participation in the	\$	6,000	\$	6,000
	association.	\$	23,700	\$	23,700

Line Item Narrative

Repairs - Maintenance Contract: This account funds maintenance contracts on equipment and software.

Training & Tuition: This account funds the cost of training for various courses, specialized courses and training equipment and materials. It includes annual tactical firearms (law enforcement is experiencing ammunition shortages and increased costs), OUI Detection, Investigative Courses, Maine Criminal Justice Academy for new hires, Field Training Officers, Pepper Spray, Baton, Civil Rights, and Police Commander Supervisory course at the New England Law Enforcement Institute in Rhode Island.





Police

Line Items	Last		Dept.	Manager
	Year		Request	Request
Comm - Postage	Total	800	800	800
Travel-Seminar Costs	Total	2,600	1,350	1,350
Dues & Subscriptions	Total	6,053	5,420	5,420

Estimated Detail of Comm - Postage

Actual expenses may vary according to changing circumstances

Comm - Postage	Dept. Request		anager equest
Postage - Return Equipment Shipping	\$ 800	\$	800
	\$ 800	\$	800
Estimated Detail of Travel Cominer Costs			

Estimated Detail of Travel-Seminar Costs

Actual expenses may vary according to changing circumstances

Travel-Seminar Costs	Staff Cost		Cost Dept. Request		1		anager equest
FBI Conference	1	\$	150.00	\$	150	\$	150
Maine Chiefs of Police Fall Conference	2	\$	300.00	\$	600	\$	600
Maine Chiefs of Police Winter Conference	2	\$	300.00	\$	600	\$	600
				\$	1,350	\$	1,350

Estimated Detail of Dues & Subscriptions

Actual expenses may vary according to changing circumstances

Dues & Subscriptions		Dept. equest	anager equest
CALEA	Note: The first \$10,000 of CALEA	\$ 4,000	\$ 4,000
FBI National Academy	Accreditation was paid for by a grant. This	\$ 150	\$ 150
IACP NET	expenditure is year 3 of CALEA, the	\$ 800	\$ 800
IACP, MACP, NEACP	accredition on-site will take place in August.	\$ 370	\$ 370
NESPIN		\$ 100	\$ 100
		\$ 5,420	\$ 5,420


Line Item Narrative

Communication - Postage: This account funds postage costs general, alarm, and billing mailings.

Travel - Seminar Costs: This account funds the registration fees for conferences presented by the Maine Chiefs of Police Association and the FBI National Association.

Dues & Subscriptions: This account funds expenditures for dues for professional organizations. By having membership with these organizations the department receives discounts to training, access to research materials and intelligence information and the opportunity to network at membership meetings. We are currently in our first year of our CALEA accreditation cycle.





Police

		Last Year		-		anager equest
Total		1,000		1,000		1,000
according to chang	ging	circums	tance	es		
Quantity		Cost	Dept. Request		Manago Reques	
2	\$	500.00	\$	1,000	\$	1,000
			\$	1,000	\$	1,000
-	according to chang Quantity	according to changing Quantity	Year Total 1,000 according to changing circumst Quantity Cost	Year Res Total 1,000 according to changing circumstance Quantity Cost 2 \$ 500.00	YearRequestTotal1,000according to changing circumstancesQuantityCostQuantity1,0002\$ 500.00\$ 1,000	Year Request Reference Total 1,000 1,000 according to changing circumstances Quantity Cost Dept. Request Ma Reference 2 \$ 500.00 \$ 1,000 \$





Property

Line Items		Last Year	Dept. Request	Manager Request
Regular Salaries	Total	18,655	19,032	19,032
Advertising	Total	-	500	500
PS - General	Total	99,143	88,384	88,384

Estimated Detail of Regular Salaries

Regular Salaries		Rate Hours / Week		Staff	Dept. Request		Manager Request	
Custodian		\$ 14.64	25	1	\$	19,032	\$	19,032
				1	\$	19,032	\$	19,032
Estimated Detail of	Advertising							

Advertising	Dept. Request		nager quest
Advertising	\$	500	\$ 500
	\$	500	\$ 500

Estimated Detail of PS - General

Actual expenses may vary according to changing circumstances

PS - General Notes		Dept. lequest	anager equest
Annual Fire Alarm Testing	NFPA 10	\$ 1,900	\$ 1,900
Copier Maintenance Contract	IKON & Portland Computer	\$ 16,866	\$ 16,866
Elevator Certificate	Stanley or Otis (In process)	\$ 350	\$ 350
Elevator Contract	Stanley or Otis (In process)	\$ 4,740	\$ 4,740
Fire Extinguishers Annual Testing	Hydrostatic Testing	\$ 100	\$ 100
HVAC Maintenance Contract	Siemens	\$ 17,481	\$ 17,481
IP Phones Maintenance	Central Maine Communication	\$ 9,000	\$ 9,000
Janitorial Services	Pat's Cleaning (Yr 1 of 1)	\$ 36,097	\$ 36,097
LAWPCA Holding Tank Fee		\$ 250	\$ 250
Lift Rental For Window Cleaning		\$ 1,200	\$ 1,200
Sprinkler Quarterly Testing		\$ 400	\$ 400
		\$ 88,384	\$ 88,384

Line Item Narrative

Regular Salaries: This line funds the custodian at Auburn Hall.

Advertising: Ads for Bids for all departments (\$25 x 20 = \$500). Ads are \$23 for most but pre-bid ads run \$34.

Purchased Services: The Copier contract includes Auburn Hall, Public Works, Fire, Police and Parks & Recreation (a total of 9 machines). The IP Phone Maintenance Contract includes Auburn Hall, Parks & Recreation, Police, Public Works, and Fire.



Fiscal Year 2012 Adopted 6.13.2011

Contraction of the second seco

Property

Line Items		Last Year	Dept. Request	Manager Request
Other Sup-Operating	Total	4,600	5,600	5,600
Utilities - Water/Sewer	Total	2,724	4,550	4,550

Estimated Detail of Other Sup-Operating

Actual expenses may vary according to changing circumstances

Other Sup-Operating	Dept. Request		anager equest
Misc. Supplies	\$	1,000	\$ 1,000
Towels, Toilet Paper & Liners	\$	4,600	\$ 4,600
	\$	5,600	\$ 5,600

Estimated Detail of Utilities - Water/Sewer

Actual expenses may vary according to changing circumstances

Utilities - Water/Sewer	Spr	inkler	ł	Sewer	Water	Percent Increase	Dept. equest	inager equest
Auburn Hall	\$	750	\$	1,800	\$ 2,000		\$ 4,550	\$ 4,550
Sewer			\$	-		0%	\$ -	\$ -
Water					\$ -	0%	\$ -	\$ -
							\$ 4,550	\$ 4,550

Line Item Narrative

Other Supplies - Operating: See Above.

Utilities - Water& Sewer: See Above.



Property

Line Items		Last Year	Dept. Request	Manager Request
Comm - Telephone	Total	33,372	51,360	51,360
Utilities - Electricity	Total	80,000	97,930	97,930

Estimated Detail of Comm - Telephone

Comm - Telephone Location			Dept. Request			Ianager lequest	
Dark Fiber (Lease)	Oxford Networks	AH, PD, PW, FD, PR, E2, E5	\$	9,000	\$	9,000	
Elevator Emergency Phone		AH	\$	460	\$	460	
High Speed Internet		AH, PD, PW, FD, PR	\$	3,600	\$	3,600	
Copper Line			\$	19,828	\$	19,828	
Two Primary Rate Interface Lines - Phone Switches		All Locations	\$	14,472	\$	14,472	
Long Distance		АН	\$	4,000	\$	4,000	
			\$	51,360	\$	51,360	
		Oxford Networks			\$	(24,000)	
		School Department Con	tribu	tion	\$	(2,400)	
		Net Cost					

Estimated Detail of Utilities - Electricity

Actual expenses may vary according to changing circumstances

Utilities - Electricity	Usage KW	Usage KW Cost Request		1		anager equest
Auburn HallEstimated	491,112	0.1998	\$	97,930	\$	97,930
			\$	97,930	\$	97,930
	Enernoc Ag	reement			\$	(2,000)
	Net Cost				\$	95,930

Line Item Narrative

Communication - Telephone: See Above. The Dark Fiber is part of the Wide Area Network that connects our city buildings, schools, and also some of the Lewiston municipal buildings.

Utilities - Electricity: The City has an agreement to switch its electrical use to generator during times of high-peak electrical demands; most often during the summer months. In return for our generator use, the City will receive \$2,000. This amount is simply for the City to be on "stand by". We will also receive additional funding if we actually do need to switch to our generators. We do anticipate an increase in demand as a result of APD moving to Auburn Hall.





Property

Line Items		Last Year	Dept. Request	Manager Request
Utilities - Heating Fuel	Total	39,061	39,000	39,000
Repairs - Buildings	Total	10,000	10,000	10,500

Estimated Detail of Utilities - Heating Fuel

Actual expenses may vary according to changing circumstances

Utilities - Heating Fuel	Usa gallo		~	Dept. Request		anager equest
Natural Gas		30,240	\$	38,000	\$	38,000
Diesel Fuel for Generator	\$ 1	,000	\$	1,000	\$	1,000
			\$	39,000	\$	39,000

Estimated Detail of Repairs - Buildings

Actual expenses may vary according to changing circumstances

Repairs - Buildings	Dept. Request		anager equest
General Repairs	\$	10,000	\$ 10,000
Knight House (Circa 1796)	\$	-	\$ 500
	\$	10,000	\$ 10,500

Line Item Narrative

Utilities - Heating Fuel: See Above.

Repairs - Buildings: This account is used for the general maintenance of Auburn Hall. The Knight house was moved to this line item from the Community Programs Budget once the City Council accepted the property.





Property

Line Items		Last Year	Dept. Request	Manager Request
		Tear	Request	Request
Repairs - Equipment Rental - Photocopiers Insurance Premiums	Total Total Total	1,000 8,000 300,151	2,000 8,000 284,753	2,000 8,000 284,753

Estimated Detail of Repairs - Equipment

Actual expenses may vary according to changing circumstances

Repairs - Equipment	Dept. Request		anager equest
Door and Equipment Repairs	\$	2,000	\$ 2,000
	\$	2,000	\$ 2,000

Estimated Detail of Rental - Photocopiers

Actual expenses may vary according to changing circumstances

Rental - Photocopiers	Quantity	Dept. Request		Manager Request	
Copier Paper	250	\$	8,000	\$	8,000
		\$	8,000	\$	8,000

Estimated Detail of Insurance Premiums

Actual expenses may vary according to changing circumstances

Insurance Premiums	Total Coverage	Dept. Request	Manager Request
Automobile Coverage	\$ 11,456,376	\$ 284,753	\$ 284,753
Buildings and Contents Coverage	\$ 45,040,382		
General/Public Safety Liability			
Public Officials Liability			
Other	\$ 2,083,589		
	\$ 58,580,347	\$ 284,753	\$ 284,753

Line Item Narrative

Repairs - Equipment: See Above.

Rental - Photocopiers: This account is used for the purchase of copier paper.

Insurance Premiums: The City has not solicited bids for insurance for many years and should perhaps hire a consultant to oversee the bid process. That cost would be estimated at \$7,000 to \$8,000.





Property

Line Items		Last Year	Dept. Request	Manager Request
Insurance Reimbursements	Total	24,500	32,000	32,000
Comm - Postage	Total	28,000	30,000	30,000

Estimated Detail of Insurance Reimbursements

Actual expenses may vary according to changing circumstances

Insurance Reimbursements	Deductibles	Dept. Request		anager equest
Auto	\$ 1,000	\$ 7,000	\$	7,000
Buildings	\$ 5,000	\$ 10,000	\$	10,000
Professional Liability	\$ 7,500	\$ 15,000	\$	15,000
		\$ 32,000	\$	32,000

Estimated Detail of Comm - Postage

Actual expenses may vary according to changing circumstances

Comm - Postage	Dept. Request		anager equest
Metered Postage for Auburn Hall	\$	28,000	\$ 28,000
Rental of Machine	\$	2,000	\$ 2,000
	\$	30,000	\$ 30,000

Line Item Narrative

Insurance Premiums: This line item funds the City's insurance deductibles.

Communication - Postage: The postage machine weighs the mail and assigns postage based on weight, not article or piece. Finance will continue to lower postage in coming years due to more items being emailed instead of mailed. Increase in postage due to mass mailing ward line districting.



Public Works

Line Items		Last Year	Dept. Request	Manager Request
Regular Salaries	Total	1,981,453	2,123,804	2,123,804

Estimated Detail of Regular Salaries

Actual expenses may v	ary according to changing circumstances

Regular Salaries	FY09 Staffing Level	FY10 Staffing Level	FY11 Staffing Level	Dept. Request	Manager Request
Public Works Director	1	1	1	\$ 84,407	\$ 84,407
Deputy Public Works Director	1	1	1	\$ 79,200	\$ 79,200
Administrative Assistant	1	1	1	\$ 33,197	\$ 33,197
Arborist & Arborist Assistant	2	2	2	\$ 65,418	\$ 65,418
Building Maintenance	1	1	1	\$ 28,985	\$ 28,985
Building Maintenance Tech I	2	2	3	\$ 103,370	\$ 103,370
Equipment Operator	17	17	16	\$ 440,584	\$ 440,584
Equipment Operator I	4	4	4	\$ 141,898	\$ 141,898
Equipment Operator II	10	10	10	\$ 348,975	\$ 348,975
Fleet Supervisor	1	1	1	\$ 58,828	\$ 58,828
Highway Supervisors	4	4	4	\$ 190,702	\$ 190,702
Information Assistant	0	0	1	\$ 23,500	\$ 23,500
Inventory Technician I	1	1	1	\$ 36,255	\$ 36,255
Maintenance Person	2	2	0	\$ -	\$ -
Mechanics	6	6	6	\$ 218,312	\$ 218,312
Office Manager	1	1	0	\$ -	\$ -
Operations Manager	1	1	2	\$ 123,529	\$ 123,529
Recycling Collector	2	2	1	\$ 31,921	\$ 31,921
Stock Room Attendant	1	1	1	\$ 37,363	\$ 37,363
Traffic Technicians	2	2	0	\$ -	\$ -
Welders	2	2	2	\$ 77,360	\$ 77,360
	62	62	58	\$ 2,123,804	\$ 2,123,804

Line Item Narrative

Regular Salaries: This budget continues to reduce its labor-despite continuing to add more mileage year after year. There are 20 plow routes, 515 lane miles to plow and maintain, or 240 center lane miles. Through the use of improved technology we will continue to evaluate all that we do to determine what we do efficiently and what should be privatized. The department continues to change and we still have a great deal of work to do. Our goal is to provide **superior services at an affordable cost.**



Public Works

Line Items		Last Year	Dept. Request	Manager Request
Longevity Bonus	Total	-	300	300
Educational Incentive	Total	9,250	12,000	9,000

Estimated Detail of Longevity Bonus

Actual expenses may vary according to changing circumstances

Longevity Bonus	Staff	C	Cost	ept. quest	nager Juest
Employee Longevity	1	\$	300	\$ 300	\$ 300
				\$ 300	\$ 300

Estimated Detail of Educational Incentive

Actual expenses may vary according to changing circumstances

Educational Incentive	Certificates	Cost		Dept. Request		inager equest
Automotive Service Excellence	18	\$ 250	\$	4,500	\$	4,500
Class A License	10	\$ 100	\$	1,000	\$	1,000
Inspection License	1	\$ 100	\$	100	\$	100
Lead Mechanic Stipend	1	\$ 950	\$	950	\$	950
Lead Mechanic Stipend II	1	\$ 1,250	\$	1,250	\$	1,250
Lead Persons-Highway	3	\$ 1,000	\$	3,000	\$	-
Tanker Endorsement	10	\$ 100	\$	1,000	\$	1,000
Welding Certification	2	\$ 100	\$	200	\$	200
			\$	12,000	\$	9,000

Line Item Narrative

Longevity Bonus: Longevity bonuses are awarded to non-union employees who have reached the 7, 15, and 25 years of services milestones. Upon these anniversary dates employees are awarded \$300, \$400 or \$500 respectively.

Educational Incentive: In order to encourage on-going skill development, the City funds an annual incentive for employees who obtain certain Maine licenses/endorsements. For each of the 3 Automotive Service Excellence certifications earned and maintained, each Mechanic receives a \$250 annual bonus. For each State of Maine license/endorsement, earned and maintained, the employee receives a \$100 annual bonus. All such certifications must meet the following conditions:

1. The certifications and/or licenses must not be required by the employee's current job description.

2. The certifications and/or licenses must be reasonably beneficial to the Public Works Department and its work activities. The Public Works Director will render the final decision.

Employees must show proof of certification and/or license (annually) in order to receive the specified bonus. Annual bonuses (\$250) for every 3 ASE certifications, \$100 annual bonus for Maine's license/endorsement not currently required by current job description.



Public Works

Line Items		Last Year	Dept. Request	Manager Request
Sick Leave Incentive	Total	10,841	11,150	11,150
Uniform Allowance	Total	36,875	35,689	35,689

Estimated Detail of Sick Leave Incentive

Actual expenses may vary according to changing circumstances

Sick Leave Incentive	Eligible Employees	Partip. Employees	Earned Sick Days	Converted Vacation Days	Dept. equest	anager equest
Converted Sick Days	47	15.67	47.01		\$ 6,085	\$ 6,085
Converted Vacation Days	47	9.4		37.6	\$ 5,065	\$ 5,065
					\$ 11,150	\$ 11,150

Estimated Detail of Uniform Allowance

Actual expenses may vary according to changing circumstances

Uniform Allowance	Admin	Highway Maint.	Fleet Services	Co	ost Each	Dept. equest	anager equest
Neoprene Snorkel Gloves		0		\$	25.00	\$ -	\$ -
Prescription Safety Glasses		10	2	\$	250.00	\$ 3,000	\$ 3,000
Rain Boots, (Up to 1 Set Each)		30	5	\$	18.00	\$ 630	\$ 630
Rainsuits (Up to 1 Set Each)		19	6	\$	45.00	\$ 1,125	\$ 1,125
Replacement Gear Bags		5		\$	19.25	\$ 96	\$ 96
Rubber Work Gloves (12 doz.)		12	3	\$	24.00	\$ 360	\$ 360
Safety Toe Footware				\$	-	\$ -	\$ -
Steel Toe Hip Boots Loaned (As Nee	ded)	2		\$	50.00	\$ 100	\$ 100
Uniform Allowance		42	9	\$	570.00	\$ 29,070	\$ 29,070
Waders (As Needed)		3		\$	110.00	\$ 330	\$ 330
Winter Work Gloves (doz)		12		\$	43.00	\$ 516	\$ 516
Work Gloves - 3 Pair/EE		11	1	\$	38.50	\$ 462	\$ 462
Lino Itom Narrativo						\$ 35,689	\$ 35,689

Line Item Narrative

Sick Leave Incentive: In order to reduce sick leave usage, the city provides employees one vacation day for every three consecutive months without using sick leave. EE may take the vacation day or credit the monetary amount to their Wellness Account. The budget assumes that one fifth of the 47 employees will earn 4 days per year and 1/3 of them will convert the cash value to their wellness accounts.

Uniform Allowance: Uniforms and protective gear are provided in accordance with the collective bargaining agreement. This account includes funding for the uniform allowance (\$570 per employee), plus rain suits, rain coats, safety boots, waders, neoprene snorkel gloves, prescription safety glasses, work gloves (etc.)



Public Works

Line Items		Last Year	Dept. Request	Manager Request
Physicals	Total	1,725	1,905	1,105
OT - Regular	Total	14,390	14,129	14,129

Estimated Detail of Physicals

Actual expenses may vary according to changing circumstances

Physicals	Pre- Employment	Annual Physical Co- Pay	Cost	Dept. equest	anager equest
Personnel	8		\$ 210	\$ 1,680	\$ 880
		15	\$ 15	\$ 225	\$ 225
				\$ 1,905	\$ 1,105

Estimated Detail of OT - Regular

Actual expenses may vary according to changing circumstances
--

OT - Regular	Units	OT Hours	Rate		Dept. equest	anager equest
Construction Overtime		0	\$	-	\$ -	\$ -
Emergency Call-ins		410	\$	34.46	\$ 14,129	\$ 14,129
					\$ 14,129	\$ 14,129

Line Item Narrative

Physicals: This account funds pre-employment physicals, annual physical co-pays and disability assessments.

OSHA Safety: This accounts funds expenses such as: safety equipment, facility improvements, personal protective equipment, hazard communication, etc.

OT Regular: This account funds call-outs for weather related emergencies; sink holes, trees down, etc.



Public Works

Line Items		Last Year	Dept. Request	Manager Request
OT - Winter Road Maintenance	Total	126,100	138,000	138,000
OT - Fleet Services	Total	5,000	2,500	2,500

Estimated Detail of OT - Winter Road Maintenance

Actual expenses may vary according to changing circumstances

OT - Winter Road Maintenance	Total Winter Overtime Hours	Amount	Inches of Snow	Storms	Dept. Request	Manager Request
FY 2000-2001	8,656	\$ 148,148	103	27		
FY 2001-2002	5,399	\$ 102,371	44.5	22		1
FY 2002-2003	6,462	\$ 139,953	60.25	21		
FY 2003-2004	4,905	\$ 97,428	46.75	11		
FY 2004-2005	8,513	\$ 171,190	104.8	24		
FY 2005-2006	4,703	\$ 99,667	32.5	23		
FY 2006-2007	6,434	\$ 142,537	69	12		
FY 2007-2008	10,896	\$ 247,357	133.75	28		\checkmark
FY 2008-2009	7,622	\$ 179,275	100	14	V	¥
FY 2009-2010	4,192	\$ 114,181	42	10		
Average	6,778	144,211	74	19	_	
Est. FY12	6,000				\$ 138,000	\$ 138,000

Estimated Detail of OT - Fleet Services

Actual expenses may vary according to changing circumstances

OT - Fleet Services	Dept. Request	Manager Request
	\$ 2,500	\$ 2,500
	\$ 2,500	\$ 2,500

Line Item Narrative

Winter Road Maintenance: This account funds overtime for snow plowing, sanding and snow removal. The department has nearly 7,066 hours per year over the past 9 years. The request has been reduced to <u>6,000</u> hours reflecting the reduced overnight plowing plan that was implemented in FY11, which reduces plowing Priority 3 and Priority 4 roads during some overnight periods as well as reduced staffing of the Public Works facility on weekends.

Overtime - Fleet Services: Overtime occurs primarily during the winter months when plow and truck breakdowns are more frequent and rise to the level of emergency repairs. Two mechanics are on duty during snow storms. The garage crew will occasionally work Saturdays as needed following a snowstorm to restore operability of the fleet.



Public Works

Line Items		Last Year	Dept. Request	Manager Request
OT - Recycling	Total	-	1,842	1,842
OT - Traffic	Total	3,042	1,287	1,287
OT - Sand Removal	Total	2,300	2,300	2,300

Estimated Detail of OT - Recycling

Actual expenses may vary according to changing cil	rcumstances
--	-------------

OT - Recycling	FY09		FY10		FY11	Dept. Request		Manager Request	
Recycling Operations	\$ 13,301	\$	14,000	\$	-	\$	1,842	\$	1,842
						\$	1.842	\$	1.842

Estimated Detail of OT - Traffic

Actual expenses may vary according to changing circumstances

OT - Traffic	Avg. OT Rate		Hours	Dept. Request		anager equest
Elections	\$	23.40	30	\$	702	\$ 702
Special Events	\$	23.40	15	\$	351	\$ 351
Traffic Control Pavement Markings	\$	23.40	10	\$	234	\$ 234
				\$	1,287	\$ 1,287
Estimated Detail of OT - Sand Removal						
OT - Sand Removal		Miles	Hours	Dept. Request		anager equest
		112	100	\$	2,300	\$ 2,300
				\$	2,300	\$ 2,300

Line Item Narrative

Overtime - Recycling: This number reflects the 44 hours that are paid holidays plus 36 misc. OT hours for heavy collection days.

Overtime - Traffic: Overtime is paid to employees for elections, special events, traffic control, and traffic emergencies. The traffic control pavement markings represents staff time working with private contractors who are hired to paint center and edge lines throughout the City.

Overtime - Sand Removal: Overtime is incurred while removing winter sand accumulations within the urban areas. All other sand removal is done during normal work hours. As a requirement of federal mandates, municipalities are required to develop and implement a program to sweep all publicly accepted paved streets and parking areas at least once a year as soon as possible after snowmelt. The goal is to do this in as little time as possible so spring rains will not wash the sand into the storm water systems. This practice will also allow for earlier road maintenance.



Public Works

Line Items		Last Year	Dept. Request	Manager Request	
PS - General	Total	12,325	24,260	12,260	

Estimated Detail of PS - General

Actual expenses may vary according to changing circumstances

S - General		Dept. .equest	Manager Request		
Contractual Ledge Blasting	\$	2,000	\$	-	
Equipment Rental (Replacement)	\$	2,500	\$	2,500	
Equipment Rental (Specialty)	\$	2,000	\$	2,000	
Fire Extinguisher Maintenance	\$	500	\$	500	
Fuel Tank Annual Inspections	\$	200	\$	200	
Hazardous Material Registration Fees	\$	150	\$	150	
Herbicide Application Program (new)	\$	10,000	\$	-	
Motor Vehicle Inspection Stickers	\$	400	\$	400	
Sprinkler System Testing	\$	235	\$	235	
Technical Assistance- Cost Accounting	\$	1,000	\$	1,000	
The Lease of Land for Materials Storage	\$	2,000	\$	2,000	
Timetrack System Annual Fee	\$	775	\$	775	
Video of Combined Stormwater and Sanitary Sewer Lines	\$	500	\$	500	
Wrecker Services (towing)	\$	2,000	\$	2,000	
	\$	24,260	\$	12,260	

Line Item Narrative

Purchased Services - General: See Above. The Herbicide Application program is a pilot program. Highly visible urban areas that would benefit from this program are: Union St. bypass, Lower Turner St, Center St, Minot Ave, etc. Herbicide application would allow us to avoid the labor intensive and time consuming task of weeding by hand.



Public Works

Line Items		Last Year	Dept. Request	Manager Request
PS - Snow Removal	Total	12,200	14,450	12,200
PS - Tree Removal	Total	5,400	5,730	5,730

Estimated Detail of PS - Snow Removal

Actual expenses may vary according to changing circumstances

PS - Snow Removal	Dept. Request		anager equest
IntermittentBulldozer Rental	\$	2,000	\$ 2,000
	\$	2,250	\$ -
Snow Storage Area Lease	\$	2,000	\$ 2,000
Snow Equipment Rental As Needed (truck & loader)	\$	8,200	\$ 8,200
	\$	14,450	\$ 12,200

Estimated Detail of PS - Tree Removal

Actual expenses may vary according to changing circumstances

PS - Tree Removal	Occurrence	e Cost		Dept. Request		anager equest
Crane Rental				\$	1,000	\$ 1,000
Stump Chipping (140 inches @ \$3 per inch)	40	\$	68.25	\$	2,730	\$ 2,730
Tree plantings / Replacement	10	\$	200.00	\$	2,000	\$ 2,000
				\$	5,730	\$ 5,730

Line Item Narrative

Purchased Services - Snow Removal: The costs of this line item reflect the severity of winter as well as issues such as the need for emergency relief parking, requests for snow plowing and removal in the Great Falls lot area and downtown parking areas. This request also reflects ongoing service during snow storms. Included within this account is contracted snow removal from parking lots, bulldozer rental and the snow storage area lease. APW now plows several parking lots previously contracted out: Cook St. parking lot, New Auburn Area and Community Center and the Pleasant/Drummond St. parking lot.

Purchased Services - Tree Removal: This account funds the rental of a private bucket truck for tree removals in and around inaccessible areas as needed and to provide contracted stump chipping. Remaining funds are also used to cover the costs of replacing trees or landscaping.



Public Works

Line Items		Last Year	Dept. Request	Manager Request
PS - Centerline Striping	Total	70,988	74,118	69,470

Estimated Detail of PS - Centerline Striping

Actual expenses may vary according to changing circumstances

PS - Centerline Striping		Quantity	Linear Feet	Cost	Dept. equest	anager equest
<u> Part I - Fall 2011 Program</u>						
Double Yellow Centerline			70,000	\$ 0.0630	\$ 4,410	\$ 4,410
White & Yellow Edge and	lane lines		10,000	\$ 0.0350	\$ 350	\$ 350
White Lane Lines			30,000	\$ 0.0350	\$ 1,050	\$ 1,050
Striping Paving Projects					\$ 2,500	\$ 2,500
Crosswalks	Note: 31	307		\$ 64.00	\$ 19,648	\$ 15,000
Stop Bars (12")	crosswalks were	140		\$ 18.39	\$ 2,575	\$ 2,575
Arrows (single)	eliminated in	620		\$ 8.50	\$ 5,270	\$ 5,270
Arrows (double)	FY11.	180		\$ 12.00	\$ 2,160	\$ 2,160
Part II - Spring 2012 Program	n					
Double Yellow Centerline	-		480,000	\$ 0.0630	\$ 30,240	\$ 30,240
White & Yellow Edge and	lane lines		66,000	\$ 0.0350	\$ 2,310	\$ 2,310
White Lane Lines			103,000	\$ 0.0350	\$ 3,605	\$ 3,605
					\$ 74,118	\$ 69,470

Line Item Narrative

Purchased Services - Centerline Striping: This account funds contractual services for painting traffic control markings (double yellow center lines, white lane lines, white and yellow edge lines and bicycle lane lines, crosswalks, stop bars and arrows). Pavement marking is considered to be one of the least expensive and most effective means of conveying certain traffic regulations, warnings, and guidance to motorists. They are most beneficial along rural roadways, at night and during inclement weather. This program consists of two phases: In the fall, portions of the arterials are re-striped for greater visibility and any designated streets that have been recently resurfaced are re-marked; the second phase, which is the major part of the striping of all designated arterial and collector roadways serving important transportation routes. This is an account directly influenced by the price of oil. Contractual service for road striping crosswalk and other traffic control markings.



Public Works

Line Items		Last Year	Dept. Request	Manager Request
Solid Waste Disposal	Total	287,550	305,680	259,630

Estimated Detail of Solid Waste Disposal

Actual expenses may vary according to changing circumstances

Solid Waste Disposal	Quantity	Cost/Ton	Dept. lequest	Ianager Request
Auburn Curbside Waste Disposal (MMWAC)	7,500	29	\$ 217,500	\$ 217,500
Auburn Residential Drop-Off	600	29	\$ 17,400	\$ 17,400
Dead Animal Disposal			\$ 500	\$ 500
Dumpster Rental	12	215	\$ 2,580	\$ 2,580
E Waste Hauling			\$ -	\$ -
Hazardous Waste Abatement			\$ 500	\$ 500
Household Hazardous Waste disposal program			\$ 9,000	\$ 9,000
Illicit Waste Removal	50	70	\$ 3,500	\$ 3,500
Leaves	200	29	\$ 5,800	\$ 5,800
Processing Area Lease			\$ -	\$ -
Processing Recyclables			\$ -	\$ -
Rolloff Container (rental & transp.)			\$ 1,000	\$ 1,000
Tires			\$ 1,500	\$ 1,500
Universal Waste Disposal			\$ 350	\$ 350
Spring Clean Up Costs				
Chip Brush			\$ 700	\$ -
Chip Wood			\$ 3,600	\$ -
Metal			\$ -	\$ -
OBW Residential Spring Cleanup			\$ 28,500	\$ -
Propane Tanks			\$ 450	\$ -
Tire Disposal (residential)			\$ 4,200	\$ -
Waste Hauling			\$ 8,600	\$ -
			\$ 305,680	\$ 259,630

Line Item Narrative

Solid Waste Disposal: This account funds the costs of the City's solid waste disposal program. This year's program costs are based on the MMWAC tip fee of \$29 per ton for solid waste. Included in this year's budget request is HHW Program, wood chipping, hauling, Universal Waste disposal. Spring clean-up is not included.



Public Works

Line Items			Last Year	Dept. Request	Manager Request				
Solid Waste Collection		Total	334,949	399,568	399,568				
Estimated Detail of Solid Waste Collection Actual expenses may vary according to changing circumstances									
Solid Waste Collection	Note: New Contract award for	-	FY 11	Dept. Request	Manager Request				
Private Contract	FY12.		334,949	\$ 399,568 \$ 399,568	\$ 399,568 \$ 399,568				
Note: Solid Waste Disposal Cost	\$ 78.33 per ton.				, ,				

Line Item Narrative

Solid Waste Collection: The City is in the process of soliciting and reviewing bid proposals.


Public Works

Last

Year

Dept.

Request



Manager

Request

Reports, Printing, & Binding	Total	350		350		350
Office Supplies	Total	2,200		2,310		2,200
Estimated Detail of Reports, Printing, & Binding						
Actual expenses may vary acco	ording to changi	ng circums	tance	s		
Reports, Printing, & Binding)ept. equest		nager quest
			\$	350	\$	350
			\$	350	\$	350
Estimated Detail of Office Supplies						
Actual expenses may vary acco	ording to changi	ng circums	tance)S		
Office Supplies)ept. equest		nager quest
			\$	2,310	\$	2,200
			\$	2,310	\$	2,200
Line Item Narrative						
Reports, Printing & Binding: This account funds the printing	costs of items wh	iich cannot b	oe dor	ne in-hou	ise.	

Office Supplies: This account funds miscellaneous supplies which are necessary for the office to operate.

Line Items





Public Works

Line Items		Last Year	Dept. Request	Manager Request
Other Sup - Operating	Total	3,278	2,590	2,590
Other Sup - Maintenance	Total	33,280	34,648	33,280

Estimated Detail of Other Sup - Operating

Actual expenses may vary according to changing circumstances

Other Sup - Operating	Quantity	Cost	Dept. equest	anager equest
Highway Maintenance				
12" asphalt cutting blades	12	\$ 87.15	\$ 1,046	\$ 1,046
14" asphalt cutting blades	4	\$ 96.60	\$ 386	\$ 386
Concrete cutting blades @ \$200	2	\$ 78.75	\$ 158	\$ 158
Miscellaneous			\$ 1,000	\$ 1,000
			\$ 2,590	\$ 2,590

Estimated Detail of Other Sup - Maintenance

Actual expenses may vary according to changing circumstances

Other Sup - Maintenance	Dept. lequest	Mana Requ	0
Highway Services	\$ -	1	
Field Operating Supplies	\$ 1,470		
Facility Operating Supplies	\$ 2,394		
Fleet Services	\$ -		
Solvents/Paint/Fluids	\$ 2,600		
Hardware/Fasteners	\$ 18,720		
Facility Operating Supplies	\$ 3,952	V	
Vehicle Supplies	\$ 5,512		
	\$ 34,648	\$ 33	,280

Line Item Narrative

Other Supplies - Operating: This account funds small tools primarily used for vehicle and building maintenance.

Other Supplies - Maintenance: This account funds non-vehicle supplies necessary for Highway and Fleet Services maintenance. Examples include fasteners, hoses, maintenance supplies for equipment and crews. Vendors predict an increase of 3 to 5%.





Public Works

Line Items		Last Year	Dept. Request	Manager Request
Other Supplies - Welding	Total	15,000	25,000	20,000
Other Sup - Traffic Paint	Total	1,692	2,565	2,565

Estimated Detail of Other Supplies - Welding

Actual expenses may vary according to changing circumstances

Other Supplies - Welding	Dept. Request		anager equest
All Welding Supplies (Mig, Tig, Stick, Gas, Arc)	\$	25,000	\$ 20,000
	\$	25,000	\$ 20,000

Estimated Detail of Other Sup - Traffic Paint

Actual expenses may vary a	according to changing	circumstances
----------------------------	-----------------------	---------------

Other Sup - Traffic Paint		Quantity	Pa	Paint Cost		Dept. Request		inager equest
Green Sealant	Gallons	0	\$	10.00	\$	-	\$	-
Glass Beads	Bags	0	\$	20.35	\$	-	\$	-
Latex White Paint	Gallons	100	\$	10.27	\$	1,027	\$	1,027
Latex Yellow Paint	Gallons	100	\$	10.38	\$	1,038	\$	1,038
Miscellaneous Paint Supplies, etc.		0	\$	500.00	\$	500	\$	500
	,	Note: The majority of the paint program				2,565	\$	2,565
	is contracted out.							

Line Item Narrative

Other Supplies - Welding: This account funds operational supplies that are used by the Fleet Welding shop. Items typically include steel, welding rods, oxygen/acetylene, etc. After inquiring with steel vendors about steel cost projections for the upcoming budget year, we were informed that as of December 31, 2010 steel has increased 28% and the outlook for next year could be as high as double that.

Other Supplies - Traffic Paint: This account funds materials used to produce traffic control markings such as arrows, traffic islands and lines to indicate catch basin locations, and also include materials for sealing traffic islands which do not have plantings. The majority of the paint program will be contracted out. Miscellaneous paint supplies are for machine maintenance.



Public Works

Line Items		Last Year	Dept. Request	Manager Request
Other Sup - Sign Material	Total	29,700	35,014	35,014
Other Sup - Pre-Mix Asphalt	Total	79,150	115,150	80,000

Estimated Detail of Other Sup - Sign Material

Actual expenses may vary according to changing circumstances

Other Sup - Sign Material		Dept. equest	Manager Request		
Street Signs (In-house Fabrication)					
Aluminum Blanks	\$	9,600	\$	9,600	
Channel Posts (3', 8', 10')	\$	9,000	\$	9,000	
Vinyl Sheeting	\$	1,000	\$	1,000	
Brackets and Hardware	\$	3,874	\$	3,874	
Complete Signs (Purchased from Vendor)	\$	9,740	\$	9,740	
Folding Signs and Barricades					
Lumber	\$	1,000	\$	1,000	
Paint, Misc. Supplies, Barricade Tape	\$	800	\$	800	
	\$	35,014	\$	35,014	

Estimated Detail of Other Sup - Pre-Mix Asphalt

Actual expenses may vary according to changing circumstances

Other Sup - Pre-Mix Asphalt	Tons	Co	ost / Unit	Dept. Request		anager equest
Summer use of hot mix asphalt	1200	\$	72.00	\$	86,400	\$ 52,000
Winter use of pre-mixed asphalt	250	\$	115.00	\$	28,750	\$ 28,000
				\$	115,150	\$ 80,000
Line Items Menne the						

Line Item Narrative

Other Supplies - Sign Material: This account funds materials used to produce street signs, miscellaneous signs, folding signs and barricades. This account reflects the need to systematically replace the inventory of signs which fade with age or are damaged. Specialty signs are also produced for other departments, i.e. Parks and Recreation, School, Airport and City events. Signs are cut from vinyl sheeting and rolled onto aluminum blanks. Inventory of sheeting and other materials used in the process will be built up over time. A change affecting this account during the next several years is a systematic Federally required upgrading of the street signs to 6" lettering.

Other Supplies - Pre-Mix Asphalt: Asphalt patch material is used annually to repair potholes and deteriorated pavement along streets, roads and sidewalks, and to restore pavement following restoration activities.



Public Works

Line Items		Last Year	Dept. Request	Manager Request
Other Sup - Culvert/Basin	Total	43,127	41,855	30,000
Other Sup - Bridge/Fence	Total	2,000	2,000	2,000

Estimated Detail of Other Sup - Culvert/Basin

Other Sup - Culvert/Basin		Size	Quantity	Cost/Ft				Cost/Ft		Cost/Ft		Cost/Ft		Cost/Ft		Cost/Ft		Cost/Ft		Cost/Ft		Cost/Ft		Cost/Ft		Cost/Ft		Cost/Ft		Cost/Ft		Cost/Ft		Cost/Ft		Cost/Ft		Cost/Ft		Cost/Ft		Cost/Ft		Cost/Ft		Cost/Ft		Cost/Ft		Cost/Ft		Dept. equest	anager equest
Aluminized Culverts	20'	12"	10	\$	12.16	\$	243.20	\$ 2,432																																													
Culvert Clamps		12"	4	\$	12.16	\$	12.16	\$ 49																																													
Plastic PVC Culverts	20'	15"	50	\$	7.15	\$	143.11	\$ 7,156																																													
	20'	18"	20	\$	11.12	\$	222.44	\$ 4,449																																													
	20'	24"	10	\$	16.70	\$	334.00	\$ 3,340																																													
	20'	30"	5	\$	26.12	\$	522.44	\$ 2,612																																													
	20'	36"	3	\$	30.22	\$	604.44	\$ 1,813																																													
	20'	6"	20	\$	2.04	\$	40.88	\$ 818																																													
Pipes/Underdrain	20'	8"	20	\$	3.46	\$	69.33	\$ 1,387																																													
	20'	10"	0	\$	-	\$	-																																														
	20'	12"	50	\$	5.56	\$	111.20	\$ 556																																													
Catch Basin Supplies																																																					
Brick & Cement								\$ 1,218																																													
Frames								\$ 6,000																																													
Miscellaneous								\$ 1,986																																													
Pre-Cast Basins								\$ 8,040	v																																												
								\$ 41,855	\$ 30,000																																												

Estimated Detail of Other Sup - Bridge/Fence

Actual expenses may vary according to changing circumstances

Other Sup - Bridge/Fence	Dept. Request		0		
Misc. Lumber, Materials, Fence, etc.	\$	1,000	\$	1,000	
Used Terminal Guardrail Ends	\$	1,000	\$	1,000	
	\$	2,000	\$	2,000	

Line Item Narrative

Other Supplies - Culvert & Basins: This account funds the cost of supplies maintenance and repair of drainage facilities (i.e., culverts, underdrains, catch basins, inlet structures, etc.). The escalation in cost during the past several years is due to several major factors: increased maintenance required along rural roads that were previously maintained by the State, efforts to reduce flood damage, increased concentration on deteriorated structures in areas to receive new pavement, escalating cost of steel and metallic rust inhibiting coatings, fewer companies with casting capabilities. To increase system capacity, movement toward installing precast catch basins, replacement of grates and frames with bicycle friendly ones and a change in State law requiring municipalities to maintain driveway culverts.

Other Supplies - Bridge & Fence: This account is used to purchase materials for repairs to snow fences, bridges, guardrails, fence, steps, temporary mailbox supports, etc., which have deteriorated from age or have been damaged by snow removal activities.



Public Works

Line Items		Last Year	Dept. Request	Manager Request
Other Sup - Loam/Seed	Total	14,579	14,381	14,381
Other Sup - Calcium Chloride	Total	45,950	45,950	45,950

Estimated Detail of Other Sup - Loam/Seed

Other Sup - Loam/Seed	Quantity	Cost	Dept. Request		anager equest
Conservation Mix	30	\$ 79.00	\$	2,370	\$ 2,370
Construction Fabric	4	\$ 457.00	\$	1,828	\$ 1,828
Excelsion	75	\$ 25.00	\$	1,875	\$ 1,875
Fertilizer	25	\$ 8.65	\$	216	\$ 216
Hay Bales	1000	\$ 3.50	\$	3,500	\$ 3,500
Lime	20	\$ 1.25	\$	25	\$ 25
Loam	100	\$ 15.00	\$	1,500	\$ 1,500
Non Woven Construction Fabric (140N)	2	\$ 381.00	\$	762	\$ 762
Park Athletic Mix	10	\$ 109.00	\$	1,090	\$ 1,090
Siltation Control Fence	30	\$ 20.00	\$	600	\$ 600
Sludge Compost	100	\$ 3.00	\$	300	\$ 300
Staples (Box)	7	\$ 45.00	\$	315	\$ 315
			\$	14,381	\$ 14,381

Estimated Detail of Other Sup - Calcium Chloride

Actual expenses may vary according to changing circumstances

Other Sup - Calcium Chloride	Storms	Gallons / Storm	Gallons / Season		Cost		Cost		Cost		Cost		Cost		Cost		Cost		Cost		Dept. Request		anager equest
Liquid Calcium						\$	-	\$	-														
Winter Use (Pre-wet Rock Salt)	24	1,336	32,064	\$	1.24	\$	39,759	\$	39,759														
Summer Use (Dust Control-Gravel R	loads)		4,500	\$	1.24	\$	5,580	\$	5,580														
Flake Calcium(thawing drainage struc	tures)		48	\$	12.72	\$	611	\$	611														
						\$	45,950	\$	45,950														

Line Item Narrative

Other Supplies - Loam & Seed: The Department uses loam to stabilize and finish maintenance projects and to repair winter snowplow damages as required. Greater emphasis has been placed on erosion control methods for all roadside ditching and construction projects, especially in proximity to water resources, due to Environmental requirements.

Other Supplies - Calcium Chloride: Calcium chloride is used to keep roads clear of ice and snow and for dust control.. A calcium chloride and salt mixture works faster than salt alone and is more effective at lower temperatures (0-20 degrees F). The Department uses liquid calcium to wet the salt which has proven to be cost effective. Wetting salt with liquid calcium chloride increases melting capacity over a one hour period by an average of about 10% at 15 degrees F and about 25% at 5 degrees F. The use of liquid calcium can also provide responsive dust control along gravel roads (flake is now used). Expanded salt and calcium usage has enhanced overall productivity by reducing the need for winter sand clean-up, which runs about \$40 per cubic yard.



Public Works

Line Items					Last Year	Dept. Request	Manager Request
Other Sup - Road Salt				Total	233,255	264,720	264,720
Estimated Detail of		•		ding to obong		tanaas	
	Actual	expenses may	vary accord	ung to chang	ging circums		
Other Sup - Road Salt	Tons	FY09	FY10	FY11	FY12	Dept. Request	Manager Request
Price Per Ton (167/storm) Total Cost		\$ 73.43 \$ 263,040	\$ 63.03 \$ 292,619	\$ 63.03 \$ 252,120	\$ 66.18 \$ 264,720	 \$ - \$ 264,720 \$ 264,720 	\$ - \$ 264,720 \$ 264,720

Line Item Narrative

Other Supplies - Road Salt: Road salt is the most commonly used chemical for snow melting and de-icing pavements. Greater amounts of salt are used on collector and arterial roads, on hills and at intersections in an effort to remove snow and ice and to increase travel safety. As recommended by vendors, this request is 5% more than the unit price during the previous year.

Note: more salt is being used as we lessen the amount of sand use, especially in the NPDES areas where streets are swept and catch basins are cleaned. Estimate average annual usage is for 24 events @ 167 tons per storm = 4000 x 66.18= 264,720. In FY11 the total amount of mileage that is salted was reduced, bringing the yearly amount from 4200 to 4000 tons.



Fiscal Year 2012 Adopted 6.13.2011

Public Works

Line Items		Last Year	Dept. Request	Manager Request
Other Sup - Safety Equipment	Total	16,474	19,008	19,008

Estimated Detail of Other Sup - Safety Equipment

Actual expenses may vary according to changing circumstances

Other Sup - Safety Equipment		Quantity	U	Init Cost	Dept. equest	anager equest
Chaps (tree crew)		6	\$	69.00	\$ 414	\$ 414
CPR Barrier Shield		10	\$	25.00	\$ 250	\$ 250
Ear Plugs and Protectors	100 Count	10	\$	75.00	\$ 750	\$ 750
Fire Extinguishers	Small	10	\$	12.00	\$ 120	\$ 120
Fire Extinguishers	Large	10	\$	20.00	\$ 200	\$ 200
Fire Extinguishers Test (quarte	rly)	4	\$	200.00	\$ 800	\$ 800
First Aid Kit Supplies		20	\$	34.00	\$ 680	\$ 680
Fluorescent Vests - type II		100	\$	15.00	\$ 1,500	\$ 1,500
Fluorescent Vests XX-LG		20	\$	22.00	\$ 440	\$ 440
Forestry Helmets		6	\$	54.00	\$ 324	\$ 324
Four Element Gas Detector, C	onfined Space Entry	3	\$	200.00	\$ 600	\$ 600
Goggles & Face Shields		50	\$	5.00	\$ 250	\$ 250
Hard Hat Liners		25	\$	8.00	\$ 200	\$ 200
Hard Hats (with ratchet)		40	\$	13.00	\$ 520	\$ 520
Hearing Tests etc.			\$	1,700.00	\$ 1,700	\$ 1,700
Insect Repellent - per dozen		12	\$	73.00	\$ 876	\$ 876
Lanyard		2	\$	80.00	\$ 160	\$ 160
Lifting Straps		4	\$	30.00	\$ 120	\$ 120
Lock out tag out			\$	500.00	\$ 500	\$ 500
Miscellaneous Supplies and Saf	ety Equipment		\$	600.00	\$ 600	\$ 600
Safety Glasses	Clear	4	\$	26.00	\$ 104	\$ 104
Safety Glasses	Tinted	4	\$	30.00	\$ 120	\$ 120
Safety Lines		1	\$	150.00	\$ 150	\$ 150
Safety Masks		10	\$	13.00	\$ 130	\$ 130
Traffic Cones	28"	500	\$	15.00	\$ 7,500	\$ 7,500
l ine Item Narrative					\$ 19,008	\$ 19,008

Line Item Narrative

Other Supplies - Safety Equipment: This account funds safety equipment required by OSHA, our insurance carrier, and other regulatory agencies to meet general safety practices and policies. Items purchased as necessary by the department include charges for the recharging of fire extinguishers, hard hats, traffic cones, respirators, chaps, hearing protectors, safety vests, signs etc.



Public Works

Line Items		Last Year	Dept. Request	Manager Request
Other Sup - Small Tools	Total	16,650	11,600	11,600
Other Sup - Gravel	Total	58,297	85,800	85,800

Estimated Detail of Other Sup - Small Tools

Actual expenses may vary according to changing circumstances

Other Sup - Small Tools	Dept. equest	anager equest
Pole Saw	\$ 600	\$ 600
Power Broom (2)	\$ 1,000	\$ 1,000
Replacement Tools	\$ 10,000	\$ 10,000
	\$ 11,600	\$ 11,600

Estimated Detail of Other Sup - Gravel

Actual expenses may vary according to changing circumstances

Other Sup - Gravel	Quantity C/Y	Quantity Tons	Cost	Dept. Request		anager equest
1 1/2" road gravel	600		\$ 10.50	\$	6,300	\$ 6,300
3/4" crushed gravel	600		\$ 10.75	\$	6,450	\$ 6,450
4" road gravel	1,700		\$ 10.25	\$	17,425	\$ 17,425
Crushed Ledge Riprap		225	\$ 17.00	\$	3,825	\$ 3,825
Crushed Stone		100	\$ 18.00	\$	1,800	\$ 1,800
Recycled Asphalt Pavement	4,500		\$ -	\$	-	\$ -
Winter Sand	10,000		\$ 5.00	\$	50,000	\$ 50,000
				\$	85,800	\$ 85,800

Line Item Narrative

Other Supplies--Small Tools: This account funds the cost of small tools and equipment which are used by the various divisions within the Department.

Other Supplies--Gravel: This account includes winter sand, gravel, crushed ledge and stone rip-rap. Where possible the department uses recyclable asphalt pavement (RAP) is being funded through a material swap with a contractor. **NOTE:** Last year we were able to carry forward sand inventory due to a mild winter. That sand is now gone and needs to be restocked.



Public Works

Line Items		Last Year	Dept. Request	Manager Request
Other Sup - MV Repair	Total	110,000	113,300	113,300
Other Sup - Equip Repairs	Total	75,000	79,336	75,000

Estimated Detail of Other Sup - MV Repair

Other Sup - MV Repair		Li	ght Duty	He	avy Duty	Dept. lequest	lanager equest
Brake Systems		\$	4,635	\$	16,480	\$ 21,115	\$ 21,115
Charging Systems (Bateries, belts	, starters, alternators)	\$	2,575	\$	4,635	\$ 7,210	\$ 7,210
Cooling Systems		\$	1,545	\$	8,240	\$ 9,785	\$ 9,785
Electrical	Note: Equipment	\$	2,060	\$	4,120	\$ 6,180	\$ 6,180
Engines	includes 22 dump	\$	3,090	\$	10,300	\$ 13,390	\$ 13,390
Exhaust Systems	trucks.	\$	618	\$	4,017	\$ 4,635	\$ 4,635
Lights/Mirrors/Wipers		\$	309	\$	4,120	\$ 4,429	\$ 4,429
Preventative Maintenance		\$	5,562	\$	17,510	\$ 23,072	\$ 23,072
Suspension Systems		\$	2,060	\$	8,240	\$ 10,300	\$ 10,300
Transmissions		\$	3,090	\$	10,094	\$ 13,184	\$ 13,184
		\$	25,544	\$	87,756	\$ 113,300	\$ 113,300

Estimated Detail of Other Sup - Equip Repairs

Actual expenses may vary according to changing circumstances

Other Sup - Equip Repairs			Dept. equest	Manager Request
Brake Systems Charging Systems (Batteries, belts Cooling Systems	starters, alternators)	\$ \$	7,725 7,957 11,936	
Cooling Systems Electrical Engines Exhaust Systems Lights/Mirrors/Wipers Preventative Maintenance Suspension Systems	Note: Equipment includes 2 Forklifts, 3 1- 1/4 ton trucks, 2 Backhoes, 1 Vacuum Truck, 2 Stake Body Trucks, 7 Pick-up trucks, 3 Sweepers, 1 Pulp Loader, 1 Bulldozer, 4 Loaders, 2 Excavators, 1 Bucket Truck, 1 Tractor Truck, 4 Sidewalk Tractors, 3 Recycling Trucks, 2 Skid Steers, & 3 Road	* \$* \$* \$* \$	1,936 1,591 3,978 795 1,591 27,849 11,936	
Transmissions	Graders.	\$ \$	3,978 79,336	∀ \$ 75,000

Line Item Narrative

Other Supplies - Motor Vehicle Repair: This account funds the cost of materials and parts used in the repair of motor vehicles such as cars, pick-up trucks, dump trucks, forklift trucks and is performed by our fleet mechanics.

Other Supplies - Equipment Repair: This account funds the cost of in-house repairs to construction equipment including: graders, excavators, back hoes, bull dozers, multi use tractors and front end loaders.



Public Works

Line Items		Last Year	Dept. Request	Manager Request
MV Sup - Tires/Tube/Chain	Total	70,000	90,793	75,000
MV Sup - Gas & Oil	Total	316,190	366,320	366,320

Estimated Detail of MV Sup - Tires/Tube/Chain

Actual expenses may vary according to changing circumstances

 Dept.
 Manager

 MV Sup - Tires/Tube/Chain
 Request
 Request

 \$ 90,793
 \$ 75,000

 \$ 90,793
 \$ 75,000

Estimated Detail of MV Sup - Gas & Oil

Actual expenses may vary according to changing circumstances

MV Sup - Gas & Oil	Gallons		Gallons		Gallons		Gallons Cost / Unit		Dept. Cost / Unit Request		Gallons Cost / Unit		1		1		Manager Request \$ 235,600 \$ 760	
Diesel	76,000	\$	3.10	\$	235,600	\$	235,600											
Diesel Delivery Charge	76,000	\$	0.010	\$	760	\$	760											
Fuel Additives				\$	1,910	\$	1,910											
Grease, Oil and Lubricants				\$	26,250	\$	26,250											
Number #2 Heating Fuel (Diesel)	20,000	\$	2.96	\$	59,200	\$	59,200											
Propane For Patch Machine & Forklifts				\$	2,000	\$	2,000											
Unleaded Gasoline	14,000	\$	2.90	\$	40,600	\$	40,600											
				\$	366,320	\$	366,320											

Line Item Narrative

Motor Vehicle Supplies - Tires, Tubes, & Chain: The Department has more than 324 tires mounted on vehicles at any one time. Although most of these are truck tires which can be replaced at a cost of \$145 to \$295 each, some of the common heavy equipment tires run \$350 to \$500, road grader tires at \$950 with the largest loader tires costing \$1,350 each. The onset of winter conditions escalates usage and is followed by motor vehicle inspections, which necessitates tire replacement. This amount also includes an On Spot trial to determine real cost savings and safety features of the system.

Motor Vehicle Supplies - Gas & Oil: This account funds the purchase of motor vehicle gas and oil, and expenditures for heating fuel. The Department relies heavily on mechanized equipment which is energy intensive (i.e., grease, oil, diesel, gas). The consumption of diesel fuel is quite variable and increases with the amount of snow which must be plowed.



Public Works

Line Items		Last Year	Dept. Request	Manager Request
MV Sup - Plow/Grader Blades	Total	33,147	33,147	33,147
MV Sup - Other	Total	46,000	47,381	47,381

Estimated Detail of MV Sup - Plow/Grader Blades

Actual expenses may vary according to changing circumstances

MV Sup - Plow/Grader Blades	Quantity	Cost		Cost		Dept. equest	anager equest
2 Graders	6	\$	607	\$ 3,642	\$ 3,642		
8 Bucket Loaders	8	\$	210	\$ 1,680	\$ 1,680		
Plow Bolts				\$ 2,100	\$ 2,100		
Replacement of blades on 21 trucks	21	\$	1,225	\$ 25,725	\$ 25,725		
				\$ 33,147	\$ 33,147		

Estimated Detail of MV Sup - Other

Actual expenses may vary according to changing circumstances

MV Sup - Other	Dept. Request		Manage t Request	
Batteries	\$	8,034	\$	8,034
Filters	\$	8,240	\$	8,240
Belts & Hoses	\$	7,622	\$	7,622
Tune up Supplies	\$	2,575	\$	2,575
Lights, Bulbs, Electrical	\$	8,550	\$	8,550
Wipers, Mats, Misc.	\$	7,210	\$	7,210
Fluids, Lubricants, Etc.	\$	5,150	\$	5,150
	\$	47,381	\$	47,381

Line Item Narrative

Motor Vehicle Supplies - Plow & Grader Blades: This account funds the purchase of plow and grader blades, plus plow shoes, wing tips, nuts, bolts, plow points, etc. Blades provide a durable cutting edge that serves to protect the more valuable plow and buckets; and by using carbide blades, the blades do not wear out as fast as steel blades by a factor of 4.

Motor Vehicle Supplies - Other: This account includes all other supplies such as batteries, plugs, filters, lights, automotive wire, belts and hoses. These supplies are used to maintain our fleet of over 100 motor vehicles and pieces of equipment. Performing preventative maintenance helps to stabilize repair costs.



Public Works

Line Items		Last Year	Dept. Request	Manager Request
Utilities - Water/Sewer	Total	3,832	4,502	4,000
Comm - Telephone	Total	4,140	4,740	4,740

Estimated Detail of Utilities - Water/Sewer

Actual expenses may vary according to changing circumstances

Utilities - Water/Sewer	Per Period		Periods	Total Increase		Dept. equest		ager uest
Hydrant Meter	\$	214	1	\$ 214	0.0%	\$ 244		1
Sewer	\$	151	12	\$ 1,812	0.0%	\$ 1,812		
Sprinkler	\$	117	12	\$ 1,404	0.0%	\$ 1,599		
Water	\$	62	12	\$ 744	0.0%	\$ 847	•	\mathbf{V}
						\$ 4,502	\$	4,000

Estimated Detail of Comm - Telephone

Actual expenses may vary according to changing circumstances

Comm - Telephone	Quantity	Co	st/Mth	Dept. Request		anager equest
Wi-Fi laptop cards	1	\$	50	\$	600	\$ 600
Cell phones and usage	7	\$	320	\$	3,840	\$ 3,840
Long distance service		\$	25	\$	300	\$ 300
				\$	4,740	\$ 4,740

Line Item Narrative

Utilities - Water & Sewer: This account funds water and sewer expenses at the Highway Garage. This includes domestic water and sewer service, a sprinkler charge and a hydrant fee.

Communication - Telephone: This account funds the telephone lines, fax lines, cellular phones, and air cards for internet access for Gba Mobile. The air cards will allow for PW Supervisors to remain on site with their crews and keep up with data entry of their work orders.



Public Works

Line Items		Last Year	1	
Utilities - Electricity	Total	45,000	38,556	38,556
Repairs - Buildings	Total	19,000	21,000	21,000

Estimated Detail of Utilities - Electricity

Actual expenses may vary according to changing circumstances

Utilities - Electricity	Avg Cost Month	Avg Cost / Dept. Month Request			lanager equest
	\$ 3,21	\$	38,556	\$	38,556
		\$	38,556	\$	38,556
Estimated Detail of Repairs - Buildings					

Actual expenses may vary according to changing circumstances

Repairs - Buildings	Dej Requ		anager equest
Boilers, Piping, Overhead Heaters	\$	6,000	\$ 6,000
Compressor	\$	1,000	\$ 1,000
Construction Materials (Wood, Steel, Masonry blocks)	\$	2,500	\$ 2,500
Electrical Supplies	\$	1,500	\$ 1,500
Generator	\$	500	\$ 500
HVAC Unit, Exhaust Fans	\$	500	\$ 500
Overhead Cranes	\$	1,000	\$ 1,000
Overhead Doors	\$	6,000	\$ 6,000
Pressure Washer	\$	500	\$ 500
Roof	\$	1,000	\$ 1,000
Windows, Doors	\$	500	\$ 500
	\$	21,000	\$ 21,000

Line Item Narrative

Utilities - Electrical: This account funds electrical costs at the Public Works Garage.

Repairs - Building: This account funds preventative maintenance as well as unexpected problems.



Public Works

Line Items		Last Year	Dept. Request	Manager Request
Repairs - Vehicles	Total	29,000	31,900	31,900
Repairs - Equipment	Total	27,000	29,510	29,510

Estimated Detail of Repairs - Vehicles

Actual expenses may vary according to changing circumstance

Repairs - Vehicles		Dept. equest	anager equest
Alignments		\$ 550	\$ 550
Alternators	Note: As an example, a V-8	\$ 2,200	\$ 2,200
Glass Replacement	motor costs \$7,000, or \$9,000 if	\$ 2,200	\$ 2,200
Hydraulic Systems (Cylinders/Pumps/Motors)	it has a turbo. Transmissions	\$ 8,250	\$ 8,250
Radiators	cost \$4,500. The recycling truck	\$ 2,750	\$ 2,750
Re-build Motors	motor cost \$18,240.	\$ 8,250	\$ 8,250
Re-build Transmissions		\$ 5,500	\$ 5,500
Starters		\$ 2,200	\$ 2,200
		\$ 31,900	\$ 31,900

Estimated Detail of Repairs - Equipment

Repairs - Equipment	Br	Est. eakdown	Dept. equest	anager equest
Chain Saws			\$ 400	\$ 400
Pumps			\$ 1,500	\$ 1,500
Heavy Duty Construction Equipment				
Engines	\$	5,500		
Transmissions	\$	5,500		
Brakes	\$	2,200		
Diagnostics	\$	2,750		
Pumps	\$	3,080		
	\$	19,030	\$ 19,030	\$ 19,030
Specialty Repairs			\$ 5,500	\$ 5,500
Survey Equipment			\$ 330	\$ 330
Machine Shop Work			\$ 2,750	\$ 2,750
			\$ 29,510	\$ 29,510

Line Item Narrative

Repairs - Vehicle: This account funds those repairs that are contracted out. These services have to be contracted out due to the sophistication of vehicles and the tools/equipment needed to diagnose and repair. Typically your larger repair parts run higher than most others due to the steel content in the make up of the part.

Repairs - Equipment: This account funds those repairs that are contracted out. The work includes repairs to the following: chainsaws, pumps, heavy duty construction equipment - repairs requiring specialty tools, survey equipment, machine shop work, plan copier, etc This account is historically high because of the private machine shop work which is required for some of the older pieces of equipment with limited parts availability.



Public Works

Line Items		Last Year	Dept. Request	Manager Request
Repairs - Radio Equipment	Total	1,000	1,000	1,000
Training & Tuition	Total	5,945	7,445	7,445

Estimated Detail of Repairs - Radio Equipment

Actual expenses may vary according to changing circumstances

Repairs - Radio Equipment	-		anager equest
See Below.	\$ 1,000	\$	1,000
	\$ 1,000	\$	1,000

Estimated Detail of Training & Tuition

Actual expenses may vary according to changing circumstances

Training & Tuition	Personnel	Cost	Dept. equest	anager equest
Administrative Staff Training	2	\$ 500	\$ 1,000	\$ 1,000
APWA Supervisor Training/Program	2	\$ 250	\$ 500	\$ 500
Arborist Training	2	\$ 750	\$ 1,500	\$ 1,500
BOL 30 Hour Const. Safety Course	2	\$ -	\$ _	\$ _
CDL Defensive Driving - Me. Motor Transport	10	\$ 25	\$ 250	\$ 250
Chainsaw Training	12	\$ 15	\$ 180	\$ 180
Continuing Education Classes	2	\$ 125	\$ 250	\$ 250
Cutting Torch Safety	12	\$ 20	\$ 240	\$ 240
Heavy Duty Brake School (Air)	1	\$ 405	\$ 405	\$ 405
MDOT - Grader Training	2	\$ 125	\$ 250	\$ 250
MDOT - Local Road Program	60	\$ 25	\$ 1,500	\$ 1,500
MMA Meetings/ Seminars	2	\$ 85	\$ 170	\$ 170
Municipal Leadership	2	\$ 500	\$ 1,000	\$ 1,000
Vendor Sponsored Equipment Mechanics	2	\$ 100	\$ 200	\$ 200
Welder Training	0	\$ 500	\$ -	\$ -
			\$ 7,445	\$ 7,445
Lino Itom Narrativo				

Line Item Narrative

Repairs - Radio Equipment: This account funds the repairs and modifications to the radio system used by the Public Works Department to dispatch and communicate with the fleet. The department uses 64 mobile and 5 portables to coordinate maintenance activities and to report emergency situations.

Training & Tuition: This account funds registration fees for seminars and classes including: road maintenance, welding, hydraulics, first aid, bloodborne pathogens, paving, supervisory practices, construction safety, performance evaluation, masonry, environmental regulations, Geographic Information System (GIS), and snow and ice removal. This account reflects our department goal to provide training to employees in order to receive peak output from them, and insure that they will accomplish work that is assigned to them.



Public Works

Line Items		Last Year	Dept. Request	Manager Request
Comm - Postage	Total	400	400	400
Advertising	Total	1,000	1,000	1,000

Estimated Detail of Comm - Postage

Actual expenses may vary according to changing circumstances

Comm - Postage	Dept. Request	Manager Request
See Below.	\$ 400	\$ 400
	\$ 400	\$ 400

Estimated Detail of Advertising

Actual expenses may vary according to changing circumstances

Advertising	Dept. Request	Manager Request
See Below.	\$ 1,000	\$ 1,000
	\$ 1,000	\$ 1,000

Line Item Narrative

Communication - Postage: This account is for postage and stamps.

Advertising: The Department uses a combination of the City's website, print ads and flyers and submits a joint ad with Lewiston whenever possible.



Public Works

Line Items		Last Year	Dept. Request	Manager Request
Travel-Mileage	Total	350	350	350
Travel-Seminar Costs	Total	175	175	175

Estimated Detail of Travel-Mileage

Actual expenses may vary according to changing circumstances

Travel-Mileage	ept. quest	nager quest
Employee Mileage Reimbursement	\$ 350	\$ 350
	\$ 350	\$ 350

Estimated Detail of Travel-Seminar Costs

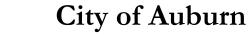
Actual expenses may vary according to changing circumstances

Travel-Seminar Costs	-	Manager Request	
	\$ 175	\$	175
	\$ 175	\$	175

Line Item Narrative

Travel & Mileage: This account funds the costs associated with attending quarterly Public Works conferences and meetings, and reimbursement of tolls etc., and reimbursing employees for the use of personal vehicles while on City business.

Travel & Seminar Costs: This account funds conference meeting and seminar costs. Most notably the attendance of the APWA-MMA semi annual conferences.



Manager Request

4,045

Public Works

MAINE		
	Last	Dept.
Line Items	Year	Request

4,045

1,301

Estimated Detail of Dues & Subscriptions

Actual expenses may vary according to changing circumstances

Total

Dues & Subscriptions	Dept. Request		Manager Request	
Licenses:				
55 CDL's renewed each 6th year plus new drivers	\$	306	\$	306
Annual Arborist License (Mike, Ben, Rick, Bill)	\$	165	\$	165
Memberships:				
APWA (Gary W. Terry (Bob, no charge)	\$	464	\$	464
ASCE	\$	215	\$	215
Maine Arborist (Mike, Rick)	\$	90	\$	90
Maine Resource Recovery Association	\$	40	\$	40
Training, Reports, Periodicals:				
Misc. Training Manuals	\$	75	\$	75
Subscriptions:				
Diagnostic Software (Mitchel 1)	\$	2,500	\$	2,500
Tech Manuals - Specifications (Intermittent Purchases):				
Sign Manual	\$	90	\$	90
Uniform Traffic Control	\$	100	\$	100
	\$	4,045	\$	4,045

Line Item Narrative

Dues & Subscriptions

Dues & Subscriptions: This account pays for subscriptions, annual professional fees, and dues for professional associations. Memberships include: Arborist licenses, APWA, ASCE and various technical periodicals and newsletters. This account also funds the costs of the Commercial Drivers License (CDL) reimbursement. Mitchel 1 is an online diagnostic software that provides the most up to date information in the industry.



Public Works

Line Items		Last Year	Dept. Request	Manager Request
Leachate Hauling	Total	35,210	35,210	35,210

Estimated Detail of Leachate Hauling

Actual expenses may vary according to changing circumstances

Leachate Hauling	Quantity	Cost	Dept. Request		anager equest
Hauling Fee	2,100,000	\$0.013167	\$ 27,651	\$	27,651
Weighing Fee	400	\$5.00	\$ 2,000	\$	2,000
Disposal per 100 CF	2,808	\$1.98	\$ 5,559	\$	5,559
			\$ 35,210	\$	35,210

Line Item Narrative

Leachate Hauling: This account funds a state mandated cost to haul leachate from the ash landfill located near Exit 75 to a disposal location on Goldwaith Road. Other expenses result from the fee for weighing loads on the MMWAC scale, and from fees for disposal into the Auburn Sewerage District manhole.





Water & Sewer

Line Items		Last Year	Dept. Request	Manager Request
Catch Basin Maintenance Fee	Total	12,500	12,500	12,500
Public Fire Protection Fee	Total	513,752	546,335	546,335

Estimated Detail of Catch Basin Maintenance Fee

Actual expenses may vary according to changing circumstances

Catch Basin Maintenance Fee	Dept. equest	anager equest
Paid to Auburn Water & Sewer District	\$ 12,500	\$ 12,500
	\$ 12,500	\$ 12,500

Estimated Detail of Public Fire Protection Fee

Actual expenses may vary according to changing circumstances

Public Fire Protection Fee	Dept. Request	lanager lequest
Paid to Auburn Water & Sewer District	\$ 546,335	\$ 546,335
	\$ 546,335	\$ 546,335

Line Item Narrative

Catch Basin Mainenance Fee: The City's catch basins drain into the sanitary sewer. As we continue our stormwater separation projects, this fee should decrease. There are about 400 catch basins that are still connected.



Workers Compensation

Line Items		Last Year	Dept. Request	Manager Request
WC Operating Transfer	Total	200,000	451,890	451,890

Estimated Detail of WC Operating Transfer

Actual expenses may vary according to changing circumstances

WC Operating Transfer			Budgeted FY11	Dept. Request		lanager equest	
<u>Expenses</u>							
Salaries	\$	29,732	\$	30,000	\$	31,250	\$ 31,250
Operating Supplies	\$	316	\$	200	\$	300	\$ 300
Training and Tuition	\$	539	\$	200	\$	200	\$ 200
Mileage	\$	-	\$	200	\$	100	\$ 100
Purchased Services:							
Annual Actuarial	\$	6,750	\$	6,500	\$	6,950	\$ 6,950
Third Party Admin - HRH	\$	40,074	\$	23,000	\$	26,750	\$ 26,750
Loss Control Services - HRH	\$	10,785	\$	4,000	\$	8,640	\$ 8,640
Dues and Subscriptions:							
State Admin Assessment for Self Insurance	\$	21,403	\$	-	\$	20,000	\$ 20,000
Fee to operate State W/C Board	\$	8,429	\$	14,500	\$	4,000	\$ 4,000
Renewal application fee	\$	400	\$	400	\$	400	\$ 400
State Supplemental Benefits Fund	\$	6,420	\$	4,700	\$	4,000	\$ 4,000
Medical Claims	\$	262,307	\$	205,000	\$	350,000	\$ 300,000
Insurance	\$	45,605	\$	48,000	\$	48,000	\$ 48,000
Capital Costs	\$	125	\$	1,300	\$	1,300	\$ 1,300
Total	\$	432,884	\$	338,000	\$	501,890	\$ 451,890
Revenues							
Municipal General Fund (City's Share)	\$	200,000	\$	200,000	\$	219,256	\$ 219,256
School General Fund (School's Share)	\$	38,500	\$	138,000	\$	232,634	\$ 232,634
Total	\$	238,500	\$	338,000	\$	451,890	\$ 451,890

Line Item Narrative

Workers Compensation: The City is self-insured and therefore the management of this program must follow and be in accordance with Maine State Title 39-A. According to 39-A MRSA 154 (4), every self-insured employer must pay an assessment on aggregate benefits paid, which is called the State Admin Assessment for Self Insurance. Due to years of underfunding, the City of Auburn has a Workers Compensation deficit of \$887,289.53, that has drawn on the City's Undesignated Fund Balance to create the necessary and statutory self-insured reserve balance.



City of Auburn Ingersoll

Projected Revenues and Expenses for FY12

Actual expenses may vary according to changing circumstances

Ingersoll Arena

	FY11	FY12	Change	Dept. Request	Manager Request
Total Revenues	\$ 512,200	\$ 568,550	\$ 56,350	\$ 568,550	\$ 568,550
Total Expenses	\$ 471,785	\$ 500,685	\$ 28,900	\$ 500,685	\$ 500,685
Profit (Loss)	\$ 40,415	\$ 67,865	\$ 27,450	\$ 67,865	\$ 67,865

Debt Service	Maturity	lssued Amount	Balance Principal		Interest	Dept Reque		Manager Request
Sold 10/30/08	09/01/18	\$ 700,000	\$ 700,000	\$ 70,000	\$ 19,163	\$ 89,	163 \$	\$ 89,163
Sold 10/29/09		\$ 45,000	\$ 45,000	\$ 4,500	\$ 1,097	\$ 5,	597 \$	\$ 5,597
		\$ 745,000	\$ 745,000	\$ 74,500	\$ 20,260	\$ 94,7	/60 క	\$ 94,760

Ingersoll Arena Revenue Summary	FY11		FY11 FY12		Change		Dept. Request		Manager Request	
Revenues										
Concession	\$	13,200	\$ 9,600	\$	(3,600)	\$	9,600	\$	9,600	
Sign Advertisements	\$	40,000	\$ 36,950	\$	(3,050)	\$	36,950	\$	36,950	
Ice Rental Income	\$	360,000	\$ 360,000	\$	-	\$	360,000	\$	360,000	
Public Skate	\$	18,000	\$ 15,000	\$	(3,000)	\$	15,000	\$	15,000	
Skating Instruction	\$	22,000	\$ 12,000	\$	(10,000)	\$	12,000	\$	12,000	
Shinny Hockey	\$	12,000	\$ 15,000	\$	3,000	\$	15,000	\$	15,000	
Pro Shop	\$	4,000	\$ 10,000	\$	6,000	\$	10,000	\$	10,000	
Programs	\$	43,000	\$ 110,000	\$	67,000	\$	110,000	\$	110,000	
	\$	512,200	\$ 568,550	\$	56,350	\$	568,550	\$	568,550	

Line Item Narrative

Projected Revenues and Expenses: In Fiscal Year 2009, the City Council approved of a bond to fund arena improvements that would allow the facility to be open all year. The improvements included; new compressors, concrete floor, boards, and glass. The arena now has a full time staff; a coordinator and maintenance staff. The Ingersoll Arena is an Enterprise Account so therefore is self-supporting and funded by its own revenue generation.



City of Auburn Ingersoll

Line Items			Last Year		Dept. Request	Manager Request				
Ingersoll Arena	Total		Total		471,785		500,685	500,685		
Ingersoll Arena Expense Summary	FY11		FY12		Change		Dept. Request		Manager Request	
Expenses_										1
Regular Salaries	\$	93,042	\$	127,500	\$	34,458	\$	127,500	\$	127,500
Fringe Benefits	\$	46,205	\$	57,300	\$	11,095	\$	57,300	\$	57,300
Part-time Salaries	\$	8,000	\$	5,000	\$	(3,000)	\$	5,000	\$	5,000
Uniform Allowance	\$	1,000	\$	1,000	\$	-	\$	1,000	\$	1,000
Temporary Assistance	\$	27,000	\$	5,500	\$	(21,500)	\$	5,500	\$	5,500
Overtime Salaries	\$	2,500	\$	2,500	\$	-	\$	2,500	\$	2,500
Pro-shop Supplies	\$	-	\$	2,000	\$	2,000	\$	2,000	\$	2,000
Programs	\$	-	\$	16,400	\$	16,400	\$	16,400	\$	16,400
Purchased Services-General	\$	7,000	\$	5,000	\$	(2,000)	\$	5,000	\$	5,000
Office Supplies	\$	200	\$	400	\$	200	\$	400	\$	400
Other Supplies - Operating	\$	7,000	\$	5,000	\$	(2,000)	\$	5,000	\$	5,000
Other Supplies - Safety	\$	300	\$	300	\$	-	\$	300	\$	300
Utilities - Water & Sewer	\$	4,000	\$	4,700	\$	700	\$	4,700	\$	4,700
Communications - Telephone	\$	100	\$	2,000	\$	1,900	\$	2,000	\$	2,000
Utilities - Electricity	\$	100,000	\$	100,000	\$	-	\$	100,000	\$	100,000
Propane & Bottled Gas	\$	35,000	\$	30,000	\$	(5,000)	\$	30,000	\$	30,000
Repairs - Buildings	\$	6,000	\$	9,000	\$	3,000	\$	9,000	\$	9,000
Repairs - Equipment	\$	6,000	\$	6,000	\$	-	\$	6,000	\$	6,000
Repairs - Maintenance Contracts	\$	12,000	\$	1,000	\$	(11,000)	\$	1,000	\$	1,000
Training & Tuition	\$	1,000	\$	1,000	\$	-	\$	1,000	\$	1,000
Insurance Premiums	\$	1,200	\$	1,200	\$	-	\$	1,200	\$	1,200
Advertising	\$	5,000	\$	5,000	\$	-	\$	5,000	\$	5,000
Travel - Mileage Reimbursement	\$	400	\$	1,000	\$	600	\$	1,000	\$	1,000
Depreciation Expense	\$	-	\$	-	\$	-	\$	-	\$	_
Subscriptions & Dues	\$	125	\$	125	\$	-	\$	125	\$	125
Debt Service Principle and Interest	\$	93,713	\$	94,760	\$	1,047	\$	94,760	\$	94,760
Capital - General	\$	10,000	\$	12,000	\$	2,000	\$	12,000	\$	12,000
Capital - Small Tools	\$	5,000	\$	5,000	\$	-	\$	5,000	\$	5,000
	\$	471,785	\$	500,685	\$	28,900	\$	500,685	\$	500,685



City of Auburn Parking Garage

Projected Revenues and Expenses for FY12

Actual expenses may vary according to changing circumstances

Parking Garage

	FY10	F	Y11 as of 3/8/11	FY12	Dept. lequest	Manager Request	
Total Revenues	\$ 129,013	\$	127,470	\$ 109,696	\$ 109,696	\$	109,696
Total Expenses	\$ 209,163	\$	235,776	\$ 193,293	\$ 193,293	\$	193,293
Profit (Loss)	\$ (80,150)	\$	(108,306)	\$ (28,156)	\$ (83,597)	\$	(83,597)
Revenues							
Permits	\$ 128,326	\$	94,240	\$ 109,000	\$ 109,000	\$	109,000
Grant	\$ -	\$	32,825	\$ -	\$ -	\$	-
Interest	\$ 687	\$	405	\$ 696	\$ 696	\$	696
	\$ 129,013	\$	127,470	\$ 109,696	\$ 109,696	\$	109,696
Expenses							
Advertising - Parking Lots	\$ -	\$	23	\$ 23	\$ 23	\$	23
Professional Service - Lots	\$ 37,800	\$	41,175	\$ 60,000	\$ 60,000	\$	60,000
Professional Service - Garage	\$ 20,021	\$	25,286	\$ 30,000	\$ 30,000	\$	30,000
Repairs Facilities - Garage	\$ 5,002	\$	132	\$ -	\$ -	\$	-
Other Supplies - Garage	\$ 1,079	\$	263	\$ 300	\$ 300	\$	300
Other Supplies - Great Falls	\$ -	\$	204	\$ 300	\$ 300	\$	300
Telephone - Parking Lots	\$ 721	\$	483	\$ 800	\$ 800	\$	800
Water/Sewer - Garage	\$ 1,499	\$	1,117	\$ 1,370	\$ 1,370	\$	1,370
Electricity - Garage	\$ 51,672	\$	26,409	\$ 30,000	\$ 30,000	\$	30,000
Postage	\$ 496	\$	398	\$ 500	\$ 500	\$	500
Capital Outlay	\$ 74,178	\$	70,286	\$ -	\$ -	\$	-
Capital - Software	\$ 16,695	\$	-	\$ -	\$ -	\$	-
Capital - Infrastructure	\$ -	\$	70,000	\$ 70,000	\$ 70,000	\$	70,000
	\$ 209,163	\$	235,776	\$ 193,293	\$ 193,293	\$	193,293

Line Item Narrative

Projected Revenues and Expenses: The Mechanics Row Garage is a five level parking structure completed in 2002 that provides 446 parking spaces for visistors, employees of Auburn City Hall and surrounding businesses. The garage was constructed using precast concrete frames and floors. The structure also includes two stair towers and a hydraulic elevator. FY12 reflects an estimated 5% increase in electrical cost and 3% increase in maintenance costs.



City of Auburn Great Falls TV

Projected Revenues and Expenses for FY12

Actual expenses may vary according to changing circumstances

Great Falls TV

Revenues	R	evenues
Franchise Fees - Auburn	\$	56,000
other revenues	\$	81,000
Revenue Total	\$	137,000
Expenses	E	xpenses
Salaries	\$	73,938
F.I.C.A. / Medicare	\$	650
Fringe Benefits	\$	36,123
Communications	\$	600
Rent	\$	4,299
Food Service	\$	600
Equipment Repairs	\$	6,000
Vehicle Repairs	\$	150
Dues & Subscriptions	\$	600
Office Supplies	\$	500
Ops Supplies-studio	\$	1,500
Ops Supplies-field	\$	200
Vehicle-gas/oil	\$	500
Small Tools & Equip	\$	15,000
Expense Total	\$	140,660
Profit (Loss)	\$	(3,660)

Line Item Narrative

Projected Revenues and Expenses: Time Warner Cable chargers a Franchise Fee to its subscribers. 3% of a Time Warner subscriber's bill goes to the City for the use of right of ways for distrubution of services. The City anticipates receiving \$140,000 in FY12 from Time Warner Cable, and of that 40% is given to Great Falls TV for operating the governmental channel and programming.



City of Auburn Recreation Programs

Projected Revenues and Expenses for FY12

Actual expenses may vary according to changing circumstances

Recreation Programs

	Revenues		E	Expenses		Variance	
Youth Programs				—			
Boys Travel Basketball	\$	360	\$	687	\$	(327)	
February Vacation Camp	\$	1,125	\$	607	\$	518	
Fishing Derby	\$	2,200	\$	1,770	\$	430	
Football (4th-6th grade)	\$	3,930	\$	3,136	\$	794	
Football Camp	\$	1,230	\$	170	\$	1,060	
Football (Flag)	\$	2,410	\$	888	\$	1,522	
Football (Middle school)	\$	7,620	\$	8,578	\$	(958)	
Football (Peewee)	\$	1,575	\$	501	\$	1,074	
Golf Lessons	\$	860	\$	317	\$	543	
Indoor Soccer	\$	2,500	\$	1,320	\$	1,180	
Kickball	\$	1,810	\$	706	\$	1,104	
Lacrosse (1st-2nd grade)	\$	655	\$	378	\$	277	
Lacrosse (3rd-4th grade)	\$	2,200	\$	1,456	\$	744	
Lacrosse (5th-6th grade)	\$	2,275	\$	1,508	\$	767	
Lacrosse (Middle school)	\$	1,875	\$	1,569	\$	306	
Soccer Camp	\$	2,875	\$	2,433	\$	442	
Soccer (Peewee)	\$	2,860	\$	1,377	\$	1,483	
Recess Warriors	\$	1,520	\$	520	\$	1,000	
Running Club	\$	1,250	\$	831	\$	419	
Summer Camp	\$	117,750	\$	102,212	\$	15,538	
T-Ball	\$	3,600	\$	1,982	\$	1,618	
Tennis Lessons	\$	800	\$	506	\$	294	
Track and Field	\$	6,280	\$	6,050	\$	230	
Youth Basketball	\$	12,630	\$	11,773	\$	857	
Youth Programs Subtotal	\$	182,190	\$	151,275	\$	30,915	
Adult Programs	D	D		Expenses		Variance	
0	\$	evenues 960	£:	-	• • • •	960	
Open Gym Dodgeball	₽ \$	1,500	₽ \$	- 350	.թ \$	1,150	
Mens Basketball A League	ې \$	6 , 200	Ք \$	4,575	Գ	1,625	
0							
Mens Basketball B League Seniors Dinners	\$ ¢	5,800 2,386	\$ ¢	4,567 2,386	\$ ∉	1,233	
Softball	\$ \$	2,380	\$ \$	18,185	\$ \$	10,935	
Volleyball	Գ	1,800	Տ	1,677	Գ \$	10,933	
		4,350					
Womens Basketball	\$ \$		\$ \$	2,627	\$ \$	1,723	
Adult Programs Subtotal	¢	52,116	¢	34,367	¢	17,749	



City of Auburn Recreation Programs

	Revenues		Expenses		Variance	
Special Events						
5K Poker Run	\$	1,600	\$	532	\$	1,068
Fright Fest	\$	250	\$	350	\$	(100)
Hot Shot Competition	\$	-	\$	150	\$	(150)
Spring Celebration	\$	500	\$	450	\$	50
Summer Concerts	\$	600	\$	960	\$	(360)
Summer Movies	\$	1,000	\$	1,340	\$	(340)
Valentines Day	\$	1,500	\$	630	\$	870
Winter Festival	\$	3,950	\$	2,825	\$	1,125
Special Event Subtotal	\$	9,400	\$	7,237	\$	2,163
Grand Totals	\$	243,706	\$	192,879	\$	50,827

Line Item Narrative

Projected Revenues and Expenses: Revenues are calculated by registration fees, concession sales, and sponsorships or donations. Expenses include equipment, day camp employees, coaching stipends, part time employees, shirts/jerseys, concession inventory, league fees, referees/umpires, awards, prizes, school rental fees, and portable toilets.